

Information and Technology for Better Decision Making

December 2007 Status of Forces Survey of Active Duty Members

Topics: Tempo and Military OneSource





BRIEFING OVERVIEW

Slide

\checkmark	Introduction	
•	Тетро	
	 Deployments since September 11, 2001 	
	 Impact of deployments 	
	 Details on OPS/PERSTEMPO 	
•	Military OneSource	200



INTRODUCTION

- Web-based, active duty survey fielded November 19, 2007 January 10, 2008
- 63K Service members surveyed, weighted response rate of 33%
- Briefing includes results from survey topics related to tempo and Military OneSource
- For each survey item, briefing includes the following:
 - Graphic displays of overall results
 - Tables showing results by reporting categories, e.g., Service and paygrade
 - Graphic displays of trends (when available)
 - Summary of key findings



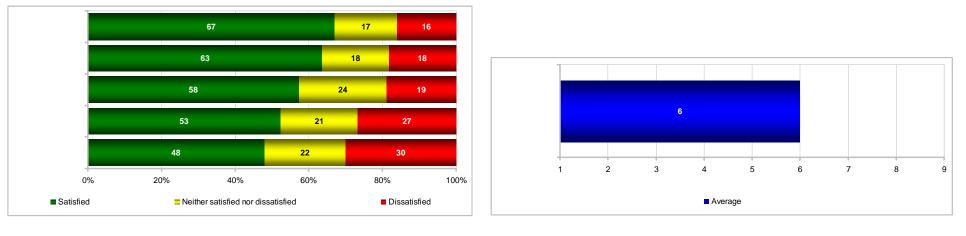
 Trend data by Service and paygrade groups for items included in the following surveys:

Survey	Administration Dates	Sample Size	Response Rate	Margin of Error ¹
December 2007	19 Nov 07 – 10 Jan 08	63,076	33%	$\pm 1.2\%$
August 2007	6 Aug – 23 Sept 07	37,652	32%	$\pm 1.6\%$
April 2007	26 Mar – 3 May 07	65,965	32%	$\pm 1.1\%$
December 2006	20 Nov 06 – 5 Jan 07	37,061	32%	$\pm 1.4\%$
August 2006	24 July – 31 Aug 06	39,389	28%	$\pm 1.5\%$
April 2006	27 Feb – 6 Apr 06	39,313	33%	<u>+</u> 1.3%
December 2005	28 Nov 05 – 5 Jan 06	36,567	36%	$\pm 1.3\%$
August 2005	22 Aug – 27 Sep 05	35,461	35%	$\pm 1.4\%$
March 2005	25 Feb – 11 Apr 05	30,939	37%	$\pm 1.4\%$
December 2004	22 Nov 04 – 6 Jan 05	35,044	39%	$\pm 2.6\%$
August 2004	26 Jul – 2 Sep 04	38,112	40%	$\pm 1.4\%$
April 2004	5 Apr – 13 May 04	33,414	39%	$\pm 1.3\%$
November 2003	3 Nov – 11 Dec 03	33,607	38%	$\pm 1.4\%$
July 2003	21 Jul – 28 Aug 03	32,844	35%	$\pm 1.5\%$
March 2003	10 Mar – 17 Apr 03	34,929	35%	$\pm 1.4\%$
July 2002	8 Jul – 13 Aug 02	37,918	32%	$\pm 1.5\%$
1999 Survey of Active				
Duty Personnel ²	17 Sep 99 – 4 Jan 00	66,040	51%	$\pm 0.8\%$

¹This is the full sample margin of error for estimates of 50% and represents the overall margin of error for the study. ²In order to maximize comparability between SOFS and the 1999 survey, Coast Guard members and Reserve component members in full-time active duty programs were excluded from the 1999 data before analyses were conducted.



• Graphic displays of overall results



Margins of error range from ±1% to ±2%

Margins of error do not exceed ±2%

Percentages and means are reported with margins of error based on 95% confidence intervals. The range of margin of error is presented for the question or group of questions/subitems.



- Tables showing results by reporting categories (e.g., Service, paygrade)
 - Statistical tests used to compare each subgroup to its respective "all other" group (i.e., to all others not in the subgroup)
 - Results of statistical tests shown by color coding significant differences among reporting categories
 - Results are not presented if the question does not apply to the reporting category or if the estimate is unstable
 - "NR" indicates the estimate is Not Reportable because it was based on fewer than 30 respondents or the relative standard error was high
 - "NA" indicates the response option was Not Applicable because the question did not apply to respondents in the reporting category based on answers to previous questions

KEY: Higher Response of Satisfied Lower Hasponse of Satisfied Higher Response of Dissatisfied	Total	Army	Navy	Marine Corps	Air Force	Enlisted 3 – 5 YOS	Enlisted 6 – 9 YOS	E1-E4	E5 – E9	01 – 03	04 - 06	Army Enlisted	Army Officers	Navy Enlisted	Navy Officers	Marine Corps Enlisted	Marine Corps Officers	Air Force Enlisted	Air Force Officers
Satisfied	61	55	61	57	70	46	62	47	67	68	82	52	66	59	75	54	83	67	79
Dissatisfied	20	26	20	19	13	30	20	27	17	15	8	28	16	21	11	21	6	14	10
KEY: More Than Average Less Than Average	Total	US (Incl. Territories)	Overseas	On Base	Off Base	Non-Hispanic White	Total Minority	Single w/ Child(ren)	Single w/o Child(ren)	Married w/ Child(ren)	Married w/o Child(ren)	Male Enlisted	Male Officers	Female Enlisted	Female Officers	Male	Female		
Number of days	115	115	115	103	122	121	105	NA	NA	130	NR	113	145	90	129	118	97		



- Trends are shown as estimated percentages or means
 - In summary of findings (example next page), trends also shown as differences from the current survey (e.g., percentage point change)
- Statistical tests used to compare current results with all previous survey administrations
 - Purple cells indicate December 2007 result is HIGHER
 - Yellow cells indicate December 2007 result is LOWER

			t recent s her than p						
Most recent HIGHER than Most recent LOWER than	MTY	Mon-YY	Mon-YY	Mon-YY	Mon-YY	Mon-YY	Mon-YY	Mon-YY	Current Survey
✤ Total	50	58	61	58	56	58	57	56	55
Army	48	58	59	55	51	53	53	52	49
🔺 Navy	50	60	63		60	61	59	60	58
Marine Corps	42	46	53	2 <mark>)</mark>	46	51	45	48	48
 Air Force 	56	63	65	E	64	64	67	61	63

Indicates most recent survey result is significantly lower than past survey result



• Summary of findings

- Overall results followed by a listing of reporting categories that are statistically different from their respective "all other" group — for example, Army's "all other" comparison group consists of Navy, Marine Corps, and Air Force members
- Trends are shown in table as differences over time (e.g., percentage point change) by Service and paygrade
 - Statistically significant changes of more than one percentage point for proportions and five percent for means are highlighted
 - Statistical tests used to compare most recent results with previous results are based on unrounded estimates

	Nost recent HIGHER by	Mot	Mon-YY	Mon-YY	Mon-YY	Mon-YY	Mon-YY	Mon-YY	Mon-YY	Curten Sut/ey
k Total		5	3	\ge	3		3			55
Army			9	\succ	l i					
Navy		8		\bowtie						{ }
Marine	e Corps	6		\ge						2 <u>3</u>
Air Fo	rce	7		\ge						(}

DMDC



INTRODUCTION Reporting Categories

Service	Service by Paygrade*	Deployment Status	Marital Status
Army	Army Enlisted	Deployed	Single
Navy	Army Officers	Not Deployed	Married
Marine Corps	Navy Enlisted		
Air Force	Navy Officers	Race/Ethnicity	Family Status
Enlisted Years of Service	Marine Corps Enlisted	Non-Hispanic White	Single w/ Child(ren)
Enlisted 3 - 5 YOS	Marine Corps Officers Air Force Enlisted	Total Minority	Single w/o Child(ren)
Inlisted 6 - 9 YOS	Air Force Officers		Married w/ Child(ren)
		Gender by Paygrade*	Married w/o Child(rer
Rank	Residence	Male Enlisted	
nlisted		Male Officers	
fficer	On Base	Female Enlisted	
	Off Base	Female Officers	
Paygrade			
E1 – E4	Location	Gender	

E5 – E9 O1 – O3

04 – 06

Location
US (Incl. Territories)
Overseas

Gender	
Male	
Female	

*Reporting categories (e.g., Service) are broken into groups (e.g., Army). Subgroups may not be listed separately in summaries of findings if all subgroups (e.g., Army enlisted, Army officer) are subsumed in the overall group (e.g., Army).



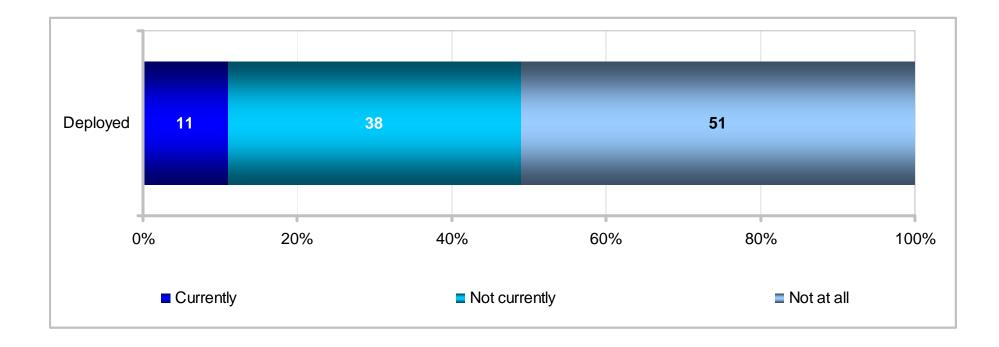
BRIEFING OVERVIEW

Slide

•	Introduction	
✓	Тетро	
	 Deployments since September 11, 2001 	
	 Impact of deployments 	
	 Details on OPS/PERSTEMPO 	
•	Military OneSource	200



Deployment Status in Past 24 Months Percent of All Active Duty Members





Deployment Status in Past 24 Months

Percent of All Active Duty Members

KEY: Higher Response of Yes	Total	Army	Navy	Marine Corps	Air Force	Enlisted 3 – 5 YOS	Enlisted 6 – 9 YOS	E1 – E4	E5 – E9	01 – 03	04 – 06	Army Enlisted	Army Officers	Navy Enlisted	Navy Officers	Marine Corps Enlisted	Marine Corps Officers	Air Force Enlisted	Air Force Officers
Currently deployed	11	21	7	5	3	12	10	12	11	11	8	22	19	7	7	5	5	2	4

KEY: Higher Response of Yes	Total	US (Incl. Territories)	Overseas	On Base	Off Base	Non-Hispanic White	Total Minority	Enlisted	Officer	Male Enlisted	Male Officers	Female Enlisted	Female Officers	Male	Female	
Currently deployed	11	11	13	13	10	10	12	11	10	11	10	10	9	11	9	



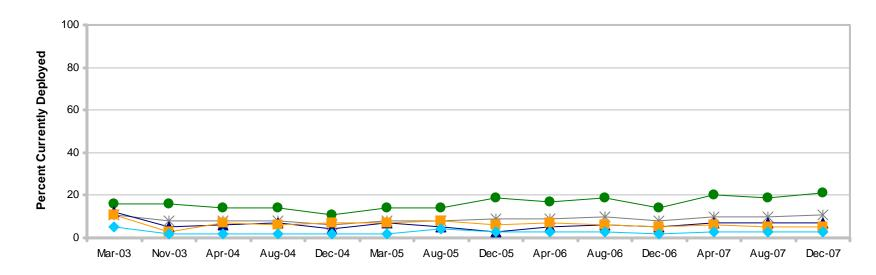
Deployment Status in Past 24 Months Percent of All Active Duty Members

KEY: Higher Response of Yes	Total	Deployed	Not Deployed	Single	Married	Single w/ Child(ren)	Single w/o Child(ren)	Married w/ Child(ren)	Married w/o Child(ren)	
Currently deployed	11	22	0	11	11	11	12	11	11	



Currently Deployed for More Than 30 Days

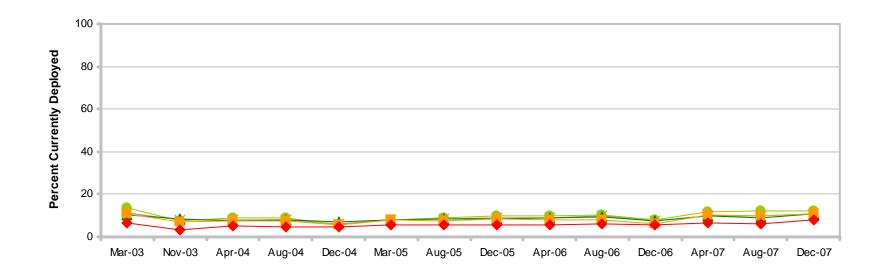
Percent of All Active Duty Members, by Service



Most recent HIGHER than Most recent LOWER than	Mar-03	Nov-03	Apr-04	Aug-04	Dec-04	Mar-05	Aug-05	Dec-05	Apr-06	Aug-06	Dec-06	Apr-07	Aug-07	Dec-07
* Total	11	8	8	8	6	8	8	9	9	10	8	10	10	11
Army	16	16	14	14	11	14	14	19	17	19	14	20	19	21
▲ Navy	12	5	6	7	4	7	5	3	5	6	5	7	7	7
Marine Corps	11	3	7	6	7	7	8	6	7	6	5	6	5	5
 Air Force 	5	2	2	2	2	2	4	3	3	3	2	3	3	3



Currently Deployed for More Than 30 Days Percent of All Active Duty Members, by Paygrade

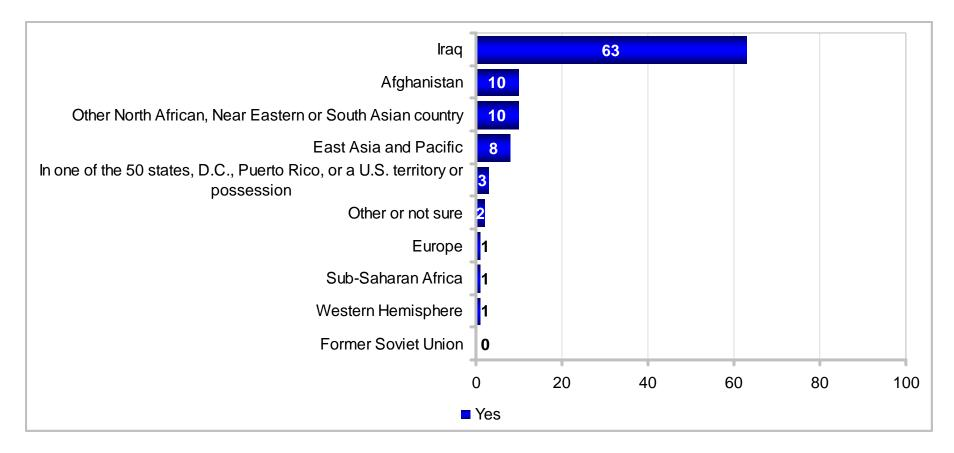


Most recent HIGHER than Most recent LOWER than	Mar-03	Nov-03	Apr-04	Aug-04	Dec-04	Mar-05	Aug-05	Dec-05	Apr-06	Aug-06	Dec-06	Apr-07	Aug-07	Dec-07
* Total	11	8	8	8	6	8	8	9	9	10	8	10	10	11
• E1-E4	14	8	9	9	6	8	9	10	10	11	8	12	12	12
▲ E5-E9	10	9	8	8	7	8	8	8	9	10	8	10	9	11
01-03	11	7	7	8	5	8	7	8	8	8	6	10	10	11
♦ 04-06	7	3	5	5	5	5	6	6	6	6	6	6	6	8



Current Deployment Location

Percent of Active Duty Members Currently Deployed for More Than 30 Days





Current Deployment Location

Percent of Active Duty Members Currently Deployed for More Than 30 Days

KEY: Higher Response of Yes Lower Response of Yes	Total	Army	Navy	Marine Corps	Air Force	Enlisted 3 – 5 YOS	Enlisted 6 – 9 YOS	E1 – E4	E5 – E9	01 – 03	04 – 06	Army Enlisted	Army Officers	Navy Enlisted	Navy Officers	Marine Corps Enlisted	Marine Corps Officers	Air Force Enlisted	Air Force Officers
Iraq	63	76	19	60	36	66	65	68	60	61	60	76	74	17	27	NR	66	39	30
Afghanistan	10	12	3	0	16	13	12	6	13	13	13	12	15	1	10	0	1	17	13
Other North African, Near Eastern or South Asian country	10	3	31	14	28	9	4	10	8	15	15	3	6	31	31	NR	10	20	43
East Asia and Pacific	8	4	23	15	7	5	10	10	8	4	1	4	1	25	11	15	15	11	0
In one of the 50 states, D.C., Puerto Rico, or a U.S. territory or possession	3	2	7	1	6	3	4	2	4	1	6	2	2	7	8	2	NR	5	6
Other or not sure	2	1	4	8	NR	2	1	3	2	2	4	1	1	4	7	NR	9	NR	NR
Europe	1	0	5	NR	2	0	3	0	2	1	0	0	0	5	3	NR	NR	NR	0
Sub-Saharan Africa	1	0	4	0	0	0	0	1	1	1	0	0	0	4	3	0	0	NR	NR
Western Hemisphere	1	0	5	0	1	1	1	0	2	2	0	0	1	6	1	NR	NR	NR	NR
Former Soviet Union	0	0	0	0	3	0	0	0	0	0	1	0	0	0	NR	NR	NR	NR	4



Current Deployment Location Percent of Active Duty Members Currently Deployed for More Than 30 Days

KEY: Higher Response of Yes Lower Response of Yes	Total	US (Incl. Territories)	Overseas	On Base	Off Base	Non-Hispanic White	Total Minority	Enlisted	Officer	Male Enlisted	Male Officers	Female Enlisted	Female Officers	Male	Female
Iraq	63	69	37	64	63	65	62	64	62	62	61	77	68	62	75
Afghanistan	10	9	18	8	12	10	10	10	14	11	14	4	12	11	5
Other North African, Near Eastern or South Asian country	10	10	11	9	10	9	11	9	14	9	14	10	12	10	10
East Asia and Pacific	8	3	30	11	5	8	7	9	3	10	4	3	NR	9	2
In one of the 50 states, D.C., Puerto Rico, or a U.S. territory or possession	3	4	0	2	4	3	4	3	3	3	4	2	0	3	2
Other or not sure	2	3	1	3	2	2	3	2	2	2	2	3	3	2	3
Europe	1	1	1	1	1	1	1	1	0	1	0	1	2	1	1
Sub-Saharan Africa	1	1	0	1	1	1	0	1	0	1	0	0	NR	1	0
Western Hemisphere	1	1	2	1	1	1	1	1	1	1	1	1	NR	1	0
Former Soviet Union	0	0	0	0	0	0	0	0	0	0	0	0	NR	0	0



Current Deployment Location

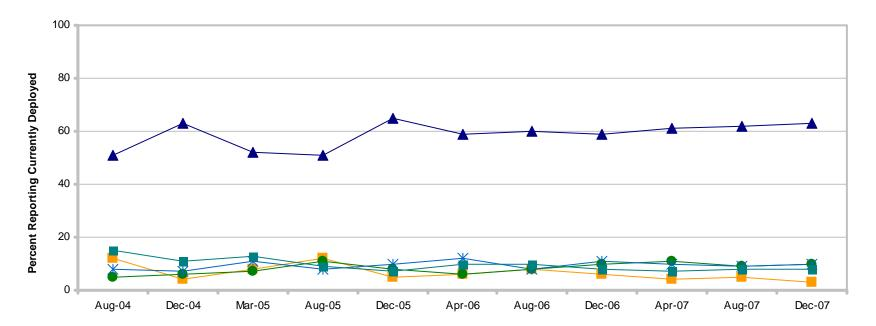
Percent of Active Duty Members Currently Deployed for More Than 30 Days

KEY: Higher Response of Yes Lower Response of Yes	Total	Deployed	Not Deployed	Single	Married	Single w/ Child(ren)	Single w/o Child(ren)	Married w/ Child(ren)	Married w/o Child(ren)
Iraq	63	63	NA	59	66	56	60	66	67
Afghanistan	10	10	NA	11	10	11	11	11	8
Other North African, Near Eastern or South Asian country	10	10	NA	11	9	13	10	8	13
East Asia and Pacific	8	8	NA	11	6	14	10	6	6
In one of the 50 states, D.C., Puerto Rico, or a U.S. territory or possession	3	3	NA	2	4	2	2	5	3
Other or not sure	2	2	NA	3	2	1	3	2	2
Europe	1	1	NA	0	1	0	0	2	0
Sub-Saharan Africa	1	1	NA	1	1	1	1	1	1
Western Hemisphere	1	1	NA	2	1	2	2	0	2
Former Soviet Union	0	0	NA	0	0	NR	0	0	0



Current Deployment Location

Percent of Active Duty Members Currently Deployed for More Than 30 Days



Most recent HIGHER than Most recent LOWER than	Aug-04	Dec-04	Mar-05	Aug-05	Dec-05	Apr-06	Aug-06	Dec-06	Apr-07	Aug-07	Dec-07
▲ Iraq	51	63	52	51	65	59	60	59	61	62	63
Afghanistan	5	6	7	11	8	6	8	10	11	9	10
* Other North African, Near Eastern or South Asian country	8	7	11	8	10	12	8	11	10	9	10
East Asia and Pacific	15	11	13	9	7	10	10	8	7	8	8
In one of the 50 states, D.C., Puerto Rico, or a U.S. territory or possession	12	4	8	12	5	6	8	6	4	5	3

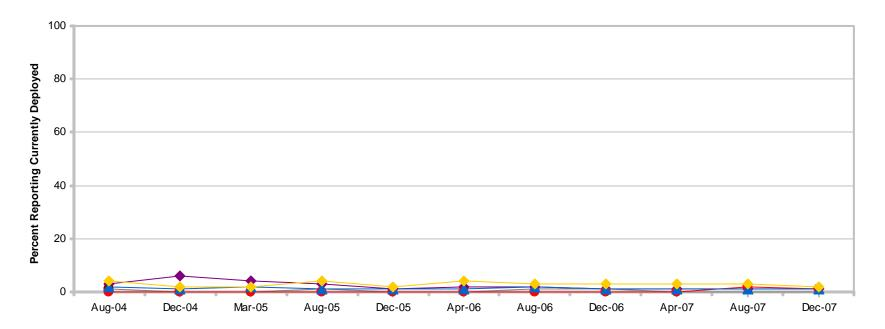
SOFS-A Dec 07 Q34

Margins of error range from $\pm 2\%$ to $\pm 6\%$, except December 2004, which range from $\pm 3\%$ to $\pm 8\%$



Current Deployment Location

Percent of Active Duty Members Currently Deployed for More Than 30 Days



Most recent HIGHER than Most recent LOWER than	Aug-04	Dec-04	Mar-05	Aug-05	Dec-05	Apr-06	Aug-06	Dec-06	Apr-07	Aug-07	Dec-07
Other or not sure	4	2	2	4	2	4	3	3	3	3	2
◆ Europe	3	6	4	3	1	2	2	1	1	1	1
Sub-Saharan Africa	0	0	0	0	0	0	0	0	0	2	1
▲ Western Hemisphere	2	1	2	1	1	1	2	1	1	1	1
+ Former Soviet Union	1	0	0	1	0	0	1	1	0	0	0



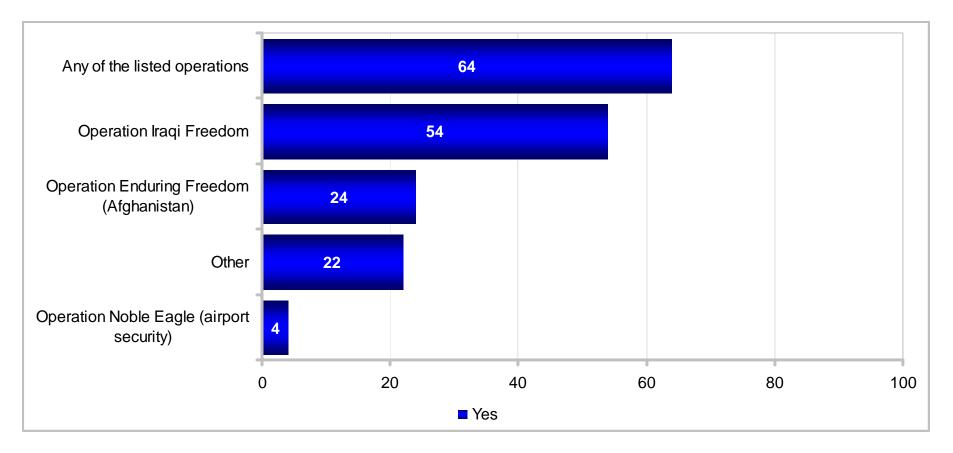
BRIEFING OVERVIEW

Slide

•	Introduction	
•	Тетро	
	 Deployments since September 11, 2001 	
	 Impact of deployments 	
	 Details on OPS/PERSTEMPO 	
•	Military OneSource	200



Participated in Operations





Participated in Operations

KEY: Higher Response of Yes Lower Response of Yes	Total	Army	Navy	Marine Corps	Air Force	Enlisted 3 – 5 YOS	Enlisted 6 – 9 YOS	E1 – E4	E5 – E9	01 – 03	04 - 06	Army Enlisted	Army Officers	Navy Enlisted	Navy Officers	Marine Corps Enlisted	Marine Corps Officers	Air Force Enlisted	Air Force Officers
Any of the listed operations	64	72	66	58	55	71	82	45	79	61	71	71	76	66	68	55	76	55	53
Operation Iraqi Freedom	54	63	50	51	43	59	71	36	68	50	58	62	68	50	53	49	70	44	39
Operation Enduring Freedom (Afghanistan)	24	21	30	12	28	21	41	10	36	24	34	21	26	30	34	10	24	28	30
Other	22	18	32	19	17	19	33	12	30	23	28	17	25	31	37	17	31	17	18
Operation Noble Eagle (airport security)	4	2	5	1	6	2	6	1	6	5	6	2	2	4	7	1	3	5	7



Participated in Operations

KEY: Higher Response of Yes Lower Response of Yes	Total	US (Incl. Territories)	Overseas	On Base	Off Base	Non-Hispanic White	Total Minority	Enlisted	Officer	Male Enlisted	Male Officers	Female Enlisted	Female Officers	Male	Female
Any of the listed operations	64	65	59	53	71	63	65	63	67	65	70	52	52	66	52
Operation Iraqi Freedom	54	55	47	44	59	53	55	53	56	55	59	42	41	55	42
Operation Enduring Freedom (Afghanistan)	24	25	22	14	30	24	24	23	29	24	32	18	17	26	17
Other	22	22	22	15	26	22	21	21	26	22	28	11	16	23	12
Operation Noble Eagle (airport security)	4	4	4	2	5	3	4	3	5	4	6	2	2	4	2



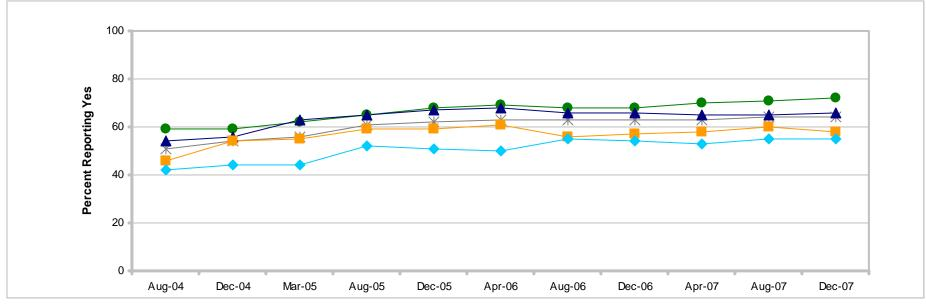
Participated in Operations

KEY: Higher Response of Yes Lower Response of Yes	Total	Deployed	Not Deployed	Single	Married	Single w/ Child(ren)	Single w/o Child(ren)	Married w/ Child(ren)	Married w/o Child(ren)
Any of the listed operations	64	93	36	54	71	69	52	74	63
Operation Iraqi Freedom	54	82	27	44	60	57	42	63	53
Operation Enduring Freedom (Afghanistan)	24	39	13	18	29	27	16	32	22
Other	22	35	12	18	25	23	17	27	21
Operation Noble Eagle (airport security)	4	5	3	2	4	3	2	5	3



Participated in Any of the Listed Operations

Percent of All Active Duty Members, by Service

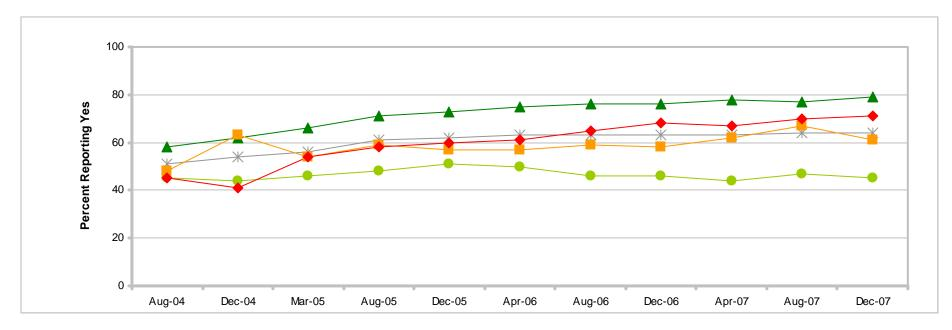


Most recent HIGHER than Most recent LOWER than	Aug-04	Dec-04	Mar-05	Aug-05	Dec-05	Apr-06	Aug-06	Dec-06	Apr-07	Aug-07	Dec-07
* Total	51	54	56	61	62	63	63	63	63	64	64
Army	59	59	62	65	68	69	68	68	70	71	72
▲ Navy	54	56	63	65	67	68	66	66	65	65	66
Marine Corps	46	54	55	59	59	61	56	57	58	60	58
◆ Air Force	42	44	44	52	51	50	55	54	53	55	55



Participated in Any of the Listed Operations

Percent of All Active Duty Members, by Paygrade



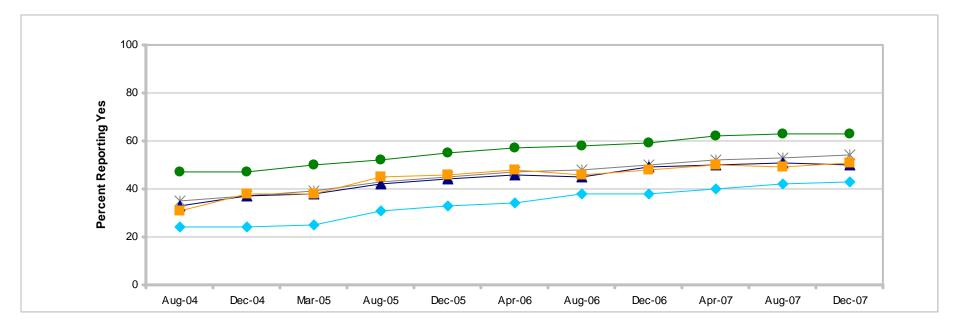
Most recent HIGHER than Most recent LOWER than	Aug-04	Dec-04	Mar-05	Aug-05	Dec-05	Apr-06	Aug-06	Dec-06	Apr-07	Aug-07	Dec-07
* Total	51	54	56	61	62	63	63	63	63	64	64
• E1-E4	45	44	46	48	51	50	46	46	44	47	45
▲ E5-E9	58	62	66	71	73	75	76	76	78	77	79
01-03	48	63	54	59	57	57	59	58	62	67	61
♦ 04-06	45	41	54	58	60	61	65	68	67	70	71

Margins of error range from $\pm 1\%$ to $\pm 3\%$, except December 2004, which range from $\pm 3\%$ to $\pm 9\%$



Participated in Operation Iraqi Freedom

Percent of All Active Duty Members, by Service

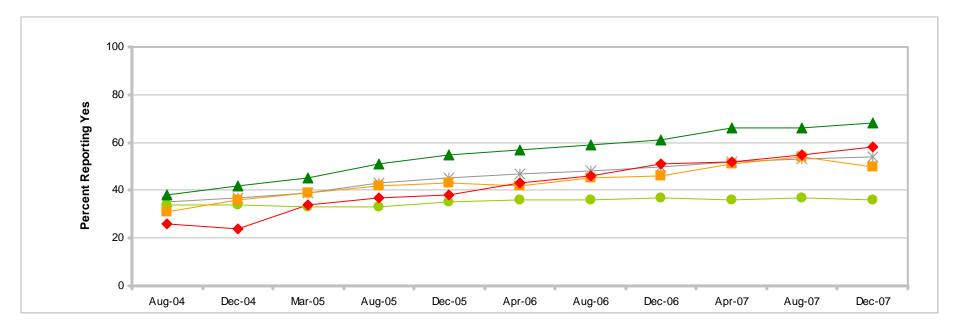


Most recent HIGHER than Most recent LOWER than	Aug-04	Dec-04	Mar-05	Aug-05	Dec-05	Apr-06	Aug-06	Dec-06	Apr-07	Aug-07	Dec-07
* Total	35	37	39	43	45	47	48	50	52	53	54
• Army	47	47	50	52	55	57	58	59	62	63	63
A Navy	33	37	38	42	44	46	45	49	50	51	50
Marine Corps	31	38	38	45	46	48	46	48	50	49	51
 Air Force 	24	24	25	31	33	34	38	38	40	42	43



Participated in Operation Iraqi Freedom

Percent of All Active Duty Members, by Paygrade

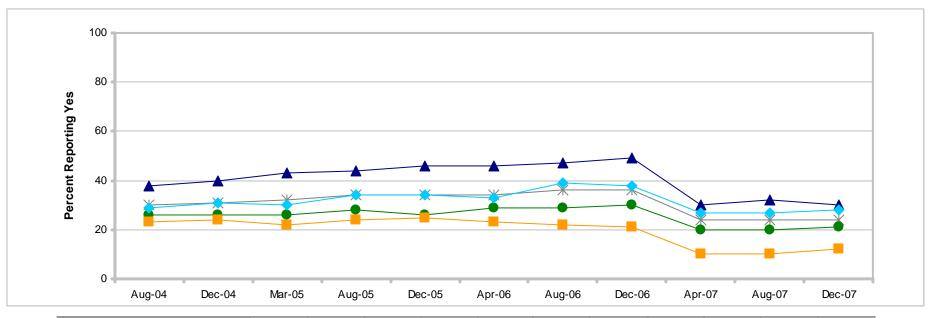


Most recent HIGHER than Most recent LOWER than	Aug-04	Dec-04	Mar-05	Aug-05	Dec-05	Apr-06	Aug-06	Dec-06	Apr-07	Aug-07	Dec-07
* Total	35	37	39	43	45	47	48	50	52	53	54
• E1-E4	34	34	33	33	35	36	36	37	36	37	36
▲ E5-E9	38	42	45	51	55	57	59	61	66	66	68
O1-O3	31	36	39	42	43	42	45	46	51	54	50
♦ 04-06	26	24	34	37	38	43	46	51	52	55	58



Participated in Operation Enduring Freedom (Afghanistan)

Percent of All Active Duty Members, by Service

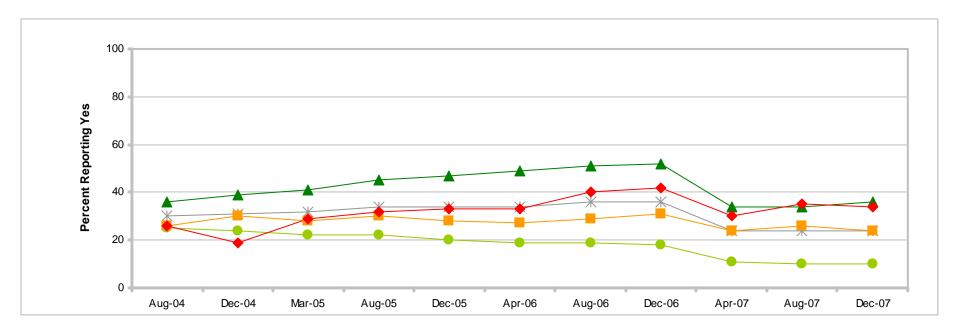


Most recent HIGHER than Most recent LOWER than	Aug-04	Dec-04	Mar-05	Aug-05	Dec-05	Apr-06	Aug-06	Dec-06	Apr-07	Aug-07	Dec-07
* Total	30	31	32	34	34	34	36	36	24	24	24
Army	26	26	26	28	26	29	29	30	20	20	21
▲ Navy	38	40	43	44	46	46	47	49	30	32	30
Marine Corps	23	24	22	24	25	23	22	21	10	10	12
 Air Force 	29	31	30	34	34	33	39	38	27	27	28



Participated in Operation Enduring Freedom (Afghanistan)

Percent of All Active Duty Members, by Paygrade

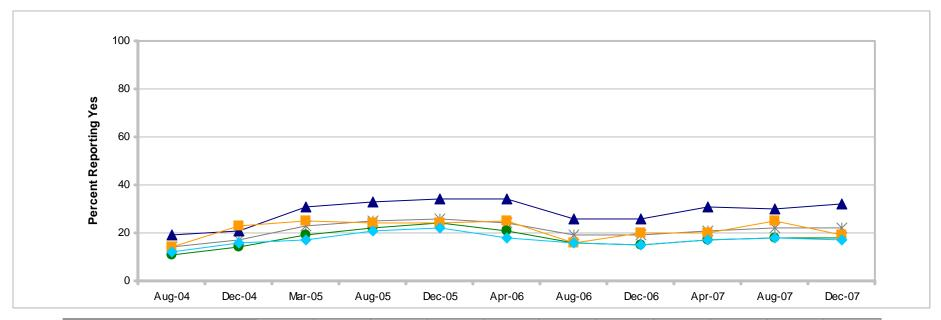


Most recent HIGHER than Most recent LOWER than	Aug-04	Dec-04	Mar-05	Aug-05	Dec-05	Apr-06	Aug-06	Dec-06	Apr-07	Aug-07	Dec-07
* Total	30	31	32	34	34	34	36	36	24	24	24
• E1-E4	25	24	22	22	20	19	19	18	11	10	10
▲ E5-E9	36	39	41	45	47	49	51	52	34	34	36
01-03	26	30	28	30	28	27	29	31	24	26	24
♦ 04-06	26	19	29	32	33	33	40	42	30	35	34



Participated in Other Operations

Percent of All Active Duty Members, by Service

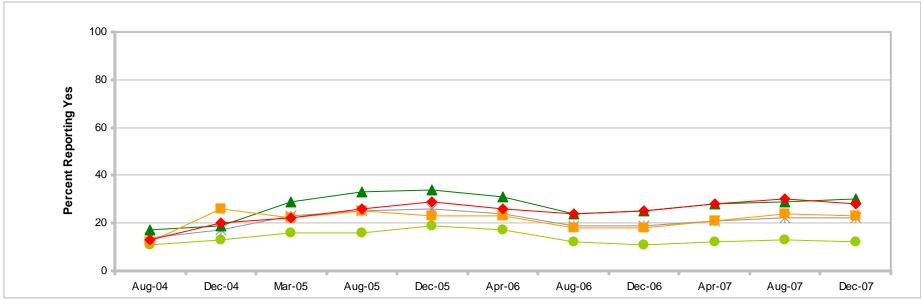


Most recent HIGHER than Most recent LOWER than	Aug-04	Dec-04	Mar-05	Aug-05	Dec-05	Apr-06	Aug-06	Dec-06	Apr-07	Aug-07	Dec-07
* Total	14	17	23	25	26	24	19	19	21	22	22
Army	11	14	19	22	24	21	16	15	17	18	18
▲ Navy	19	21	31	33	34	34	26	26	31	30	32
Marine Corps	14	23	25	24	24	25	16	20	20	25	19
Air Force	12	16	17	21	22	18	16	15	17	18	17



Participated in Other Operations

Percent of All Active Duty Members, by Paygrade

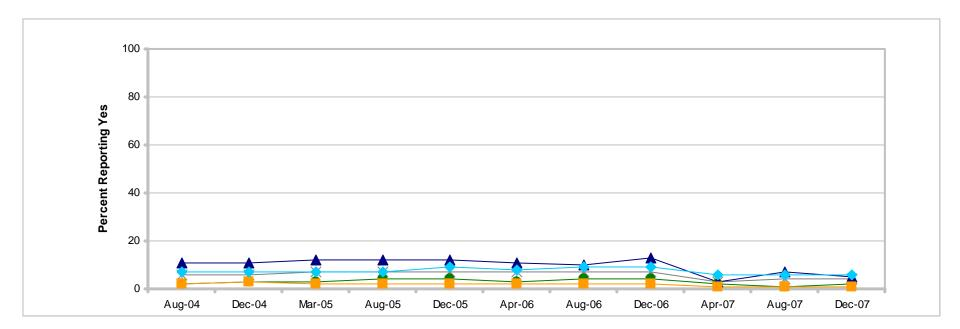


Most recent HIGHER than Most recent LOWER than	Aug-04	Dec-04	Mar-05	Aug-05	Dec-05	Apr-06	Aug-06	Dec-06	Apr-07	Aug-07	Dec-07
* Total	14	17	23	25	26	24	19	19	21	22	22
• E1-E4	11	13	16	16	19	17	12	11	12	13	12
▲ E5-E9	17	19	29	33	34	31	24	25	28	29	30
01-03	12	26	22	25	23	23	18	18	21	24	23
♦ 04-06	13	20	22	26	29	26	24	25	28	30	28



Participated in Operation Noble Eagle (Airport Security)

Percent of All Active Duty Members, by Service

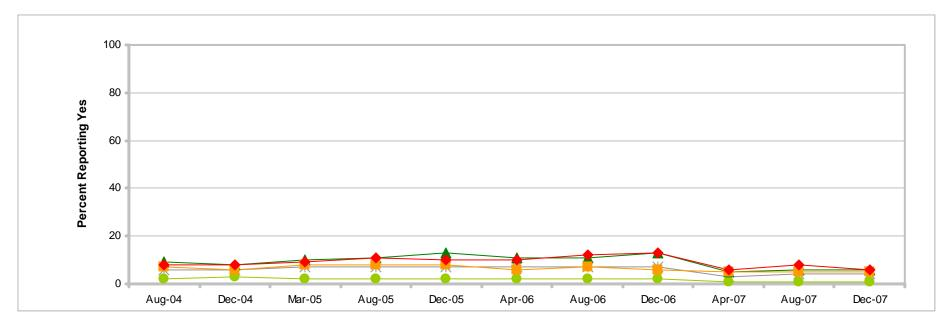


Most recent HIGHER than Most recent LOWER than	Aug-04	Dec-04	Mar-05	Aug-05	Dec-05	Apr-06	Aug-06	Dec-06	Apr-07	Aug-07	Dec-07
* Total	6	6	7	7	7	7	7	7	3	4	4
• Army	2	3	3	4	4	3	4	4	2	1	2
▲ Navy	11	11	12	12	12	11	10	13	3	7	5
Marine Corps	2	3	2	2	2	2	2	2	1	1	1
 Air Force 	7	7	7	7	9	8	9	9	6	6	6



Participated in Operation Noble Eagle (Airport Security)

Percent of All Active Duty Members, by Paygrade



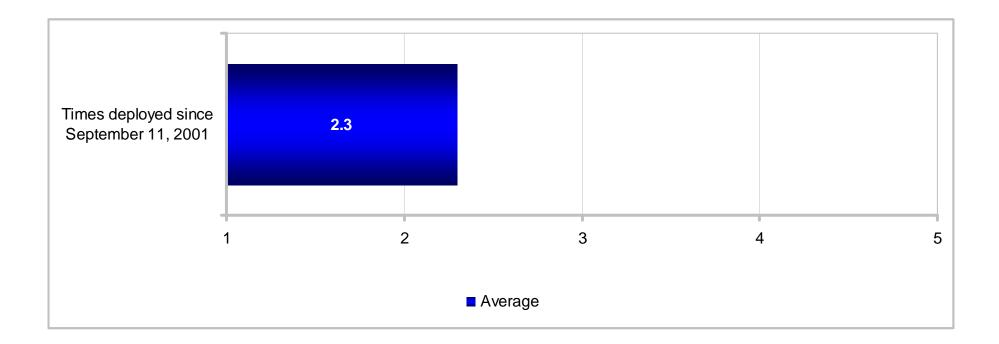
Most recent HIGHER than Most recent LOWER than	Aug-04	Dec-04	Mar-05	Aug-05	Dec-05	Apr-06	Aug-06	Dec-06	Apr-07	Aug-07	Dec-07
* Total	6	6	7	7	7	7	7	7	3	4	4
• E1-E4	2	3	2	2	2	2	2	2	1	1	1
▲ E5-E9	9	8	10	11	13	11	11	13	5	6	6
01-03	7	6	8	8	8	6	7	6	5	5	5
♦ 04-06	8	8	9	11	10	10	12	13	6	8	6

Margins of error range from $\pm 1\%$ to $\pm 5\%$



Number of Times Deployed

Average of Active Duty Members Deployed Since 9-11-01



June 2008

37



Number of Times Deployed

KEY: More Than Average Less Than Average	Total	Army	Navy	Marine Corps	Air Force	Enlisted 3 – 5 YOS	Enlisted 6 – 9 YOS	E1 – E4	E5 – E9	01 – 03	04 - 06	Army Enlisted	Army Officers	Navy Enlisted	Navy Officers	Marine Corps Enlisted	Marine Corps Officers	Air Force Enlisted	Air Force Officers
Times deployed since September 11, 2001	2.3	1.9	2.9	2.3	2.5	2.0	2.7	1.7	2.6	2.3	2.4	1.9	2.1	3.0	2.6	2.2	2.6	2.4	2.6

KEY: More Than Average Less Than Average	Total	US (Incl. Territories)	Overseas	On Base	Off Base	Non-Hispanic White	Total Minority	Enlisted	Officer	Male Enlisted	Male Officers	Female Enlisted	Female Officers	Male	Female
Times deployed since September 11, 2001	2.3	2.3	2.6	2.0	2.5	2.3	2.4	2.3	2.4	2.4	2.5	1.9	1.7	2.4	1.8

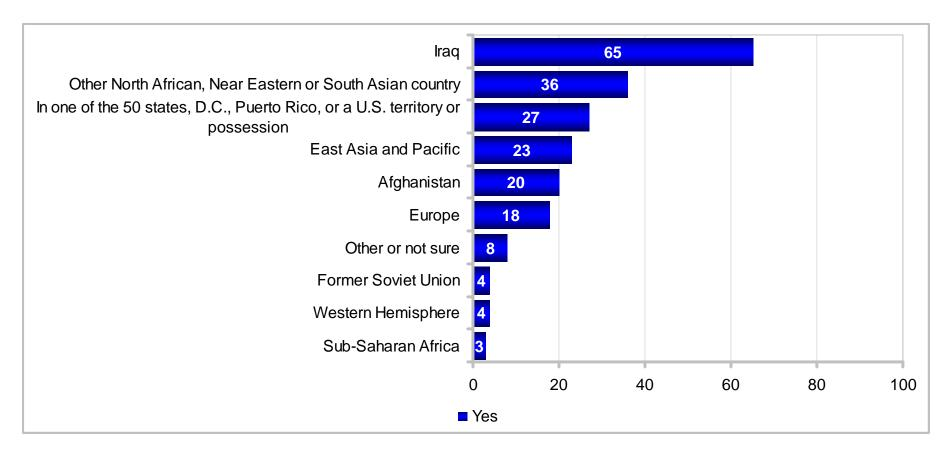


Number of Times Deployed

KEY: More Than Average Less Than Average	Total	Deployed	Not Deployed	Single	Married	Single w/ Child(ren)	Single w/o Child(ren)	Married w/ Child(ren)	Married w/o Child(ren)
Times deployed since September 11, 2001	2.3	2.4	2.2	2.2	2.4	2.3	2.2	2.5	2.2



Deployment Locations





Deployment Locations

KEY: Higher Response of Yes Lower Response of Yes	Total	Army	Navy	Marine Corps	Air Force	Enlisted 3 – 5 YOS	Enlisted 6 – 9 YOS	E1 – E4	E5 – E9	01 – 03	04 – 06	Army Enlisted	Army Officers	Navy Enlisted	Navy Officers	Marine Corps Enlisted	Marine Corps Officers	Air Force Enlisted	Air Force Officers
Iraq	65	83	45	84	42	68	67	67	64	61	58	83	81	45	42	84	86	43	38
Other North African, Near Eastern or South Asian country	36	19	49	32	55	29	42	27	41	34	39	19	21	50	47	32	34	56	52
In one of the 50 states, D.C., Puerto Rico, or a U.S. territory or possession	27	23	32	37	21	28	27	26	28	22	27	23	23	33	27	38	35	21	24
East Asia and Pacific	23	14	38	33	15	21	27	19	25	23	21	14	16	38	37	32	34	16	15
Afghanistan	20	21	23	12	19	16	26	14	22	19	24	21	23	23	21	11	17	18	22
Europe	18	18	23	10	16	13	20	13	20	16	19	18	20	23	22	9	10	16	14
Other or not sure	8	3	18	8	8	9	10	8	10	6	4	3	2	19	12	9	5	9	4
Former Soviet Union	4	2	4	1	9	3	4	3	5	4	6	2	3	5	3	1	2	9	10
Western Hemisphere	4	2	10	2	3	3	4	2	5	7	4	2	2	9	13	2	3	3	5
Sub-Saharan Africa	3	1	6	5	2	2	3	2	3	3	4	1	2	6	7	5	6	2	2



Deployment Locations

KEY: Higher Response of Yes Lower Response of Yes	Total	US (Incl. Territories)	Overseas	On Base	Off Base	Non-Hispanic White	Total Minority	Enlisted	Officer	Male Enlisted	Male Officers	Female Enlisted	Female Officers	Male	Female
Iraq	65	66	60	71	62	65	64	65	62	66	63	57	58	66	57
Other North African, Near Eastern or South Asian country	36	36	38	29	39	34	39	36	36	36	36	39	34	36	38
In one of the 50 states, D.C., Puerto Rico, or a U.S. territory or possession	27	28	16	26	27	27	26	27	25	27	26	24	22	27	23
East Asia and Pacific	23	21	32	24	22	22	25	23	22	24	23	16	15	24	16
Afghanistan	20	20	20	15	22	21	19	19	22	20	23	17	14	20	16
Europe	18	16	29	18	18	17	18	18	18	18	18	16	15	18	15
Other or not sure	8	9	8	8	9	7	10	9	5	9	5	11	6	8	10
Former Soviet Union	4	4	5	4	4	5	3	4	4	4	5	3	4	4	3
Western Hemisphere	4	4	3	2	5	4	4	4	6	4	6	3	5	4	3
Sub-Saharan Africa	3	3	2	2	3	3	3	3	3	3	3	2	3	3	2



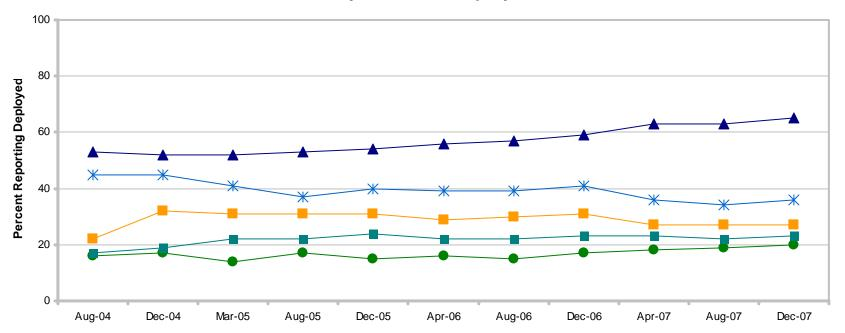
Deployment Locations

KEY: Higher Response of Yes Lower Response of Yes	Total	Deployed	Not Deployed	Single	Married	Single w/ Child(ren)	Single w/o Child(ren)	Married w/ Child(ren)	Married w/o Child(ren)
Iraq	65	70	52	66	64	66	65	64	65
Other North African, Near Eastern or South Asian country	36	35	39	33	37	36	32	38	36
In one of the 50 states, D.C., Puerto Rico, or a U.S. territory or possession	27	27	27	27	26	28	27	27	24
East Asia and Pacific	23	23	23	24	22	23	24	22	24
Afghanistan	20	21	18	19	20	20	19	21	18
Europe	18	17	20	16	19	21	15	20	16
Other or not sure	8	9	8	10	8	11	10	8	8
Former Soviet Union	4	4	4	5	4	4	5	4	4
Western Hemisphere	4	4	4	4	4	6	4	4	5
Sub-Saharan Africa	3	3	2	3	3	4	2	3	3



Deployment Locations

Percent of Active Duty Members Deployed Since 9-11-01



Most recent HIGHER than Most recent LOWER than	Aug-04	Dec-04	Mar-05	Aug-05	Dec-05	Apr-06	Aug-06	Dec-06	Apr-07	Aug-07	Dec-07
🔺 Iraq	53	52	52	53	54	56	57	59	63	63	65
* Other North African, Near Eastern or South Asian country	45	45	41	37	40	39	39	41	36	34	36
In one of the 50 states, D.C., Puerto Rico, or a U.S. territory or possession	22	32	31	31	31	29	30	31	27	27	27
East Asia and Pacific	17	19	22	22	24	22	22	23	23	22	23
Afghanistan	16	17	14	17	15	16	15	17	18	19	20

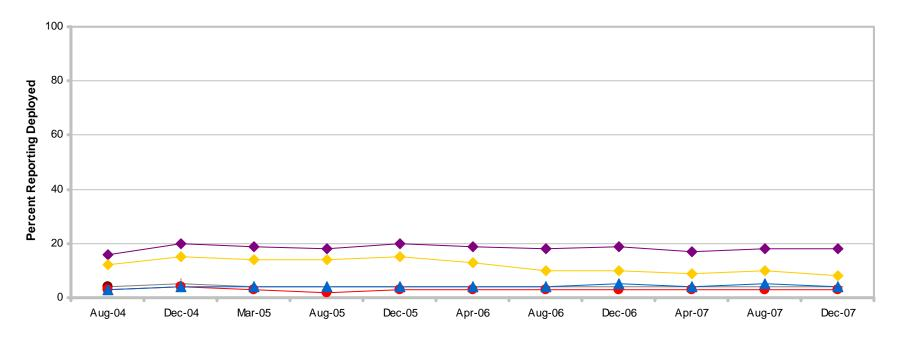
SOFS-A Dec 07 Q45

Margins of error range from $\pm 2\%$ to $\pm 4\%$



Deployment Locations

Percent of Active Duty Members Deployed Since 9-11-01



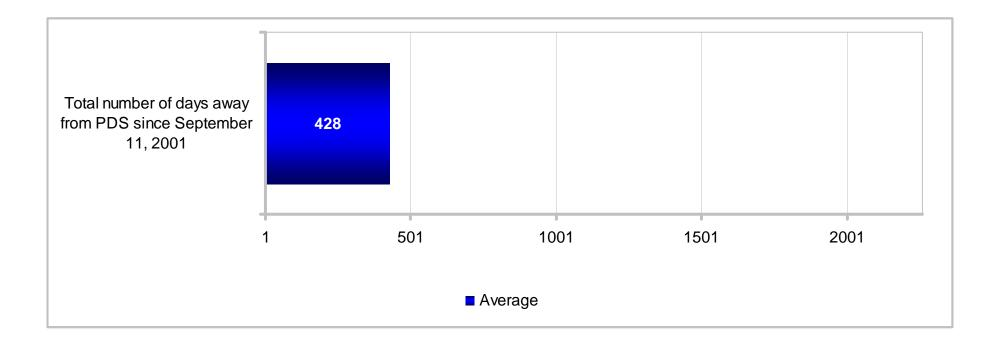
Most recent HIGHER than Most recent LOWER than	Aug-04	Dec-04	Mar-05	Aug-05	Dec-05	Apr-06	Aug-06	Dec-06	Apr-07	Aug-07	Dec-07
◆ Europe	16	20	19	18	20	19	18	19	17	18	18
Other or not sure	12	15	14	14	15	13	10	10	9	10	8
+ Former Soviet Union	4	5	4	4	4	4	4	4	4	4	4
▲ Western Hemisphere	3	4	4	4	4	4	4	5	4	5	4
Sub-Saharan Africa	3	4	3	2	3	3	3	3	3	3	3

June 2008



Days Away From Permanent Duty Station (PDS)

Average of Active Duty Members Deployed Since 9-11-01



June 2008



Days Away From Permanent Duty Station (PDS)

KEY: More Than Average Less Than Average	Total	Army	Navy	Marine Corps	Air Force	Enlisted 3 – 5 YOS	Enlisted 6 – 9 YOS	E1 – E4	E5 – E9	01 – 03	04 - 06	Army Enlisted	Army Officers	Navy Enlisted	Navy Officers	Marine Corps Enlisted	Marine Corps Officers	Air Force Enlisted	Air Force Officers
Total number of days away from PDS since September 11, 2001	428	516	416	407	280	395	500	336	466	428	428	511	539	416	415	397	464	271	314

KEY: More Than Average Less Than Average	Total	US (Incl. Territories)	Overseas	On Base	Off Base	Non-Hispanic White	Total Minority	Enlisted	Officer	Male Enlisted	Male Officers	Female Enlisted	Female Officers	Male	Female
Total number of days away from PDS since September 11, 2001	428	431	408	404	439	434	419	424	450	435	461	329	366	440	336



Days Away From Permanent Duty Station (PDS)

Average of Active Duty Members Deployed Since 9-11-01

KEY: More Than Average Less Than Average	Total	Deployed	Not Deployed	Single	Married	Single w/ Child(ren)	Single w/o Child(ren)	Married w/ Child(ren)	Married w/o Child(ren)
Total number of days away from PDS since September 11, 2001	428	463	340	392	447	427	384	451	434

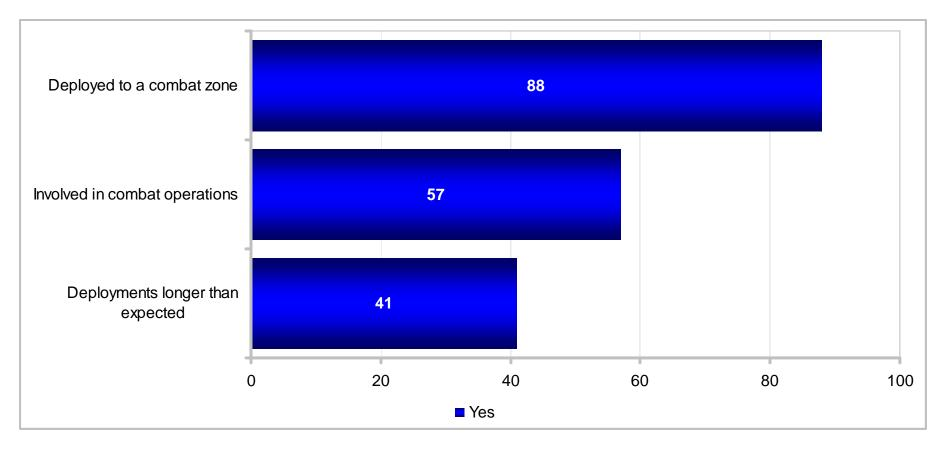
June 2008

48



Details on Deployments

Percent of Active Duty Members Deployed Since 9-11-01



June 2008



Details on Deployments

Percent of Active Duty Members Deployed Since 9-11-01

KEY: Higher Response of Yes Lower Response of Yes	Total	Army	Navy	Marine Corps	Air Force	Enlisted 3 – 5 YOS	Enlisted 6 – 9 YOS	E1 – E4	E5 – E9	01 – 03	04 – 06	Army Enlisted	Army Officers	Navy Enlisted	Navy Officers	Marine Corps Enlisted	Marine Corps Officers	Air Force Enlisted	Air Force Officers
Deployed to a combat zone	88	96	78	92	84	90	88	86	89	89	89	95	96	77	80	91	97	84	84
Involved in combat operations	57	75	42	63	34	57	57	57	57	57	53	76	71	43	38	62	71	32	43
Deployments longer than expected	41	45	43	33	34	38	50	38	43	39	35	46	43	45	37	33	32	34	32

KEY: Higher Response of Yes Lower Response of Yes	Total	US (Incl. Territories)	Overseas	On Base	Off Base	Non-Hispanic White	Total Minority	Enlisted	Officer	Male Enlisted	Male Officers	Female Enlisted	Female Officers	Male	Female
Deployed to a combat zone	88	88	87	88	88	89	87	88	90	89	91	81	83	89	82
Involved in combat operations	57	58	51	60	55	58	55	57	57	59	60	41	35	59	40
Deployments longer than expected	41	41	40	42	40	39	44	42	38	42	38	39	35	41	38

June 2008



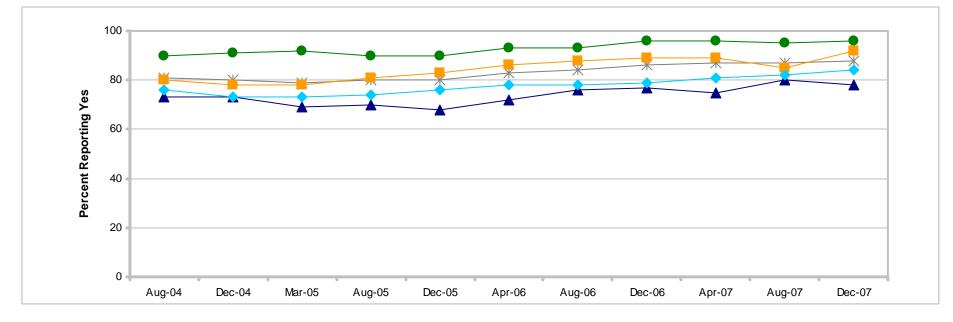
Details on Deployments

KEY: Higher Response of Yes Lower Response of Yes	Total	Deployed	Not Deployed	Single	Married	Single w/ Child(ren)	Single w/o Child(ren)	Married w/ Child(ren)	Married w/o Child(ren)
Deployed to a combat zone	88	92	79	87	89	88	87	89	88
Involved in combat operations	57	61	47	56	57	56	56	58	55
Deployments longer than expected	41	45	32	40	41	40	40	41	41



Deployed to a Combat Zone

Percent of Active Duty Members Deployed Since 9-11-01, by Service

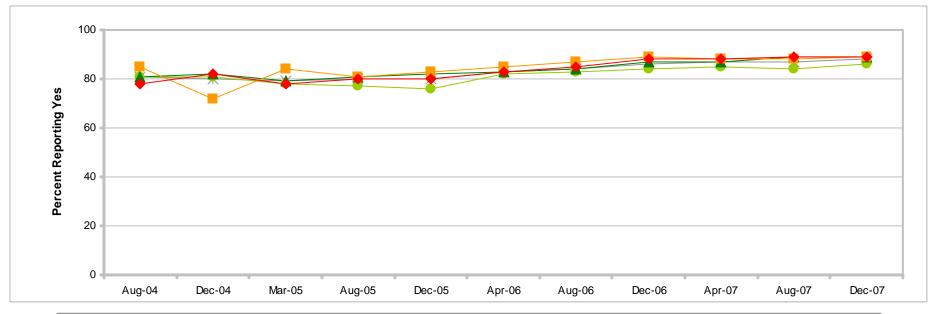


Most recent HIGHER than Most recent LOWER than	Aug-04	Dec-04	Mar-05	Aug-05	Dec-05	Apr-06	Aug-06	Dec-06	Apr-07	Aug-07	Dec-07
* Total	81	80	79	80	80	83	84	86	87	87	88
• Army	90	91	92	90	90	93	93	96	96	95	96
▲ Navy	73	73	69	70	68	72	76	77	75	80	78
Marine Corps	80	78	78	81	83	86	88	89	89	85	92
 Air Force 	76	73	73	74	76	78	78	79	81	82	84



Deployed to a Combat Zone

Percent of Active Duty Members Deployed Since 9-11-01, by Paygrade

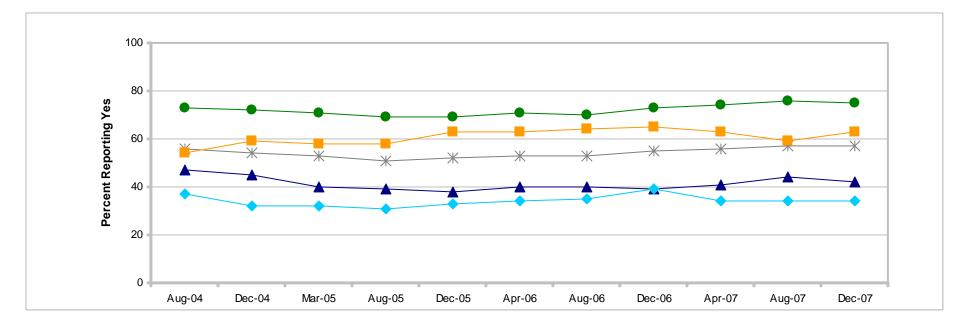


Most recent HIGHER than Most recent LOWER than	Aug-04	Dec-04	Mar-05	Aug-05	Dec-05	Apr-06	Aug-06	Dec-06	Apr-07	Aug-07	Dec-07
* Total	81	80	79	80	80	83	84	86	87	87	88
• E1-E4	81	81	78	77	76	82	83	84	85	84	86
▲ E5-E9	81	82	79	81	82	83	84	87	87	89	89
O1-O3	85	72	84	81	83	85	87	89	88	88	89
♦ 04-06	78	82	78	80	80	83	85	88	88	89	89



Involved in Combat Operations

Percent of Active Duty Members Deployed Since 9-11-01, by Service

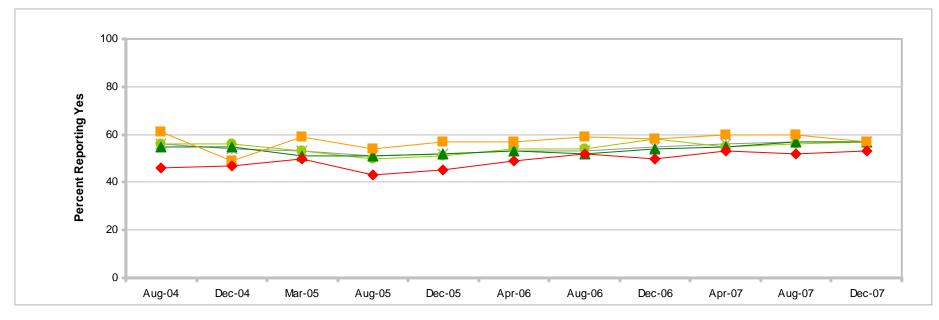


Most recent HIGHER than Most recent LOWER than	Aug-04	Dec-04	Mar-05	Aug-05	Dec-05	Apr-06	Aug-06	Dec-06	Apr-07	Aug-07	Dec-07
* Total	56	54	53	51	52	53	53	55	56	57	57
• Army	73	72	71	69	69	71	70	73	74	76	75
▲ Navy	47	45	40	39	38	40	40	39	41	44	42
Marine Corps	54	59	58	58	63	63	64	65	63	59	63
 Air Force 	37	32	32	31	33	34	35	39	34	34	34



Involved in Combat Operations

Percent of Active Duty Members Deployed Since 9-11-01, by Paygrade

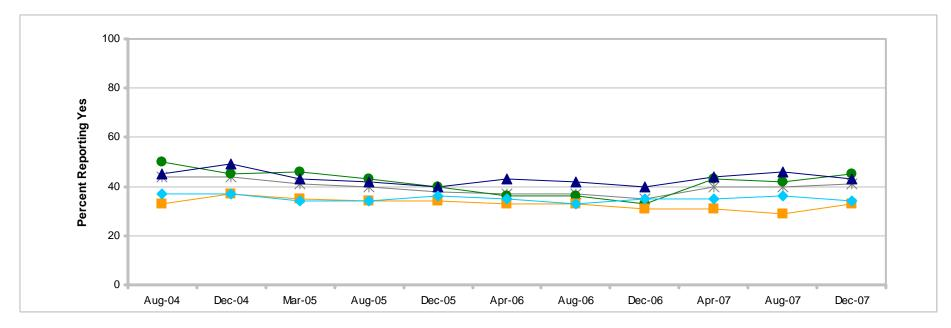


Most recent HIGHER than Most recent LOWER than	Aug-04	Dec-04	Mar-05	Aug-05	Dec-05	Apr-06	Aug-06	Dec-06	Apr-07	Aug-07	Dec-07
* Total	56	54	53	51	52	53	53	55	56	57	57
• E1-E4	56	56	53	50	51	54	54	58	55	56	57
▲ E5-E9	55	55	51	51	52	53	52	54	55	57	57
01-03	61	49	59	54	57	57	59	58	60	60	57
♦ 04-06	46	47	50	43	45	49	52	50	53	52	53



Deployments Longer Than Expected

Percent of Active Duty Members Deployed Since 9-11-01, by Service

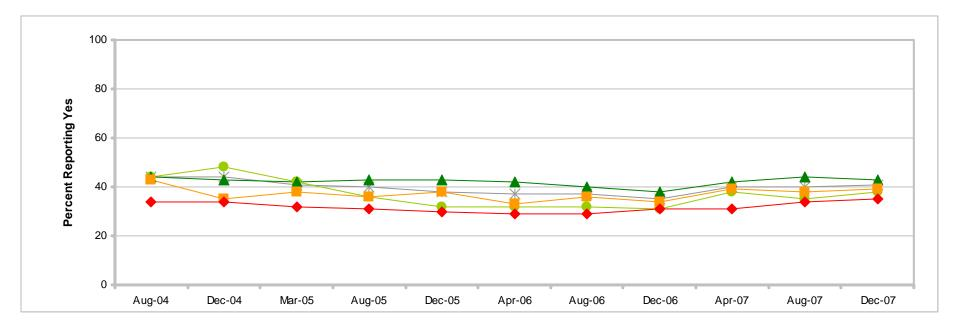


Most recent HIGHER than Most recent LOWER than	Aug-04	Dec-04	Mar-05	Aug-05	Dec-05	Apr-06	Aug-06	Dec-06	Apr-07	Aug-07	Dec-07
* Total	44	44	41	40	38	37	37	35	40	40	41
Army	50	45	46	43	40	36	36	33	43	42	45
▲ Navy	45	49	43	42	40	43	42	40	44	46	43
Marine Corps	33	37	35	34	34	33	33	31	31	29	33
 Air Force 	37	37	34	34	36	35	33	35	35	36	34



Deployments Longer Than Expected

Percent of Active Duty Members Deployed Since 9-11-01, by Paygrade

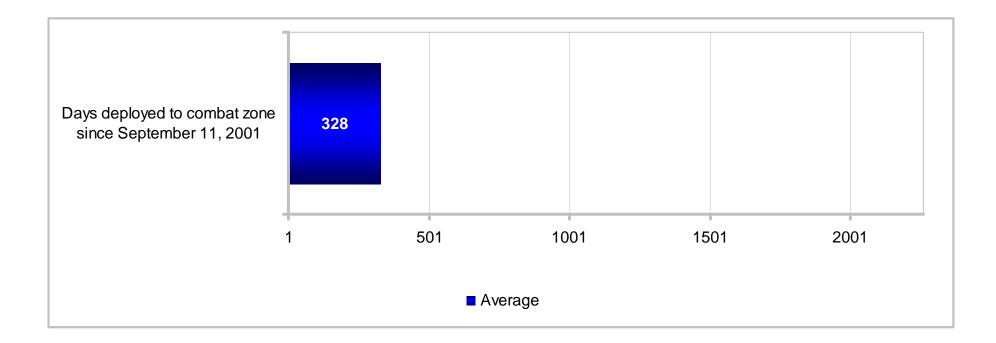


Most recent HIGHER than Most recent LOWER than	Aug-04	Dec-04	Mar-05	Aug-05	Dec-05	Apr-06	Aug-06	Dec-06	Apr-07	Aug-07	Dec-07
* Total	44	44	41	40	38	37	37	35	40	40	41
• E1-E4	44	48	42	36	32	32	32	31	38	35	38
▲ E5-E9	44	43	42	43	43	42	40	38	42	44	43
01-03	43	35	38	36	38	33	36	34	39	38	39
♦ 04-06	34	34	32	31	30	29	29	31	31	34	35



Days Deployed to Combat Zone

Average of Members Deployed to Combat Zone or Imminent Danger/Hostile Fire Area Since 9-11-01



June 2008



Days Deployed to Combat Zone

Average of Members Deployed to Combat Zone or Imminent Danger/Hostile Fire Area Since 9-11-01

KEY: More Than Average Less Than Average	Total	Army	Navy	Marine Corps	Air Force	Enlisted 3 – 5 YOS	Enlisted 6 – 9 YOS	E1 – E4	E5 – E9	01 – 03	04 - 06	Army Enlisted	Army Officers	Navy Enlisted	Navy Officers	Marine Corps Enlisted	Marine Corps Officers	Air Force Enlisted	Air Force Officers
Days deployed to combat zone since September 11, 2001	328	450	203	299	206	319	376	285	351	297	299	456	423	201	215	298	305	206	204

KEY: More Than Average Less Than Average	Total	US (Incl. Territories)	Overseas	On Base	Off Base	Non-Hispanic White	Total Minority	Enlisted	Officer	Male Enlisted	Male Officers	Female Enlisted	Female Officers	Male	Female
Days deployed to combat zone since September 11, 2001	328	331	305	333	325	325	332	330	318	335	323	282	281	333	282



Days Deployed to Combat Zone

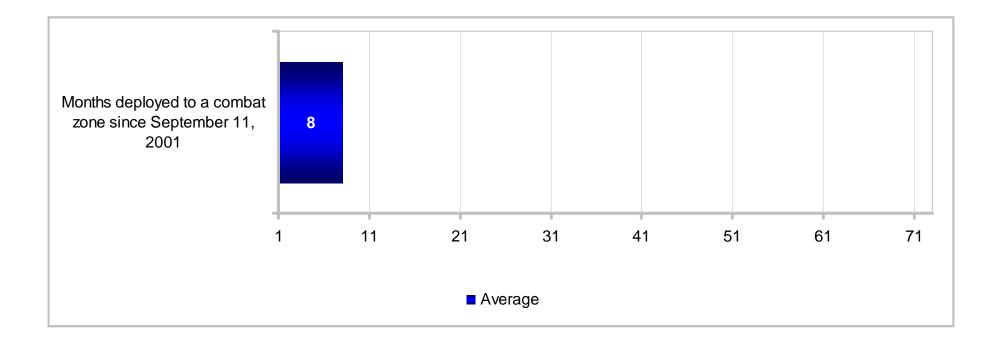
Average of Members Deployed to Combat Zone or Imminent Danger/Hostile Fire Area Since 9-11-01

KEY: More Than Average Less Than Average	Total	Deployed	Not Deployed	Single	Married	Single w/ Child(ren)	Single w/o Child(ren)	Married w/ Child(ren)	Married w/o Child(ren)
Days deployed to combat zone since September 11, 2001	328	356	245	303	340	327	297	345	325



Months Deployed to Combat Zone

Average of Members Deployed to Combat Zone or Imminent Danger/Hostile Fire Area Since 9-11-01



June 2008



Months Deployed to Combat Zone

Average of Members Deployed to Combat Zone or Imminent Danger/Hostile Fire Area Since 9-11-01

KEY: More Than Average Less Than Average	Total	Army	Navy	Marine Corps	Air Force	Enlisted 3 – 5 YOS	Enlisted 6 – 9 YOS	E1 – E4	E5 – E9	01 – 03	04 - 06	Army Enlisted	Army Officers	Navy Enlisted	Navy Officers	Marine Corps Enlisted	Marine Corps Officers	Air Force Enlisted	Air Force Officers
Months deployed to a combat zone since September 11, 2001	8	11	6	8	5	9	9	9	9	8	7	11	10	6	6	8	7	5	5

KEY: More Than Average Less Than Average	Total	US (Incl. Territories)	Overseas	On Base	Off Base	Non-Hispanic White	Total Minority	Enlisted	Officer	Male Enlisted	Male Officers	Female Enlisted	Female Officers	Male	Female
Months deployed to a combat zone since September 11, 2001	8	9	8	9	8	8	9	9	8	9	8	8	8	8	8



Months Deployed to Combat Zone

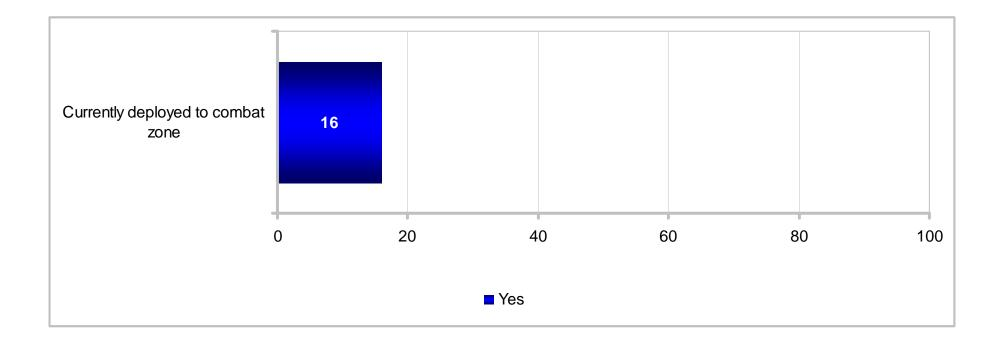
Average of Members Deployed to Combat Zone or Imminent Danger/Hostile Fire Area Since 9-11-01

KEY: More Than Average Less Than Average	Total	Deployed	Not Deployed	Single	Married	Single w/ Child(ren)	Single w/o Child(ren)	Married w/ Child(ren)	Married w/o Child(ren)
Months deployed to a combat zone since September 11, 2001	8	9	8	8	9	8	8	9	8



Currently Deployed to Combat Zone

Percent of Members Deployed to Combat Zone or Imminent Danger/Hostile Fire Area Since 9-11-01





Currently Deployed to Combat Zone

Percent of Members Deployed to Combat Zone or Imminent Danger/Hostile Fire Area Since 9-11-01

KEY: Higher Response of Yes Lower Response of Yes	Total	Army	Navy	Marine Corps	Air Force	Enlisted 3 – 5 YOS	Enlisted 6 – 9 YOS	E1 – E4	E5 – E9	01 – 03	04 – 06	Army Enlisted	Army Officers	Navy Enlisted	Navy Officers	Marine Corps Enlisted	Marine Corps Officers	Air Force Enlisted	Air Force Officers
Currently deployed to combat zone	16	28	6	5	4	15	11	23	12	19	11	29	25	6	8	5	6	3	8

KEY: Higher Response of Yes Lower Response of Yes	Total	US (Incl. Territories)	Overseas	On Base	Off Base	Non-Hispanic White	Total Minority	Enlisted	Officer	Male Enlisted	Male Officers	Female Enlisted	Female Officers	Male	Female
Currently deployed to combat zone	16	16	16	22	13	15	17	16	16	15	15	19	19	15	19



Currently Deployed to Combat Zone

Percent of Members Deployed to Combat Zone or Imminent Danger/Hostile Fire Area Since 9-11-01

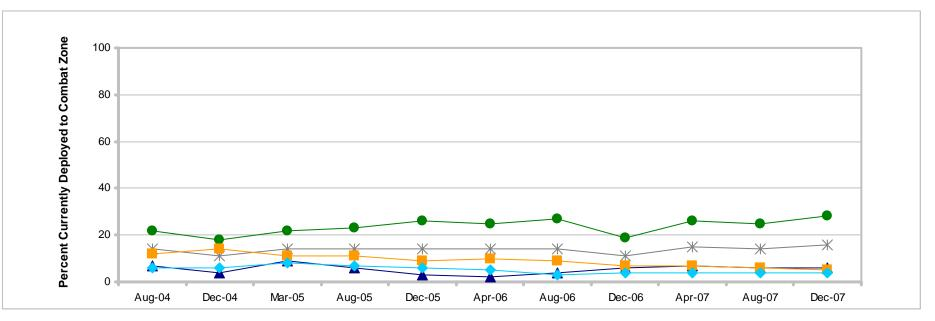
KEY: Higher Response of Yes Lower Response of Yes	Total	Deployed	Not Deployed	Single	Married	Single w/ Child(ren)	Single w/o Child(ren)	Married w/ Child(ren)	Married w/o Child(ren)
Currently deployed to combat zone	16	21	0	19	14	14	20	14	16



Currently Deployed to Combat Zone

Percent of Members Deployed to Combat Zone or Imminent Danger/Hostile Fire Area Since 9-11-01, by

Service

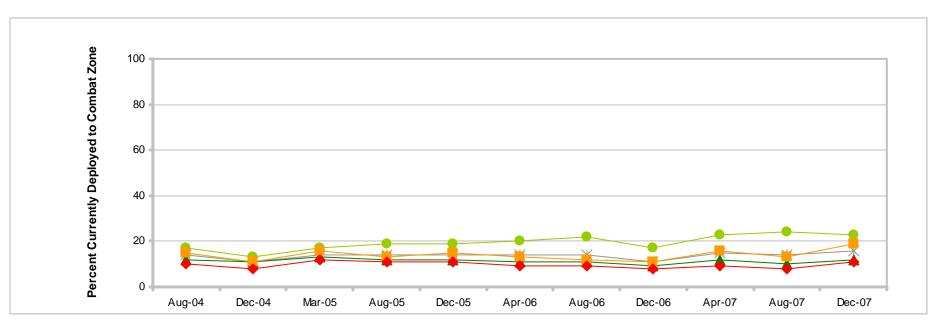


Most recent HIGHER than Most recent LOWER than	Aug-04	Dec-04	Mar-05	Aug-05	Dec-05	Apr-06	Aug-06	Dec-06	Apr-07	Aug-07	Dec-07
* Total	14	11	14	14	14	14	14	11	15	14	16
• Army	22	18	22	23	26	25	27	19	26	25	28
▲ Navy	7	4	9	6	3	2	4	6	7	6	6
Marine Corps	12	14	11	11	9	10	9	7	7	6	5
 Air Force 	6	6	8	7	6	5	3	4	4	4	4



Currently Deployed to Combat Zone

Percent of Members Deployed to Combat Zone or Imminent Danger/Hostile Fire Area Since 9-11-01, by Paygrade

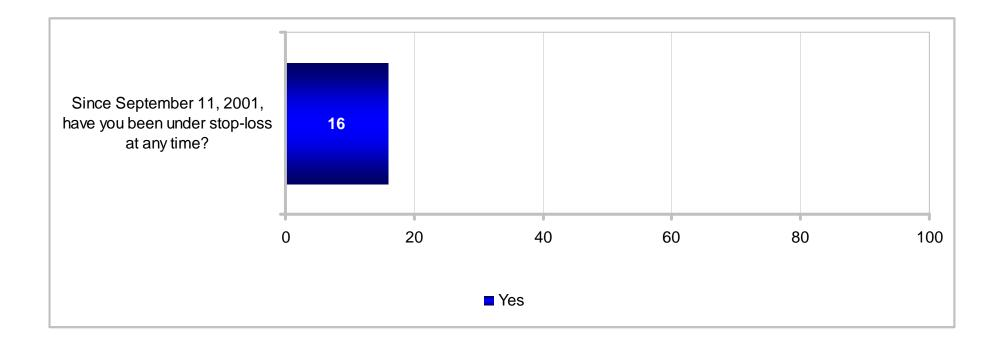


Most recent HIGHER than Most recent LOWER than	Aug-04	Dec-04	Mar-05	Aug-05	Dec-05	Apr-06	Aug-06	Dec-06	Apr-07	Aug-07	Dec-07
* Total	14	11	14	14	14	14	14	11	15	14	16
• E1-E4	17	13	17	19	19	20	22	17	23	24	23
▲ E5-E9	12	11	13	12	12	11	11	9	12	10	12
01-03	15	11	16	13	15	13	12	11	16	13	19
♦ 04-06	10	8	12	11	11	9	9	8	9	8	11



Members Who Have Been Under Stop-Loss

Percent of All Active Duty Members





Members Who Have Been Under Stop-Loss

Percent of All Active Duty Members

KEY: Higher Response of Yes Lower Response of Yes	Total	Army	Navy	Marine Corps	Air Force	Enlisted 3 – 5 YOS	Enlisted 6 – 9 YOS	E1 – E4	E5 – E9	01 – 03	04 – 06	Army Enlisted	Army Officers	Navy Enlisted	Navy Officers	Marine Corps Enlisted	Marine Corps Officers	Air Force Enlisted	Air Force Officers
Since September 11, 2001, have you been under stop-loss at any time?	16	31	2	9	10	11	22	7	22	18	21	30	38	2	4	8	17	9	12

KEY: Higher Response of Yes Lower Response of Yes	Total	US (Incl. Territories)	Overseas	On Base	Off Base	Non-Hispanic White	Total Minority	Enlisted	Officer	Male Enlisted	Male Officers	Female Enlisted	Female Officers	Male	Female
Since September 11, 2001, have you been under stop-loss at any time?	16	15	18	13	18	15	17	15	21	15	21	13	18	16	14

June 2008



Members Who Have Been Under Stop-Loss

Percent of All Active Duty Members

KEY: Higher Response of Yes Lower Response of Yes	Total	Deployed	Not Deployed	Single	Married	Single w/ Child(ren)	Single w/o Child(ren)	Married w/ Child(ren)	Married w/o Child(ren)	
Since September 11, 2001, have you been under stop-loss at any time?	16	20	12	10	20	18	9	22	13	

June 2008

71



BRIEFING OVERVIEW

Slide

•	Introduction	
•	Тетро	11
	– Deployments since September 11, 2001	
	 Impact of deployments 	73
	 Details on OPS/PERSTEMPO 	
•	Military OneSource	200



Concerns While Away During Most Recent Deployment

Spouse's job or education demands	38		32	29	
Managing bills and expenses	29	4	3	28	
Difficulty maintaining emotional connection with spouse/family	35		38	27	7
Your difficulty sleeping	39		36	2	6
Safety of your family in their community	43		33	2	5
Household repairs, yard work, or car maintenance	36		39	2	4
Your feelings of anxiety or depression	33		44	2	23
Technical difficulties communicating with spouse/family	37		41		21
Your feelings of loneliness	41		38		21
Your ability to continue your college education	53		26		21
Serious emotional problems in the family	44		36		20
0%	20%	40%	60%	80%	100%
■ Not a concern ■ Moderate/s	mall extent		∎ La	arge extent	



Concerns While Away During Most Recent Deployment

Marital problem	ns	52		29		19
Managing child care/child schedule	es	54		28		18
Serious health problems in the fam	ily	45		37		17
Increased need for child ca	re	57		2	6	17
Unintended weight gain or los	ss	57		2	27	16
Had to find child care that was not previously needed	ed		64		21	15
Birth or adoption of a chi	ild		84			9
Oth	er		84			9 7
Major financial hardship or bankrupt	су		74		19	6
Loss of income from part-time jo	ob da		84			<mark>11 4</mark>
	0%	20%	40%	60%	80%	100%
■ Not a concern	<mark>⊐</mark> Mode	rate/small exter	nt		Large exter	nt



Concerns While Away During Most Recent Deployment

KEY: Higher Response of N Lower Response of Higher Response of	lot a Concern	Total	Army	Navy	Marine Corps	Air Force	Enlisted 3 – 5 YOS	Enlisted 6 – 9 YOS	E1 – E4	E5 – E9	01 – 03	04 – 06	Army Enlisted	Army Officers	Navy Enlisted	Navy Officers	Marine Corps Enlisted	Marine Corps Officers	Air Force Enlisted	Air Force Officers
Spouse's job or	Not a concern	38	36	35	39	46	37	38	36	37	41	50	35	38	33	43	35	53	44	52
education demands	Large extent	29	33	31	25	22	31	32	32	30	28	18	35	29	33	24	26	19	24	17
Managing bills and	Not a concern	29	29	24	30	34	30	27	30	28	31	30	28	34	24	25	30	35	34	32
expenses	Large extent	28	31	31	24	21	28	32	29	31	19	20	33	20	33	24	26	17	23	17
Difficulty maintaining emotional connection	Not a concern	35	31	32	34	46	37	36	34	36	34	35	31	31	32	31	33	39	48	39
with spouse/family	Large extent	27	33	27	25	16	28	29	31	27	23	20	34	28	28	22	26	15	17	16
Your difficulty	Not a concern	39	30	41	38	54	33	39	29	39	51	59	27	45	37	58	34	62	52	60
sleeping	Large extent	26	34	23	23	14	31	25	35	25	14	11	37	18	25	11	26	9	15	8
Safety of your family in	Not a concern	43	39	40	43	52	46	42	49	39	52	44	39	42	39	48	43	48	53	52
their community	Large extent	25	28	26	20	18	23	29	23	28	15	16	30	21	29	15	22	13	19	11
Household repairs, yard work, or car	Not a concern	36	37	34	45	33	49	37	54	32	30	19	40	27	36	22	47	28	36	20
maintenance	Large extent	24	25	27	18	24	17	25	15	28	23	29	25	28	26	30	17	21	23	26



Concerns While Away During Most Recent Deployment

Percent of Applicable Active Duty Members Deployed Since 9-11-01

KEY: Higher Response of Lover Response of Higher Response of	lot a Concern	Total	Army	Navy	Marine Corps	Air Force	Enlisted 3 – 5 YOS	Enlisted 6 – 9 YOS	E1 – E4	E5 – E9	01 – 03	04 – 06	Army Enlisted	Army Officers	Navy Enlisted	Navy Officers	Marine Corps Enlisted	Marine Corps Officers	Air Force Enlisted	Air Force Officers
Your feelings of	Not a concern	33	27	31	33	47	27	32	25	33	40	45	25	35	29	41	30	49	45	52
anxiety or depression	Large extent	23	29	24	20	12	27	26	31	23	15	11	32	17	26	14	22	9	13	9
Technical difficulties	Not a concern	37	33	35	36	51	37	37	34	38	41	44	32	37	34	39	33	51	52	49
communicating with spouse/family	Large extent	21	26	23	18	12	23	26	25	22	15	10	28	16	25	15	19	8	12	9
Your feelings of	Not a concern	41	35	38	44	54	38	42	36	42	45	50	34	41	37	47	41	58	54	55
loneliness	Large extent	21	26	22	18	11	24	23	28	20	15	8	28	15	24	13	19	8	12	7
Your ability to	Not a concern	53	47	49	65	64	50	50	49	49	67	86	43	67	44	75	63	82	61	76
continue your college education	Large extent	21	26	24	12	11	23	24	24	22	12	6	28	14	27	10	13	4	12	8
Serious emotional	Not a concern	44	38	43	45	59	45	40	42	43	56	52	36	45	41	55	42	60	58	64
problems in the family	Large extent	20	25	20	19	11	21	24	23	21	12	10	27	14	22	12	21	9	11	7



Concerns While Away During Most Recent Deployment

Percent of Applicable Active Duty Members Deployed Since 9-11-01

KEY: Higher Response of I Lower Response of Higher Response of	Not a Concern	Total	Army	Navy	Marine Corps	Air Force	Enlisted 3 – 5 YOS	Enlisted 6 – 9 YOS	E1 – E4	E5 – E9	01 – 03	04 - 06	Army Enlisted	Army Officers	Navy Enlisted	Navy Officers	Marine Corps Enlisted	Marine Corps Officers	Air Force Enlisted	Air Force Officers
Marital problems	Not a concern	52	46	50	54	64	50	48	42	52	60	63	44	54	47	63	51	70	63	66
maritar problems	Large extent	19	23	18	18	12	21	25	28	19	11	8	26	12	20	10	21	7	13	8
Managing child care/	Not a concern	54	53	50	54	60	57	52	51	55	52	52	54	49	50	52	52	62	60	58
child schedules	Large extent	18	21	19	16	14	18	21	24	18	16	13	22	19	20	15	17	9	15	10
Serious health	Not a concern	45	40	43	45	61	45	41	43	44	55	53	38	45	41	52	43	58	60	63
problems in the family	Large extent	17	21	18	18	9	18	19	20	18	11	13	22	14	19	14	19	8	9	9
Increased need for	Not a concern	57	56	56	59	61	57	54	53	58	53	61	57	54	54	61	58	63	60	62
child care	Large extent	17	19	18	12	15	20	20	23	17	15	12	20	15	18	14	13	8	16	11
Unintended weight	Not a concern	57	48	56	61	74	55	54	53	56	66	69	46	57	54	68	58	76	72	78
gain or loss	Large extent	16	21	16	13	8	18	17	19	17	9	6	23	11	17	7	15	4	8	5



Concerns While Away During Most Recent Deployment

Percent of Applicable Active Duty Members Deployed Since 9-11-01

KEY: Higher Response of Lower Response of Higher Response of	Not a Concern	Total	Army	Navy	Marine Corps	Air Force	Enlisted 3 – 5 YOS	Enlisted 6 – 9 YOS	E1 – E4	E5 – E9	01 – 03	04 – 06	Army Enlisted	Army Officers	Navy Enlisted	Navy Officers	Marine Corps Enlisted	Marine Corps Officers	Air Force Enlisted	Air Force Officers
Had to find child care that was not	Not a concern	64	63	63	65	68	62	60	59	64	62	71	62	65	61	70	63	73	68	69
previously needed	Large extent	15	17	14	12	12	16	17	21	14	13	10	18	13	15	11	14	7	12	10
Birth or adoption of a	Not a concern	84	82	82	85	90	83	79	82	83	87	89	81	85	80	90	84	88	90	92
child	Large extent	9	11	10	8	4	10	12	9	9	7	6	11	9	11	5	8	6	4	4
Other	Not a concern	84	81	82	86	91	81	83	78	85	89	93	79	89	80	90	84	95	91	92
Other	Large extent	7	9	7	6	3	9	7	11	6	4	3	10	4	8	4	6	3	4	3
Major financial hardship or	Not a concern	74	71	71	76	84	74	70	71	72	86	85	69	81	68	85	74	88	82	90
bankruptcy	Large extent	6	8	7	6	3	7	9	8	7	2	2	9	2	8	3	7	2	4	1
Loss of income from	Not a concern	84	84	82	86	87	85	80	86	82	92	91	83	89	80	92	84	94	86	92
part-time job	Large extent	4	4	5	4	3	4	6	3	6	1	2	5	2	6	2	5	1	4	1



Concerns While Away During Most Recent Deployment Percent of Applicable Active Duty Members Deployed Since 9-11-01

KEY: Higher Response of N Lower Response of N Higher Response of	lot a Concern	Total	US (Incl. Territories)	Overseas	On Base	Off Base	Non-Hispanic White	Total Minority	Enlisted	Officer	Male Enlisted	Male Officers	Female Enlisted	Female Officers	Male	Female
Spouse's job or education demands	Not a concern	38	38	39	39	38	41	34	37	44	35	43	58	53	37	57
	Large extent	29	29	29	30	29	25	36	31	24	32	24	22	27	30	23
Managing bills and	Not a concern	29	29	30	30	29	30	27	29	31	27	30	39	36	28	39
expenses	Large extent	28	29	26	28	28	25	34	30	20	31	20	24	19	29	23
Difficulty maintaining emotional connection	Not a concern	35	34	38	36	35	35	34	35	34	34	34	42	35	34	41
with spouse/family	Large extent	27	27	27	28	26	26	29	28	23	28	22	24	24	27	24
Your difficulty	Not a concern	39	39	39	33	41	41	35	36	53	36	55	36	43	39	37
sleeping	Large extent	26	26	24	30	24	23	30	28	13	28	13	31	19	25	28
Safety of your family in	Not a concern	43	42	47	48	41	46	38	42	46	39	42	64	77	40	66
their community	Large extent	25	25	23	22	26	20	31	26	17	28	18	15	8	26	13
Household repairs, yard work, or car	Not a concern	36	36	39	47	31	36	36	39	24	36	22	59	41	34	56
maintenance	Large extent	24	24	24	20	27	23	27	24	27	25	29	12	17	26	13



Concerns While Away During Most Recent Deployment Percent of Applicable Active Duty Members Deployed Since 9-11-01

KEY: Higher Response of I Lower Response of Higher Response of	lot e Concern	Total	US (Incl. Territories)	Overseas	On Base	Off Base	Non-Hispanic White	Total Minority	Enlisted	Officer	Male Enlisted	Male Officers	Female Enlisted	Female Officers	Male	Female
Your feelings of	Not a concern	33	33	33	27	35	33	31	31	42	31	43	28	36	33	30
anxiety or depression	Large extent	23	24	22	26	22	21	27	25	14	25	13	30	23	23	29
Technical difficulties communicating with	Not a concern	37	37	39	35	38	38	36	37	41	35	41	46	46	36	46
spouse/family	Large extent	21	21	22	22	21	19	24	23	13	23	13	18	13	22	17
Your feelings of	Not a concern	41	41	40	38	42	42	40	40	47	40	48	37	36	42	37
loneliness	Large extent	21	20	22	25	19	18	25	22	12	22	11	26	19	20	25
Your ability to continue your college	Not a concern	53	54	49	51	54	58	46	49	73	49	72	48	74	53	53
education	Large extent	21	20	22	21	20	17	27	23	11	23	11	23	10	21	21
Serious emotional	Not a concern	44	44	47	42	45	48	38	42	53	42	52	50	58	44	51
problems in the family	Large extent	20	20	20	22	19	17	26	22	12	22	12	21	12	20	19



Concerns While Away During Most Recent Deployment

KEY: Higher Response of I Lover Response of Higher Response of	lot a Concern	Total	US (Incl. Territories)	Overseas	On Base	Off Base	Non-Hispanic White	Total Minority	Enlisted	Officer	Male Enlisted	Male Officers	Female Enlisted	Female Officers	Male	Female
Marital problems	Not a concern	52	52	50	49	53	55	47	50	60	49	61	55	56	52	55
	Large extent	19	19	18	21	18	16	23	21	10	21	9	23	17	19	22
Managing child care/	Not a concern	54	54	51	55	53	55	51	54	53	54	53	53	49	54	52
child schedules	Large extent	18	18	21	16	19	16	22	19	15	19	14	27	26	18	26
Serious health	Not a concern	45	45	49	42	47	48	42	44	52	43	52	52	55	45	52
problems in the family	Large extent	17	17	18	18	17	16	20	18	12	19	12	16	13	18	16
Increased need for	Not a concern	57	58	50	56	58	59	54	57	58	57	58	59	54	57	58
child care	Large extent	17	16	21	17	17	15	20	18	13	18	12	22	30	16	23
Unintended weight	Not a concern	57	57	56	54	58	60	52	55	67	55	68	51	57	58	52
gain or loss	Large extent	16	16	16	17	15	14	19	18	8	17	7	23	15	15	21



Concerns While Away During Most Recent Deployment Percent of Applicable Active Duty Members Deployed Since 9-11-01

KEY: Higher Response of Lower Response of Higher Response of	Not a Concern	Total	US (Incl. Territories)	Overseas	On Base	Off Base	Non-Hispanic White	Total Minority	Enlisted	Officer	Male Enlisted	Male Officers	Female Enlisted	Female Officers	Male	Female
Had to find child care that was not	Not a concern	64	65	57	63	65	67	61	63	68	63	68	65	62	64	65
previously needed	Large extent	15	14	19	16	14	12	17	15	11	15	10	19	25	14	20
Birth or adoption of a	Not a concern	84	84	84	84	84	86	81	83	88	82	87	93	95	83	93
child	Large extent	9	9	8	9	9	8	10	9	7	10	7	1	2	10	1
Other	Not a concern	84	84	81	80	85	86	80	82	91	82	91	84	91	84	85
Other	Large extent	7	7	7	9	6	6	9	8	3	8	3	10	4	7	9
Major financial hardship or	Not a concern	74	74	73	72	75	77	69	72	85	71	84	80	91	73	82
bankruptcy	Large extent	6	6	7	7	6	5	9	7	2	8	2	5	2	7	5
Loss of income from	Not a concern	84	85	84	85	84	88	79	83	91	82	91	90	94	84	91
part-time job	Large extent	4	4	5	5	4	3	7	5	2	5	2	3	1	4	3



Concerns While Away During Most Recent Deployment

KEY: Higher Response of N Lower Response of N Higher Response of	lot a Concern	Total	Deployed	Not Deployed	Single	Married	Single w/ Child(ren)	Single w/o Child(ren)	Married w/ Child(ren)	Married w/o Child(ren)
Spouse's job or	Not a concern	38	35	46	NA	38	NA	NA	39	36
education demands	Large extent	29	33	22	NA	29	NA	NA	29	31
Managing bills and	Not a concern	29	28	32	33	27	30	34	26	28
expenses	Large extent	28	29	27	23	31	29	22	32	28
Difficulty maintaining emotional connection	Not a concern	35	33	40	44	30	36	46	30	30
with spouse/family	Large extent	27	29	22	23	29	31	21	29	30
Your difficulty	Not a concern	39	35	48	38	39	40	38	40	35
sleeping	Large extent	26	29	18	25	26	28	25	24	30
Safety of your family in	Not a concern	43	41	46	64	32	43	68	30	37
their community	Large extent	25	26	22	15	30	23	13	31	25
Household repairs, yard work, or car	Not a concern	36	36	38	58	25	48	60	23	33
maintenance	Large extent	24	25	24	13	30	19	11	33	22



Concerns While Away During Most Recent Deployment

Percent of Applicable Active Duty Members Deployed Since 9-11-01

KEY: Higher Response of I Lower Response of Higher Response of	lot e Concern	Total	Deployed	Not Deployed	Single	Married	Single w/ Child(ren)	Single w/o Child(ren)	Married w/ Child(ren)	Married w/o Child(ren)
Your feelings of	Not a concern	33	30	39	34	32	37	34	33	28
anxiety or depression	Large extent	23	26	18	22	24	22	22	23	26
Technical difficulties communicating with	Not a concern	37	36	42	45	34	37	47	35	31
spouse/family	Large extent	21	23	17	18	23	25	17	22	24
Your feelings of	Not a concern	41	39	47	43	40	44	42	41	38
loneliness	Large extent	21	23	16	22	20	21	22	19	22
Your ability to continue your college	Not a concern	53	51	60	54	53	57	53	54	52
education	Large extent	21	23	16	21	20	21	21	21	19
Serious emotional	Not a concern	44	42	50	54	40	47	56	39	42
problems in the family	Large extent	20	21	17	17	22	26	14	23	19



Concerns While Away During Most Recent Deployment

Percent of Applicable Active Duty Members Deployed Since 9-11-01

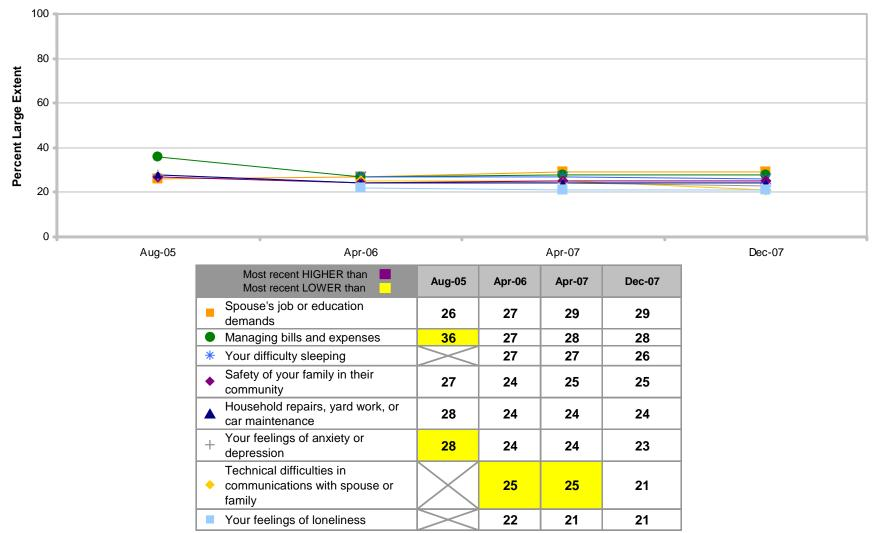
KEY: Higher Response of Lower Response of Higher Response of	Not a Concern	Total	Deployed	Not Deployed	Single	Married	Single w/ Child(ren)	Single w/o Child(ren)	Married w/ Child(ren)	Married w/o Child(ren)
Marital problems	Not a concern	52	50	56	NA	52	NA	NA	51	55
	Large extent	19	21	15	NA	19	NA	NA	19	18
Managing child care/	Not a concern	54	51	60	57	53	57	NA	53	NA
child schedules	Large extent	18	21	14	22	18	22	NA	18	NA
Serious health	Not a concern	45	43	50	50	43	49	50	44	42
problems in the family	Large extent	17	19	14	15	19	16	15	19	18
Increased need for	Not a concern	57	55	62	63	56	63	NA	56	NA
child care	Large extent	17	18	14	17	17	17	NA	17	NA
Unintended weight	Not a concern	57	55	62	59	56	57	59	57	54
gain or loss	Large extent	16	17	12	16	16	16	16	16	18

SOFS-A Dec 07 Q57



Concerns While Away During Most Recent Deployment

Percent of Applicable Active Duty Members Deployed Since 9-11-01



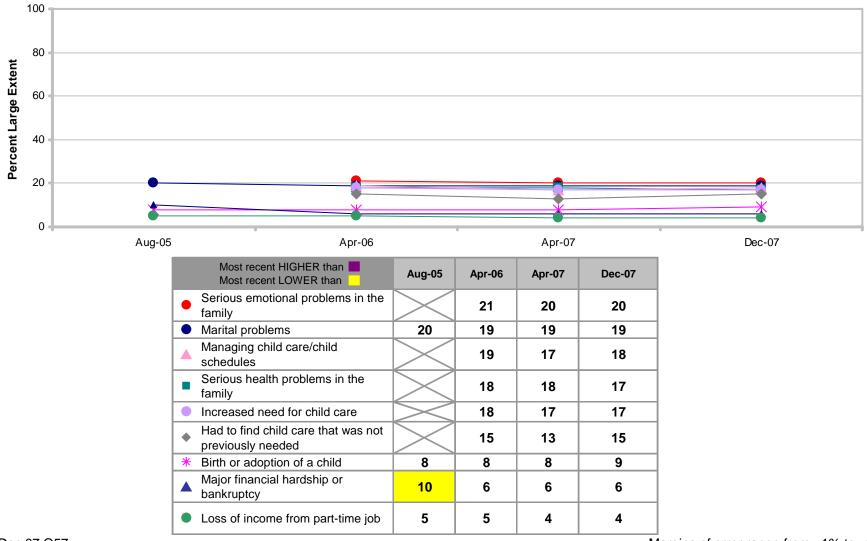
SOFS-A Dec 07 Q57

Margins of error does not exceed ±2%



Concerns While Away During Most Recent Deployment

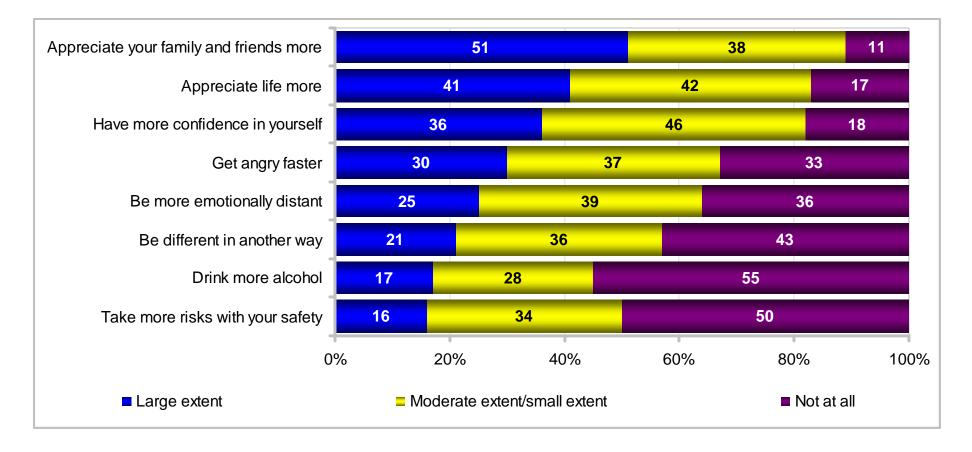
Percent of Applicable Active Duty Members Deployed Since 9-11-01



SOFS-A Dec 07 Q57

Margins of error range from $\pm 1\%$ to $\pm 2\%$







KEY: Higher Response of Lower Response of Higher Response of	Large Extent	Total	Army	Navy	Marine Corps	Air Force	Enlisted 3 – 5 YOS	Enlisted 6 – 9 YOS	E1 – E4	E5 – E9	01 – 03	04 - 06	Army Enlisted	Army Officers	Navy Enlisted	Navy Officers	Marine Corps Enlisted	Marine Corps Officers	Air Force Enlisted	Air Force Officers
Appreciate your family	Large extent	51	56	53	49	41	51	49	51	53	45	45	58	49	54	48	50	40	42	35
and friends more	Not at all	11	10	11	10	14	11	12	12	11	12	11	10	10	12	10	10	9	14	15
Appreciate life more	Large extent	41	48	37	39	34	42	37	41	41	39	39	48	47	37	38	40	37	35	29
Appreciate me more	Not at all	17	14	18	19	20	17	19	18	18	17	14	15	11	19	16	20	13	19	21
Have more confidence	Large extent	36	44	31	38	28	40	31	41	35	31	32	46	36	31	28	39	28	28	28
in yourself	Not at all	18	15	19	17	23	15	19	15	19	21	23	14	17	19	22	16	24	22	26
Cot on any factor	Large extent	30	41	28	29	14	35	33	37	30	19	16	44	27	30	17	31	17	15	10
Get angry faster	Not at all	33	22	33	28	52	26	32	27	33	42	44	20	31	31	45	26	39	51	56
Be more emotionally	Large extent	25	32	24	25	13	28	28	28	25	17	17	34	25	26	17	27	14	14	10
distant	Not at all	36	26	35	36	52	31	38	32	36	40	42	26	29	33	45	35	44	52	53



KEY: Higher Response of Lower Response of Higher Response of	Large Extent	Total	Army	Navy	Marine Corps	Air Force	Enlisted 3 – 5 YOS	Enlisted 6 – 9 YOS	E1 – E4	E5 – E9	01 - 03	04 - 06	Army Enlisted	Army Officers	Navy Enlisted	Navy Officers	Marine Corps Enlisted	Marine Corps Officers	Air Force Enlisted	Air Force Officers
Be different in another	Large extent	21	30	19	20	11	24	23	28	20	12	11	32	17	21	9	22	10	11	7
way	Not at all	43	34	42	44	58	36	45	34	45	49	57	33	43	39	56	42	58	57	63
Drink more alcohol	Large extent	17	22	20	21	5	24	17	24	16	10	6	24	13	22	9	23	6	6	3
Drink more alconor	Not at all	55	48	51	47	75	46	55	45	57	61	72	46	58	48	64	45	63	74	80
Take more risks with	Large extent	16	23	14	15	7	21	16	24	14	10	7	25	14	16	6	16	5	7	5
your safety	Not at all	50	40	51	43	68	39	53	36	53	59	70	38	53	48	68	40	65	66	76



KEY: Higher Response of Lower Response of Higher Response of	Large Extent	Total	US (Incl. Territories)	Overseas	On Base	Off Base	Non-Hispanic White	Total Minority	Enlisted	Officer	Male Enlisted	Male Officers	Female Enlisted	Female Officers	Male	Female
Appreciate your family	Large extent	51	50	53	55	49	47	58	52	44	52	43	57	54	50	56
and friends more	Not at all	11	11	14	11	12	13	9	11	11	12	12	7	9	12	8
Appreciate life more	Large extent	41	40	42	43	40	37	47	41	39	40	39	45	43	40	45
Appreciate life life	Not at all	17	17	17	16	18	20	13	18	15	18	16	13	9	18	12
Have more confidence	Large extent	36	36	38	40	35	33	42	37	31	38	31	32	32	37	32
in yourself	Not at all	18	18	20	16	19	20	15	17	21	18	21	16	20	18	17
Got angry factor	Large extent	30	30	27	35	28	29	31	32	19	32	18	32	23	30	30
Get angry faster	Not at all	33	32	34	26	35	34	31	31	42	30	42	37	43	32	38
Be more emotionally	Large extent	25	25	23	27	24	24	26	26	18	26	17	28	22	25	27
distant	Not at all	36	36	36	31	38	36	35	35	41	34	41	38	36	36	37



KEY: Higher Response of Lower Response of Higher Response of	Large Extent	Total	US (Incl. Territories)	Overseas	On Base	Off Base	Non-Hispanic White	Total Minority	Enlisted	Officer	Male Enlisted	Male Officers	Female Enlisted	Female Officers	Male	Female
Be different in another	Large extent	21	21	19	25	19	19	25	23	12	23	11	23	19	21	22
way	Not at all	43	43	43	39	45	45	39	41	53	41	55	39	33	44	38
Drink more alcohol	Large extent	17	18	14	21	16	17	18	19	9	20	9	14	9	18	13
	Not at all	55	55	56	49	57	54	56	53	65	51	66	64	63	54	64
Take more risks with	Large extent	16	16	13	21	14	16	17	17	9	18	9	11	10	17	11
your safety	Not at all	50	50	50	43	53	51	48	47	64	46	64	55	64	49	57



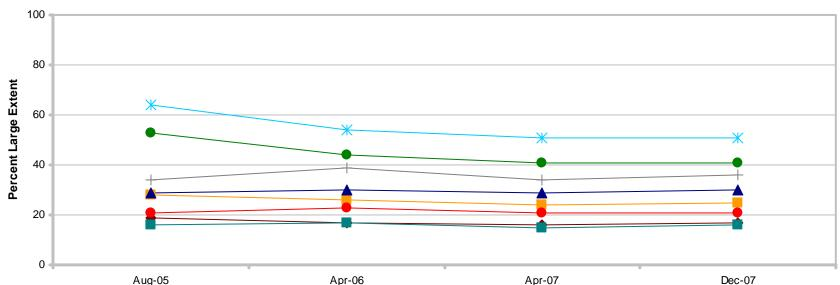
KEY: Higher Response of Lower Response of Higher Response of	Large Extent	Total	Deployed	Not Deployed	Single	Married	Single w/ Child(ren)	Single w/o Child(ren)	Married w/ Child(ren)	Married w/o Child(ren)
Appreciate your family	Large extent	51	51	NA	46	53	51	46	53	53
and friends more	Not at all	11	11	NA	16	9	12	17	9	10
Appreciate life more	Large extent	41	41	NA	37	42	42	37	41	45
Appreciate me more	Not at all	17	17	NA	21	15	17	22	15	15
Have more confidence	Large extent	36	36	NA	38	35	39	38	34	36
in yourself	Not at all	18	18	NA	18	18	20	17	20	14
Cot operty factor	Large extent	30	30	NA	30	30	27	30	28	35
Get angry faster	Not at all	33	33	NA	36	31	39	35	32	28
Be more emotionally	Large extent	25	25	NA	26	24	32	25	23	27
distant	Not at all	36	36	NA	36	35	37	36	37	31



KEY: Higher Response of Lower Response of Higher Response of	Large Extent	Total	Deployed	Not Deployed	Single	Married	Single w/ Child(ren)	Single w/o Child(ren)	Married w/ Child(ren)	Married w/o Child(ren)
Be different in another	Large extent	21	21	NA	23	20	20	24	19	23
way	Not at all	43	43	NA	40	45	41	39	46	42
Drink more alcohol	Large extent	17	17	NA	23	15	17	24	13	19
	Not at all	55	55	NA	50	57	55	50	61	49
Take more risks with	Large extent	16	16	NA	20	14	11	22	13	17
your safety	Not at all	50	50	NA	43	53	52	42	56	46



Emotional/Behavioral Changes After Deployment Percent of Members Deployed Since 9-11-01, but Not Currently Deployed



7101 00		nipi or		
Most recent HIGHER than Most recent LOWER than	Aug-05	Apr-06	Apr-07	Dec-07
Appreciate your family and friends more	64	54	51	51
Appreciate life more	53	44	41	41
Have more confidence in yourself	34	39	34	36
Get angry faster	29	30	29	30
Be more emotionally distant	28	26	24	25
Be different in another way	21	23	21	21
Drink more alcohol	19	17	16	17
Take more risks with your safety	16	17	15	16
	Most recent HIGHER than Most recent LOWER thanAppreciate your family and friends moreAppreciate life moreHave more confidence in yourselfGet angry fasterBe more emotionally distantBe different in another wayDrink more alcohol	Most recent HIGHER than Most recent LOWER thanAug-05Appreciate your family and friends more64Appreciate life more53Have more confidence in yourself34Get angry faster29Be more emotionally distant28Be different in another way21Drink more alcohol19	Most recent HIGHER than Most recent LOWER thanAug-05Apr-06Appreciate your family and friends more6454Appreciate life more5344Have more confidence in yourself3439Get angry faster2930Be more emotionally distant2826Be different in another way2123Drink more alcohol1917	Most recent HIGHER than Most recent LOWER thanAug-05Apr-06Apr-07Appreciate your family and friends more645451Appreciate life more534441Have more confidence in yourself343934Get angry faster293029Be more emotionally distant282624Be different in another way212321Drink more alcohol191716

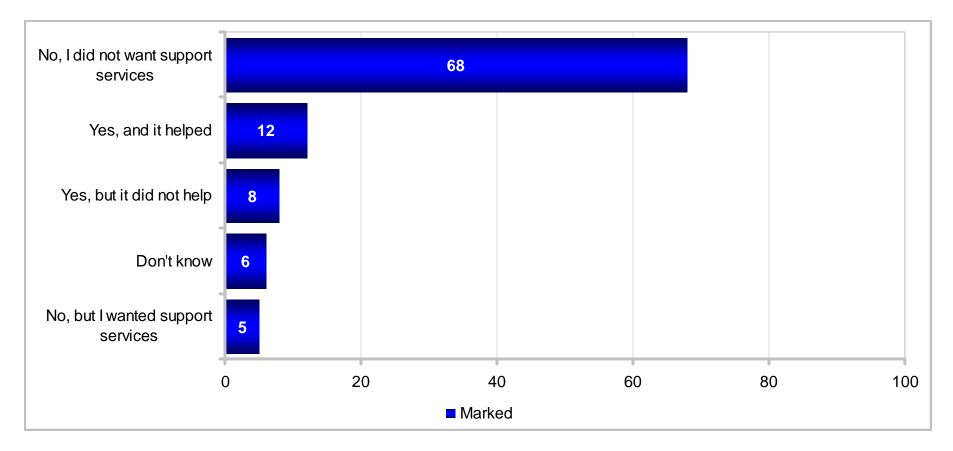
SOFS-A Dec 07 Q58

Margins of error range from ±2% to ±3%



Received Support Services After Returning Home

Percent of Members Deployed Since 9-11-01, but Not Currently Deployed





Received Support Services After Returning Home Percent of Members Deployed Since 9-11-01, but Not Currently Deployed

KEY: More Likely To Mark Less Likely To Mark	Total	Army	Navy	Marine Corps	Air Force	Enlisted 3 – 5 YOS	Enlisted 6 – 9 YOS	E1 – E4	E5 – E9	01 - 03	04 - 06	Army Enlisted	Army Officers	Navy Enlisted	Navy Officers	Marine Corps Enlisted	Marine Corps Officers	Air Force Enlisted	Air Force Officers
No, I did not want support services	68	63	69	69	75	65	61	62	68	79	83	61	74	66	82	67	83	74	84
Yes, and it helped	12	14	10	11	12	13	13	13	12	11	9	14	14	11	9	11	9	13	7
Yes, but it did not help	8	10	6	9	6	8	12	10	8	5	4	11	6	7	3	10	3	6	5
Don't know	6	6	9	6	5	7	6	10	6	3	2	6	2	11	4	6	3	5	3
No, but I wanted support services	5	7	6	6	2	6	8	6	6	2	3	8	4	6	2	7	2	2	2



Received Support Services After Returning Home Percent of Members Deployed Since 9-11-01, but Not Currently Deployed

KEY: More Likely To Mark Less Likely To Mark	Total	US (Incl. Territories)	Overseas	On Base	Off Base	Non-Hispanic White	Total Minority	Enlisted	Officer	Male Enlisted	Male Officers	Female Enlisted	Female Officers	Male	Female
No, I did not want support services	68	68	69	67	69	73	60	66	79	66	80	62	73	69	64
Yes, and it helped	12	12	14	10	13	11	15	12	10	12	10	16	13	12	15
Yes, but it did not help	8	8	7	9	8	8	8	9	5	9	5	8	6	8	7
Don't know	6	7	6	8	6	5	9	7	3	7	3	8	3	6	7
No, but I wanted support services	5	5	5	7	5	4	8	6	3	6	2	6	5	5	6

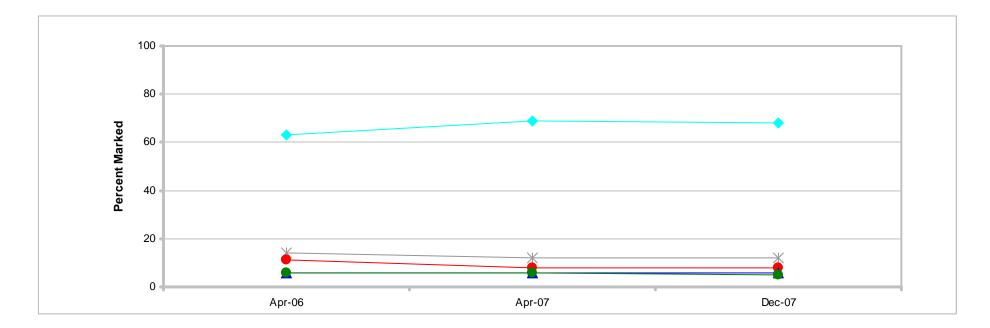


Received Support Services After Returning Home Percent of Members Deployed Since 9-11-01, but Not Currently Deployed

KEY: More Likely To Mark Less Likely To Mark	Total	Deployed	Not Deployed	Single	Married	Single w/ Child(ren)	Single w/o Child(ren)	Married w/ Child(ren)	Married w/o Child(ren)
No, I did not want support services	68	68	NA	69	68	58	71	67	68
Yes, and it helped	12	12	NA	12	12	17	11	13	10
Yes, but it did not help	8	8	NA	7	9	10	7	8	9
Don't know	6	6	NA	7	6	5	8	5	7
No, but I wanted support services	5	5	NA	5	6	9	4	6	5



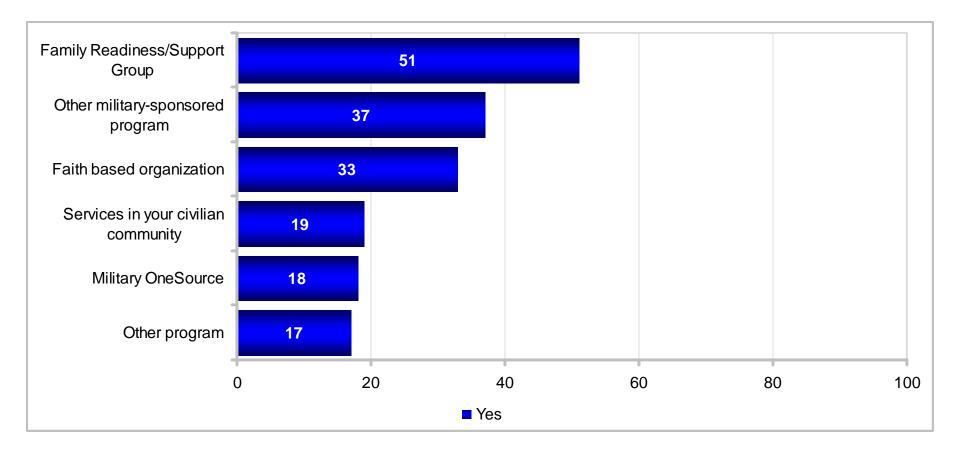
Received Support Services After Returning Home Percent of Members Deployed Since 9-11-01, but Not Currently Deployed



Most recent HIGHER than Most recent LOWER than	Apr-06	Apr-07	Dec-07
 No, I did not want support services 	63	69	68
* Yes, and it helped	14	12	12
Yes, but it did not help	11	8	8
▲ Don't know	6	6	6
No, but I wanted support services	6	6	5



Sources of Reunion and Reintegration Support Services





Sources of Reunion and Reintegration Support Services

KEY: Higher Response of Yes Lower Response of Yes	Total	Army	Navy	Marine Corps	Air Force	Enlisted 3 – 5 YOS	Enlisted 6 – 9 YOS	E1 – E4	E5 – E9	01 - 03	04 - 06	Army Enlisted	Army Officers	Navy Enlisted	Navy Officers	Marine Corps Enlisted	Marine Corps Officers	Air Force Enlisted	Air Force Officers
Family Readiness/Support Group	51	51	49	26	68	45	49	42	54	71	53	50	61	48	56	23	65	67	74
Other military-sponsored program	37	49	29	27	26	35	37	39	36	30	43	50	40	28	29	25	41	27	23
Faith based organization	33	39	20	21	42	28	32	32	32	43	35	38	41	19	24	19	40	40	53
Services in your civilian community	19	27	11	13	15	16	24	16	21	21	14	27	23	12	5	13	15	15	17
Military OneSource	18	27	8	10	12	13	22	17	18	17	13	28	22	8	5	9	16	12	13
Other program	17	22	13	9	13	9	26	16	19	8	12	24	10	14	8	9	15	13	9



Sources of Reunion and Reintegration Support Services

KEY: Higher Response of Yes Lower Response of Yes	Total	US (Incl. Territories)	Overseas	On Base	Off Base	Non-Hispanic White	Total Minority	Enlisted	Officer	Male Enlisted	Male Officers	Female Enlisted	Female Officers	Male	Female
Family Readiness/Support Group	51	49	64	47	52	50	52	49	63	49	62	48	NR	51	51
Other military-sponsored program	37	35	46	38	36	37	36	37	35	39	37	21	NR	39	21
Faith based organization	33	32	38	36	32	29	38	32	40	30	40	44	NR	31	44
Services in your civilian community	19	19	19	23	17	18	21	19	18	20	15	17	NR	19	19
Military OneSource	18	18	15	20	17	17	18	18	16	18	14	17	NR	17	20
Other program	17	17	15	22	14	14	20	17	10	18	9	9	NR	17	11



Sources of Reunion and Reintegration Support Services

KEY: Higher Response of Yes Lower Response of Yes	Total	Deployed	Not Deployed	Single	Married	Single w/ Child(ren)	Single w/o Child(ren)	Married w/ Child(ren)	Married w/o Child(ren)
Family Readiness/Support Group	51	51	NA	49	52	60	46	55	42
Other military-sponsored program	37	37	NA	36	37	NR	32	34	45
Faith based organization	33	33	NA	32	33	27	34	34	31
Services in your civilian community	19	19	NA	19	19	22	18	20	18
Military OneSource	18	18	NA	14	19	14	15	18	21
Other program	17	17	NA	18	16	14	19	16	16



Talked to Anyone Regarding Impact of Deployment

Percent of Members Deployed Since 9-11-01, Received Support Services After Returning Home, but Not Currently Deployed

Coping with stress	32	23		39	5
Marital issues	31	19		13	7
Parent/child communication	31	14	5	0	4
Deployment and reunion	30	17	4	9	5
Familyissues	29	21		46	4
Problem solving	27	16	54		4
Financial management	26	11	58		5
Dealing with family separations	25	16	54		5
Crisis situations	22	15	58		6
Grief and loss	21	16	56		6
0%	20%	40%	60%	80%	100%
Yes, and it helped me			Yes, but it did not he	elp me	
No, and I did not want to t	alk to anyone		No, but I wanted to	talk to someone	



Talked to Anyone Regarding Impact of Deployment

Percent of Members Deployed Since 9-11-01, Received Support Services After Returning Home, but Not

Marine Corps Enlisted Marine Corps Officers **KEY**: **9 YOS** 5 YOS Force Enlisted Air Force Officers **Higher Response of Yes Army Enlisted Army Officers** Navy Enlisted Navy Officers Marine Corps Т Lower Response of Yes Enlisted 3 Air Force Enlisted - 06 ö Щ Army Total Navy Т Т Air Ξ 3 Coping with stress Family issues Marital issues **Deployment and reunion** Parent/child communication NR NR NR 41 NR **Problem solving** 33 51 Dealing with family separations **Crisis situations Financial management** 36 49 33 43 20 Grief and loss 41 34 31 19

Currently Deployed



Talked to Anyone Regarding Impact of Deployment

Percent of Members Deployed Since 9-11-01, Received Support Services After Returning Home, but Not

KEY: Higher Response of Yes Lower Response of Yes	Total	US (Incl. Territories)	Overseas	On Base	Off Base	Non-Hispanic White	Total Minority	Enlisted	Officer	Male Enlisted	Male Officers	Female Enlisted	Female Officers	Male	Female
Coping with stress	55	55	53	63	52	56	54	57	45	55	43	68	NR	54	66
Family issues	50	50	53	54	48	50	50	51	41	51	39	55	NR	49	55
Marital issues	50	49	61	59	48	52	48	53	39	52	37	NR	NR	50	NR
Deployment and reunion	46	46	49	46	46	46	47	46	45	46	47	49	NR	46	46
Parent/child communication	46	44	58	46	45	45	46	47	39	47	37	NR	NR	45	50
Problem solving	43	42	44	51	39	42	43	44	33	44	31	41	NR	43	41
Dealing with family separations	41	40	48	39	42	42	40	42	38	41	39	42	NR	41	40
Crisis situations	37	36	45	40	36	36	39	38	27	39	28	32	NR	38	31
Financial management	37	36	47	42	35	34	42	39	24	40	22	34	NR	38	34
Grief and loss	37	37	39	37	38	37	38	39	28	39	28	40	NR	37	38

Currently Deployed



Talked to Anyone Regarding Impact of Deployment

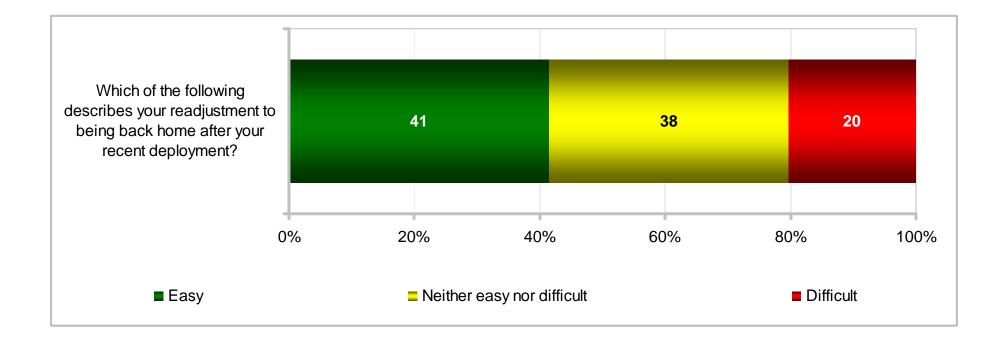
Percent of Members Deployed Since 9-11-01, Received Support Services After Returning Home, but Not

KEY: Higher Response of Yes Lower Response of Yes	Total	Deployed	Not Deployed	Single	Married	Single w/ Child(ren)	Single w/o Child(ren)	Married w/ Child(ren)	Married w/o Child(ren)
Coping with stress	55	55	NA	53	57	NR	54	56	57
Family issues	50	50	NA	42	54	57	38	55	51
Marital issues	50	50	NA	NA	50	NA	NA	51	49
Deployment and reunion	46	46	NA	35	52	NR	31	52	52
Parent/child communication	46	46	NA	NR	45	NR	NA	45	NA
Problem solving	43	43	NA	39	44	NR	37	43	48
Dealing with family separations	41	41	NA	30	47	NR	24	48	42
Crisis situations	37	37	NA	35	38	NR	33	37	41
Financial management	37	37	NA	36	38	NR	33	38	38
Grief and loss	37	37	NA	34	39	NR	33	37	44

Currently Deployed



Degree of Difficulty in Readjusting to Return Home Percent of Members Deployed Since 9-11-01, but Not Currently Deployed





Degree of Difficulty in Readjusting to Return Home Percent of Members Deployed Since 9-11-01, but Not Currently Deployed

KEY: Higher Respons Lower Respons Higher Response	e of Easy	Total	Army	Navy	Marine Corps	Air Force	Enlisted 3 – 5 YOS	Enlisted 6 – 9 YOS	E1 – E4	E5 – E9	01 – 03	04 – 06	Army Enlisted	Army Officers	Navy Enlisted	Navy Officers	Marine Corps Enlisted	Marine Corps Officers	Air Force Enlisted	Air Force Officers
Which of the following describes your	Easy	41	33	44	41	53	38	38	38	41	50	51	31	41	42	53	39	52	52	57
readjustment to being back home after your recent deployment?	Difficult	20	29	17	17	12	21	24	20	23	12	13	31	17	18	12	18	10	13	10

KEY: Higher Respons Lower Rospons Higher Response	e of Easy	Total	US (Incl. Territories)	Overseas	On Base	Off Base	Non-Hispanic White	Total Minority	Enlisted	Officer	Male Enlisted	Male Officers	Female Enlisted	Female Officers	Male	Female	
Which of the following describes your readjustment to being	Easy	41	42	39	38	43	42	40	40	49	40	50	39	43	42	40	
back home after your recent deployment?	Difficult	20	20	21	22	19	19	22	22	13	21	13	30	15	20	27	



Degree of Difficulty in Readjusting to Return Home Percent of Members Deployed Since 9-11-01, but Not Currently Deployed

KEY: Higher Respons Lower Hogens Higher Response	e of Easy	Total	Deployed	Not Deployed	Single	Married	Single w/ Child(ren)	Single w/o Child(ren)	Married w/ Child(ren)	Married w/o Child(ren)
Which of the following describes your	Easy	41	41	NA	41	42	35	42	42	41
readjustment to being back home after your recent deployment?	Difficult	20	20	NA	18	21	23	17	22	20



Degree of Difficulty in Readjusting to Return Home Percent of Members Deployed Since 9-11-01, but Not Currently Deployed, by Service

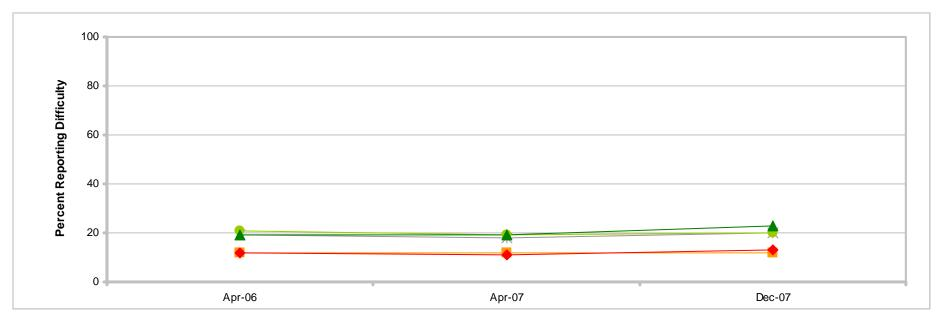
hprof hprof

Most recent HIGHER than Most recent LOWER than	Apr-06	Apr-07	Dec-07
* Total	19	18	20
Army	26	25	29
▲ Navy	14	15	17
Marine Corps	17	16	17
 Air Force 	13	12	12



Degree of Difficulty in Readjusting to Return Home

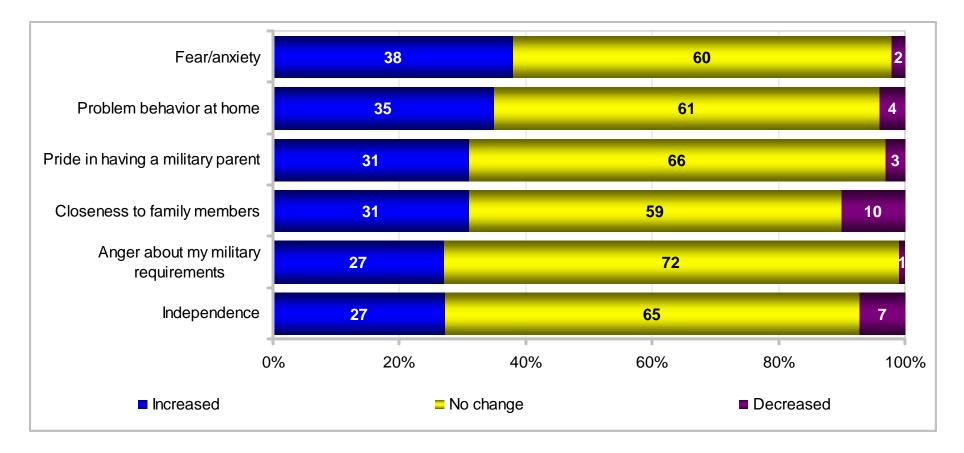
Percent of Members Deployed Since 9-11-01, but Not Currently Deployed, by Paygrade



Most recent HIGHER than Most recent LOWER than	Apr-06	Apr-07	Dec-07
* Total	19	18	20
• E1-E4	21	19	20
▲ E5-E9	19	19	23
01-03	12	12	12
♦ 04-06	12	11	13

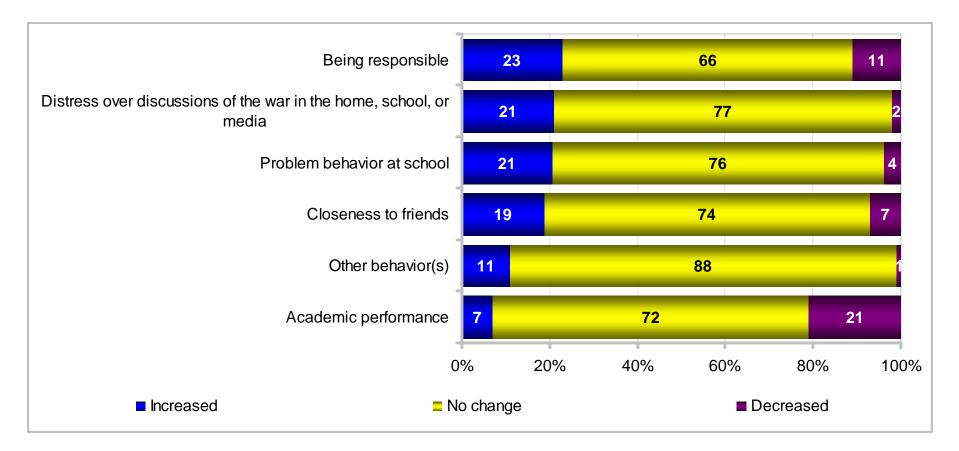


Children's Emotional/Behavioral Changes in Response to Deployment Percent of Members Deployed at Least Once Since 9-11-01 With Children Under 22 Years Old





Children's Emotional/Behavioral Changes in Response to Deployment Percent of Members Deployed at Least Once Since 9-11-01 With Children Under 22 Years Old



115



KEY: Higher Response of Lower Response of Higher Response of	of Increased	Total	Army	Navy	Marine Corps	Air Force	Enlisted 3 – 5 YOS	Enlisted 6 – 9 YOS	E1 – E4	E5 – E9	01 – 03	04 - 06	Army Enlisted	Army Officers	Navy Enlisted	Navy Officers	Marine Corps Enlisted	Marine Corps Officers	Air Force Enlisted	Air Force Officers
Fear/anxiety	Increased	38	44	34	33	33	27	33	33	37	39	48	43	49	32	38	31	41	31	42
T callalinety	Decreased	2	2	3	1	0	2	2	3	2	1	1	2	2	4	1	2	1	1	0
Problem behavior at	Increased	35	39	34	29	29	31	36	32	35	31	35	39	39	35	31	29	29	29	29
home	Decreased	4	5	5	4	3	3	5	5	5	3	2	5	3	5	4	4	2	4	2
Pride in having a	Increased	31	34	29	33	27	23	26	26	31	23	40	34	33	28	29	31	40	25	34
military parent	Decreased	3	4	3	3	2	3	4	4	3	4	1	4	3	3	3	3	1	2	1
Closeness to family	Increased	31	34	29	34	27	27	34	29	32	28	30	35	31	30	27	34	33	27	25
members	Decreased	10	12	10	6	7	8	11	14	10	8	9	13	12	10	10	7	4	8	7
Anger about my	Increased	27	35	24	20	20	22	27	27	27	28	26	34	38	25	23	20	21	20	20
military requirements	Decreased	1	1	1	1	0	0	1	0	1	0	1	1	1	1	0	1	0	0	0



KEY: Higher Response o Lower Response o Higher Response o	f Increased	Total	Army	Navy	Marine Corps	Air Force	Enlisted 3 – 5 YOS	Enlisted 6 – 9 YOS	E1 – E4	E5 – E9	01 – 03	04 - 06	Army Enlisted	Army Officers	Navy Enlisted	Navy Officers	Marine Corps Enlisted	Marine Corps Officers	Air Force Enlisted	Air Force Officers
Independence	Increased	27	32	26	26	21	23	26	25	28	21	26	33	28	25	26	27	23	22	19
macpenaenee	Decreased	7	8	7	7	6	7	10	10	7	7	6	8	9	7	6	7	4	7	6
Being responsible	Increased	23	25	23	20	20	17	17	18	24	19	26	26	23	24	21	19	25	19	22
being responsible	Decreased	11	13	11	9	9	8	10	11	12	8	8	14	12	12	9	10	6	10	7
Distress over discussions of the war	Increased	21	27	16	15	17	13	14	19	20	21	27	27	30	14	20	13	22	16	22
in the home, school, or media	Decreased	2	2	2	1	1	1	3	2	2	1	1	2	2	3	1	1	1	1	1
Problem behavior at	Increased	21	25	18	18	17	14	21	17	22	16	17	25	23	19	15	19	14	18	14
school	Decreased	4	5	4	4	2	2	4	6	4	2	2	5	3	4	3	4	2	2	1
Closeness to friends	Increased	19	24	17	19	13	12	15	15	20	18	20	24	24	17	18	19	18	13	14
	Decreased	7	9	6	4	6	6	8	10	7	5	5	9	7	6	5	4	5	6	4



KEY: Higher Response Lower Response Higher Response	of Increased of Increased	Total	Army	Navy	Marine Corps	Air Force	Enlisted 3 – 5 YOS	Enlisted 6 – 9 YOS	E1 – E4	E5 – E9	01 - 03	04 – 06	Army Enlisted	Army Officers	Navy Enlisted	Navy Officers	Marine Corps Enlisted	Marine Corps Officers	Air Force Enlisted	Air Force Officers
Other behavior(a)	Increased	11	15	10	8	7	10	12	16	10	12	9	15	14	11	9	9	6	7	6
Other behavior(s)	Decreased	1	1	1	1	1	1	1	2	1	1	0	1	0	1	0	1	0	1	1
Academic	Increased	7	8	7	6	4	7	7	7	7	4	4	9	6	8	4	7	3	5	1
performance	Decreased	21	25	19	17	17	12	18	16	22	20	20	26	25	18	23	18	13	16	19



KEY: Higher Response Lower Response Higher Response o	of Increased of Increased	Total	US (Incl. Territories)	Overseas	On Base	Off Base	Non-Hispanic White	Total Minority	Enlisted	Officer	Male Enlisted	Male Officers	Female Enlisted	Female Officers	Male	Female
Fear/anxiety	Increased	38	38	42	38	38	40	35	36	44	35	43	50	65	37	53
Гсагланисту	Decreased	2	2	2	3	2	1	3	2	1	2	1	2	0	2	2
Problem behavior at	Increased	35	34	36	38	34	35	33	35	34	35	34	35	31	35	34
home	Decreased	4	5	3	4	4	4	5	5	3	5	3	7	4	4	6
Pride in having a	Increased	31	32	26	30	31	32	30	30	33	31	33	29	33	31	30
military parent	Decreased	3	3	4	5	3	3	4	3	2	3	2	5	6	3	5
Closeness to family	Increased	31	31	33	33	31	29	35	32	29	31	28	40	43	30	41
members	Decreased	10	10	12	11	10	10	10	10	9	10	9	13	15	10	14
Anger about my	Increased	27	27	33	31	26	28	26	27	29	27	28	29	44	27	32
military requirements	Decreased	1	1	0	0	1	1	1	1	0	1	0	0	0	1	0



KEY: Higher Response o Lower Response o Higher Response o	fincreased	Total	US (Incl. Territories)	Overseas	On Base	Off Base	Non-Hispanic White	Total Minority	Enlisted	Officer	Male Enlisted	Male Officers	Female Enlisted	Female Officers	Male	Female
Independence	Increased	27	27	28	29	27	24	31	28	25	27	24	32	31	27	32
inacpendence	Decreased	7	7	8	8	7	7	8	8	7	7	7	13	9	7	12
Being responsible	Increased	23	23	22	22	23	20	27	23	23	22	22	31	30	22	30
Dening responsible	Decreased	11	11	12	12	11	11	12	12	10	11	10	16	9	11	15
Distress over discussions of the war	Increased	21	21	23	23	20	20	22	20	25	19	24	25	40	20	27
in the home, school, or media	Decreased	2	2	1	2	2	1	3	2	1	2	1	2	0	2	2
Problem behavior at	Increased	21	21	20	21	21	19	23	21	18	21	18	28	27	20	28
school	Decreased	4	4	2	4	4	3	5	4	2	4	2	5	3	4	5
Closeness to friends	Increased	19	19	19	20	19	17	23	19	20	19	19	26	35	19	28
CIUSEIIESS IO MEIIUS	Decreased	7	6	10	10	6	7	7	7	6	7	6	10	4	7	9



Children's Emotional/Behavioral Changes in Response to Deployment Percent of Members Deployed at Least Once Since 9-11-01 With Children Under 22 Years Old

KEY: Higher Response Lover Response Higher Response	of Increased of Increased	Total	US (Incl. Territories)	Overseas	On Base	Off Base	Non-Hispanic White	Total Minority	Enlisted	Officer	Male Enlisted	Male Officers	Female Enlisted	Female Officers	Male	Female
Other behavior(s)	Increased	11	10	16	14	10	9	14	11	10	11	9	17	25	10	19
	Decreased	1	1	1	1	1	1	1	1	0	1	0	1	0	1	1
Academic	Increased	7	6	9	8	6	5	9	7	4	7	4	10	6	6	9
performance	Decreased	21	21	21	22	21	21	22	21	22	21	21	25	31	21	26



KEY: Higher Response of Lower Response of Higher Response of	of Increased	Total	Deployed	Not Deployed	Single	Married	Single w/ Child(ren)	Single w/o Child(ren)	Married w/ Child(ren)	Married w/o Child(ren)
Fear/anxiety	Increased	38	38	39	38	38	38	NA	38	NA
Feal/allklety	Decreased	2	2	1	3	2	3	NA	2	NA
Problem behavior at	Increased	35	36	32	34	35	34	NA	35	NA
home	Decreased	4	5	3	5	4	5	NA	4	NA
Pride in having a	Increased	31	32	29	24	32	24	NA	32	NA
military parent	Decreased	3	3	3	4	3	4	NA	3	NA
Closeness to family	Increased	31	32	29	29	31	29	NA	31	NA
members	Decreased	10	11	9	10	10	10	NA	10	NA
Anger about my	Increased	27	29	24	30	27	30	NA	27	NA
military requirements	Decreased	1	1	1	1	1	1	NA	1	NA



KEY: Higher Response o Lower Response o Higher Response o	fIncreased	Total	Deployed	Not Deployed	Single	Married	Single w/ Child(ren)	Single w/o Child(ren)	Married w/ Child(ren)	Married w/o Child(ren)
Independence	Increased	27	30	22	26	27	26	NA	27	NA
macpenaenee	Decreased	7	8	6	7	7	7	NA	7	NA
Being responsible	Increased	23	24	22	24	23	24	NA	23	NA
Deilig responsible	Decreased	11	13	9	9	12	9	NA	12	NA
Distress over discussions of the war	Increased	21	21	21	20	21	20	NA	21	NA
in the home, school, or media	Decreased	2	2	0	1	2	1	NA	2	NA
Problem behavior at	Increased	21	22	18	25	20	25	NA	20	NA
school	Decreased	4	4	2	5	4	5	NA	4	NA
Closeness to friends	Increased	19	20	18	23	19	23	NA	19	NA
CIUSEIIESS IO ITIEIIUS	Decreased	7	7	7	6	7	6	NA	7	NA

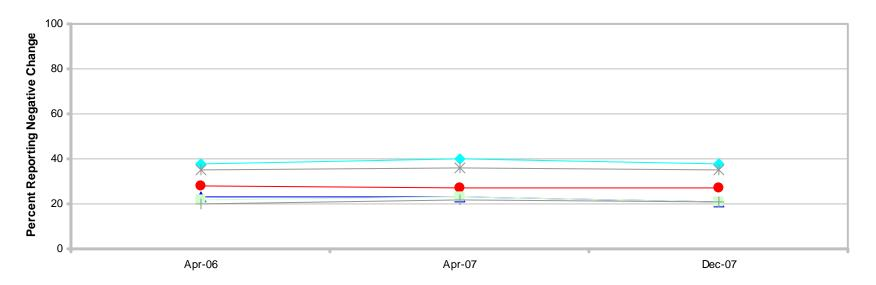


KEY: Higher Response Lower Response Higher Response o	of Increased	Total	Deployed	Not Deployed	Single	Married	Single w/ Child(ren)	Single w/o Child(ren)	Married w/ Child(ren)	Married w/o Child(ren)
Other behavior(s)	Increased	11	12	9	14	11	14	NA	11	NA
	Decreased	1	1	0	0	1	0	NA	1	NA
Academic	Increased	7	8	5	8	6	8	NA	6	NA
performance	Decreased	21	22	20	22	21	22	NA	21	NA



Children's Negative Changes in Response to Deployment

Percent of Members Deployed Since 9-11-01 With Children Under 22 Years Old



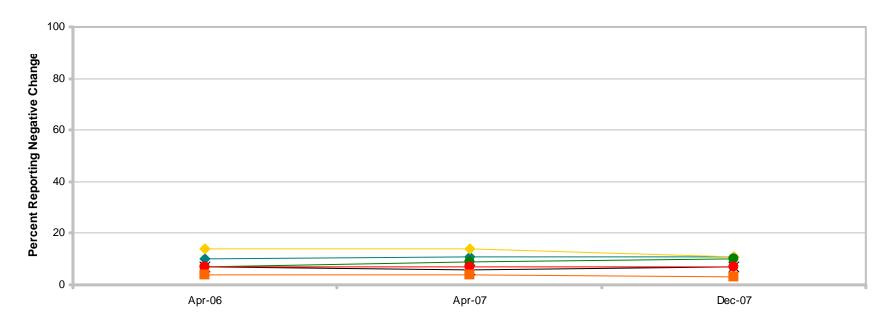
Most recent HIGHER than Most recent LOWER than	Apr-06	Apr-07	Dec-07
 Fear/Anxiety 	38	40	38
* Problem behavior at home	35	36	35
Anger about my military requirements	28	27	27
Distress over discussions of the war in the home, school, or media	23	23	21
Problem behavior at school	22	23	21
+ Decreased academic performance	20	22	21

DMDC



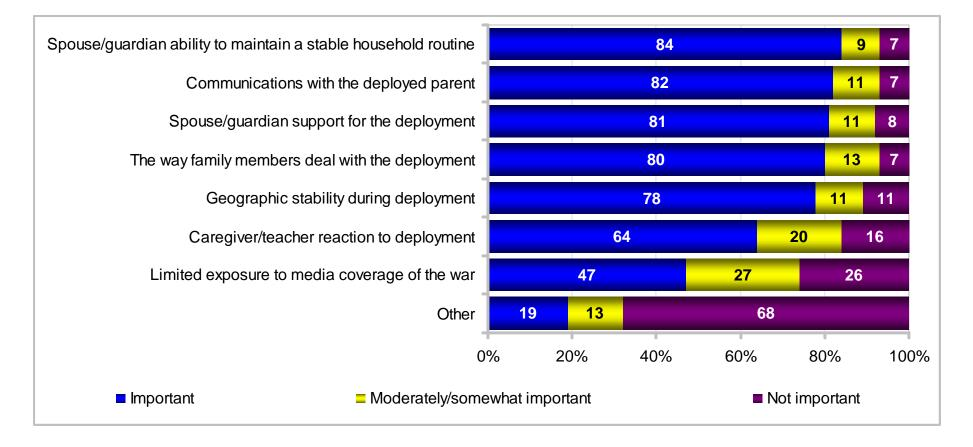
Children's Negative Changes in Response to Deployment

Percent of Members Deployed Since 9-11-01 With Children Under 22 Years Old



Most recent HIGHER than Most recent LOWER than	Apr-06	Apr-07	Dec-07
Decrease in being responsible	10	11	11
Other behavior(s)	14	14	11
Decreased closeness to family members	7	9	10
* Decreased closeness to friends	7	6	7
Decreased independence	7	7	7
Decreased pride in having military parent	4	4	3







KEY: Higher Response of Lower Response of Higher Response of	of Important	Total	Army	Navy	Marine Corps	Air Force	Enlisted 3 – 5 YOS	Enlisted 6 – 9 YOS	E1 – E4	E5 – E9	01 – 03	04 - 06	Army Enlisted	Army Officers	Navy Enlisted	Navy Officers	Marine Corps Enlisted	Marine Corps Officers	Air Force Enlisted	Air Force Officers
Spouse/guardian ability to maintain a	Important	84	83	82	84	85	77	82	77	84	89	90	82	88	81	89	83	88	84	89
stable household routine	Not Important	7	8	7	7	6	14	8	11	7	6	4	9	6	8	4	7	5	7	4
Communications with	Important	82	82	81	81	84	73	82	75	82	85	86	81	86	79	86	80	85	83	87
the deployed parent	Not Important	7	7	7	7	6	13	8	10	7	6	3	8	5	7	4	8	5	6	3
Spouse/guardian support for the	Important	81	82	79	79	83	75	80	75	81	86	86	81	86	78	86	78	86	82	86
deployment	Not Important	8	8	8	8	7	13	9	11	8	7	5	9	6	8	5	8	5	8	5
The way family members deal with the	Important	80	82	77	77	80	75	80	74	80	82	83	82	84	76	82	76	81	79	82
deployment	Not Important	7	8	7	8	7	13	8	12	7	7	4	8	6	7	5	9	5	8	6
Geographic stability	Important	78	78	77	76	78	67	76	73	77	80	86	77	83	76	85	75	82	76	86
during deployment	Not Important	11	12	10	12	11	18	14	15	12	10	5	13	7	11	7	13	9	13	6



KEY: Higher Response of Lower Response of Higher Response of I	f Important	Total	Army	Navy	Marine Corps	Air Force	Enlisted 3 – 5 YOS	Enlisted 6 – 9 YOS	E1 – E4	E5 – E9	01 - 03	04 - 06	Army Enlisted	Army Officers	Navy Enlisted	Navy Officers	Marine Corps Enlisted	Marine Corps Officers	Air Force Enlisted	Air Force Officers
Caregiver/teacher	Important	64	68	61	59	64	59	65	62	65	65	62	68	68	61	59	59	57	65	61
reaction to deployment	Not Important	16	14	16	20	16	23	17	20	15	15	14	15	12	15	18	21	18	16	14
Limited exposure to media coverage of the	Important	47	53	43	44	42	46	51	50	49	41	36	55	44	45	33	45	39	44	34
war	Not Important	26	24	27	29	28	31	28	27	26	27	28	24	22	26	32	29	30	27	30
Other	Important	19	21	18	18	15	19	22	21	21	13	9	23	15	20	8	20	9	17	8
	Not Important	68	66	68	71	73	68	66	64	66	75	80	64	73	65	81	68	83	70	82



KEY: Higher Response of Lower Response of	of Important	Total	US (Incl. Territories)	Overseas	On Base	Off Base	Non-Hispanic White	Total Minority	Enlisted	Officer	Male Enlisted	Male Officers	Female Enlisted	Female Officers	Male	Female
Spouse/guardian ability to maintain a	Important	84	83	86	83	84	84	84	82	89	82	88	85	94	83	87
stable household routine	Not Important	7	7	7	9	7	7	7	8	5	8	5	9	3	7	8
Communications with	Important	82	82	82	81	83	81	83	81	86	81	85	87	94	82	88
the deployed parent	Not Important	7	7	7	9	6	7	7	7	4	7	5	7	1	7	6
Spouse/guardian support for the	Important	81	81	82	81	81	80	82	80	86	80	85	82	91	81	83
deployment	Not Important	8	8	8	9	8	8	8	9	6	8	6	12	3	8	10
The way family members deal with the	Important	80	79	82	80	80	79	81	79	83	78	82	85	92	79	86
deployment	Not Important	7	7	8	9	7	8	7	8	5	8	6	8	0	7	7
Geographic stability	Important	78	78	78	75	79	78	78	76	84	75	84	83	91	77	84
during deployment	Not Important	11	11	11	13	11	12	11	12	7	12	8	12	2	11	10



Importance of Factors for Children in Coping With Deployments Percent of Members Deployed Since 9-11-01 With Children Under 22 Years Old

KEY: Higher Response of Lower Response of I Higher Response of I	f Important	Total	US (Incl. Territories)	Overseas	On Base	Off Base	Non-Hispanic White	Total Minority	Enlisted	Officer	Male Enlisted	Male Officers	Female Enlisted	Female Officers	Male	Female
Caregiver/teacher	Important	64	64	65	64	65	62	68	65	63	63	62	78	81	63	78
reaction to deployment	Not Important	16	15	16	17	15	17	13	16	14	16	15	12	9	16	11
Limited exposure to media coverage of the	Important	47	47	47	46	47	42	54	49	39	48	37	60	54	46	59
war	Not Important	26	26	28	28	26	29	22	26	27	26	28	22	18	26	21
Other	Important	19	19	17	17	19	15	24	21	11	20	10	28	22	18	27
	Not Important	68	68	71	70	68	73	62	66	78	66	78	63	72	69	65



Importance of Factors for Children in Coping With Deployments

Percent of Members Deployed Since 9-11-01 With Children Under 22 Years Old

KEY: Higher Response of Lower Response of Higher Response of	f Important	Total	Deployed	Not Deployed	Single	Married	Single w/ Child(ren)	Single w/o Child(ren)	Married w/ Child(ren)	Married w/o Child(ren)
Spouse/guardian ability to maintain a	Important	84	84	83	73	85	73	NA	85	NA
stable household routine	Not Important	7	7	8	17	6	17	NA	6	NA
Communications with	Important	82	82	82	77	83	77	NA	83	NA
the deployed parent	Not Important	7	7	7	13	6	13	NA	6	NA
Spouse/guardian support for the	Important	81	81	81	70	82	70	NA	82	NA
deployment	Not Important	8	8	8	18	7	18	NA	7	NA
The way family members deal with the	Important	80	80	79	72	81	72	NA	81	NA
deployment	Not Important	7	7	8	16	6	16	NA	6	NA
Geographic stability	Important	78	77	79	71	79	71	NA	79	NA
during deployment	Not Important	11	11	12	19	10	19	NA	10	NA



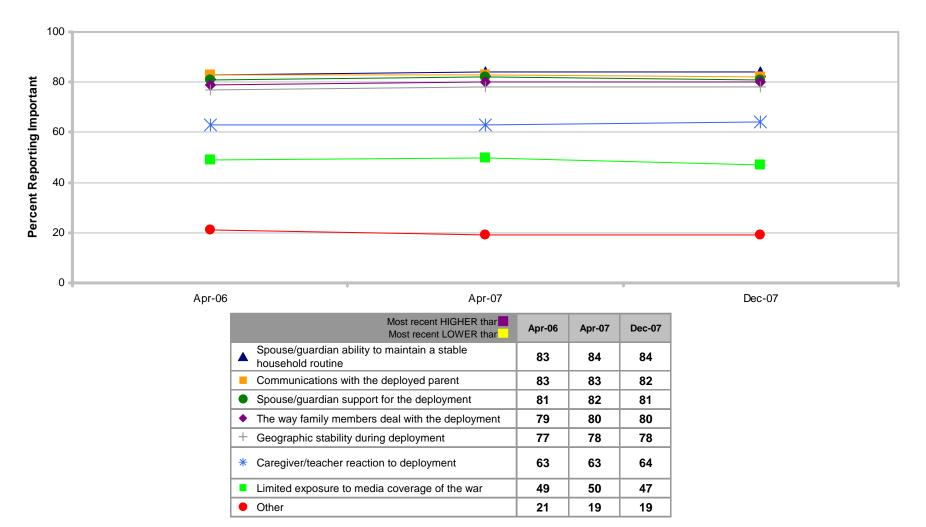
Importance of Factors for Children in Coping With Deployments Percent of Members Deployed Since 9-11-01 With Children Under 22 Years Old

Married w/o Child(ren) **KEY**: Married w/ Child(ren) Single w/o Child(ren) Single w/ Child(ren) **Higher Response of Important** Not Deployed Deployed **Higher Response of Not Important** Married Single Total 63 64 66 61 65 61 NA 65 NA Caregiver/teacher Important reaction to deployment Not Important 22 15 22 16 15 15 16 NA NA Limited exposure to Important 45 47 45 47 47 46 NA 47 NA media coverage of the Not Important 26 26 25 30 26 30 NA 26 NA war Important 19 19 19 18 20 20 NA 19 NA Other Not Important 68 69 67 69 68 69 68 NA NA



Importance of Factors for Children in Coping With Deployments

Percent of Members Deployed Since 9-11-01 With Children Under 22 Years Old



Margins of error range from $\pm 2\%$ to $\pm 3\%$



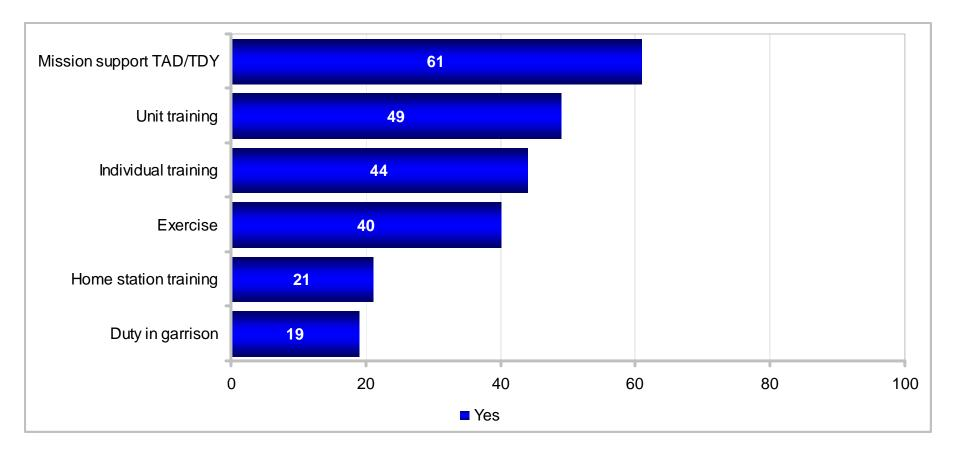
BRIEFING OVERVIEW

Slide

•	Introduction	
•	Тетро	
	 Deployments since September 11, 2001 Impact of deployments 	
	 Details on OPS/PERSTEMPO 	
•	Military OneSource	



Participation in Training in Past 12 Months





Participation in Training in Past 12 Months

KEY: Higher Response of Yes Lower Response of Yes	Total	Army	Navy	Marine Corps	Air Force	Enlisted 3 – 5 YOS	Enlisted 6 – 9 YOS	E1 – E4	E5 – E9	01 – 03	04 - 06	Army Enlisted	Army Officers	Navy Enlisted	Navy Officers	Marine Corps Enlisted	Marine Corps Officers	Air Force Enlisted	Air Force Officers
Mission support TAD/TDY	61	56	56	63	71	51	64	46	64	68	84	53	70	52	75	60	79	68	80
Unit training	49	53	53	58	31	50	50	51	50	48	35	55	48	55	46	58	57	32	30
Individual training	44	44	42	41	48	39	48	33	48	58	48	43	46	39	55	40	52	43	60
Exercise	40	42	49	42	25	40	40	39	41	40	33	42	43	50	43	40	51	25	24
Home station training	21	26	21	19	16	23	24	19	24	21	16	27	23	22	17	18	23	15	17
Duty in garrison	19	27	8	29	8	18	19	18	20	16	13	28	23	7	9	29	27	8	8



Participation in Training in Past 12 Months

KEY: Higher Response of Yes Lower Response of Yes	Total	US (Incl. Territories)	Overseas	On Base	Off Base	Non-Hispanic White	Total Minority	Enlisted	Officer	Male Enlisted	Male Officers	Female Enlisted	Female Officers	Male	Female
Mission support TAD/TDY	61	60	62	52	65	61	60	57	75	57	76	51	70	61	56
Unit training	49	48	53	52	47	48	50	50	43	51	45	39	32	50	37
Individual training	44	44	47	39	47	45	42	42	53	42	53	35	55	45	40
Exercise	40	38	51	42	38	39	41	40	38	41	40	30	26	41	29
Home station training	21	21	22	21	22	20	24	22	20	23	20	14	15	22	14
Duty in garrison	19	18	23	22	17	18	20	19	16	20	16	15	12	19	14

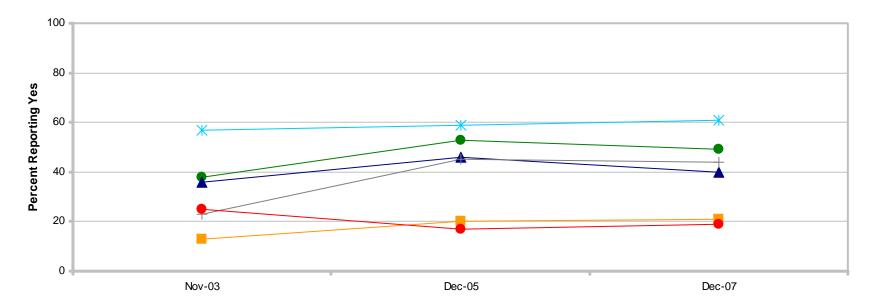


Participation in Training in Past 12 Months

KEY: Higher Response of Yes Lower Response of Yes	Total	Deployed	Not Deployed	Single	Married	Single w/ Child(ren)	Single w/o Child(ren)	Married w/ Child(ren)	Married w/o Child(ren)
Mission support TAD/TDY	61	58	64	55	64	60	54	67	56
Unit training	49	54	41	50	48	54	49	49	46
Individual training	44	42	48	41	46	44	40	48	41
Exercise	40	46	30	40	39	43	39	40	37
Home station training	21	25	15	19	23	22	19	24	19
Duty in garrison	19	20	16	18	19	22	17	21	15



Participation in Training in Past 12 Months

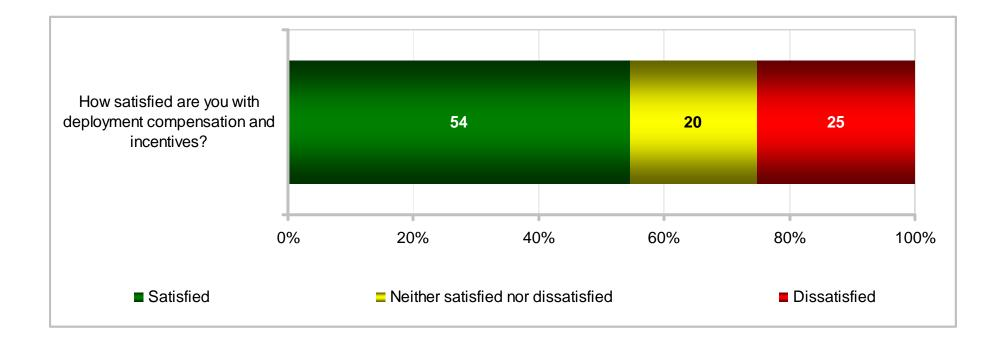


Most recent HIGHER than Most recent LOWER than	Nov-03	Dec-05	Dec-07
* Mission support TAD/TDY	57	59	61
Unit training	38	53	49
+ Individual training	23	45	44
▲ Exercise	36	46	40
Home station training	13	20	21
Duty in garrison	25	17	19



Satisfaction With Deployment Compensation and Incentives

Percent of Active Duty Members Deployed Since 9-11-2001





Satisfaction With Deployment Compensation and Incentives

Percent of Active Duty Members Deployed Since 9-11-2001

KEY: Higher Response Lower Response Higher Response o	of Satisfied	Total	Army	Navy	Marine Corps	Air Force	Enlisted 3 – 5 YOS	Enlisted 6 – 9 YOS	E1 – E4	E5 – E9	01 - 03	04 - 06	Army Enlisted	Army Officers	Navy Enlisted	Navy Officers	Marine Corps Enlisted	Marine Corps Officers	Air Force Enlisted	Air Force Officers
How satisfied are you with deployment	Satisfied	54	49	54	60	63	49	54	51	53	62	67	46	59	53	61	58	71	62	68
compensation and incentives?	Dissatisfied	25	32	23	22	19	27	27	26	27	19	16	33	24	24	18	23	15	20	14

KEY: Higher Response Lower Response of Higher Response of	of Satisfied	Total	US (Incl. Territories)	Overseas	On Base	Off Base	Non-Hispanic White	Total Minority	Enlisted	Officer	Male Enlisted	Male Officers	Female Enlisted	Female Officers	Male	Female
How satisfied are you with deployment	Satisfied	54	55	51	54	55	55	53	53	63	52	63	55	64	54	57
compensation and incentives?	Dissatisfied	25	25	27	26	25	26	25	27	19	28	20	19	14	26	18



Satisfaction With Deployment Compensation and Incentives

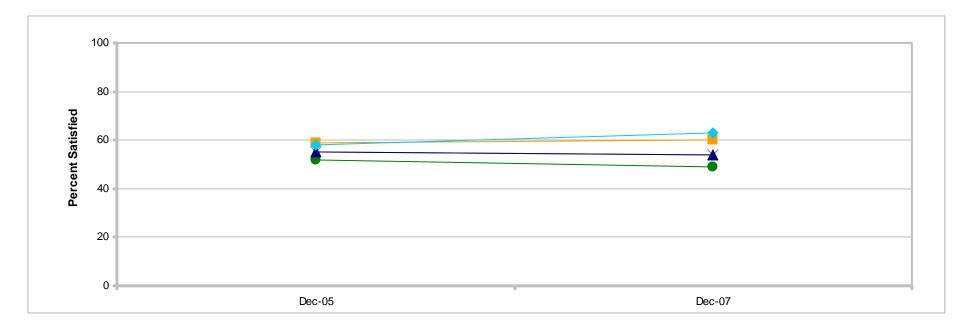
Percent of Active Duty Members Deployed Since 9-11-2001

KEY: Higher Response Lover Hosponse Higher Response o	of Satisfied	Total	Deployed	Not Deployed	Single	Married	Single w/ Child(ren)	Single w/o Child(ren)	Married w/ Child(ren)	Married w/o Child(ren)
How satisfied are you with deployment	Satisfied	54	52	60	53	55	52	53	55	56
compensation and incentives?	Dissatisfied	25	28	19	28	24	26	28	26	20



Satisfaction With Deployment Compensation and Incentives

Percent of Active Duty Members Deployed Since 9-11-2001, by Service

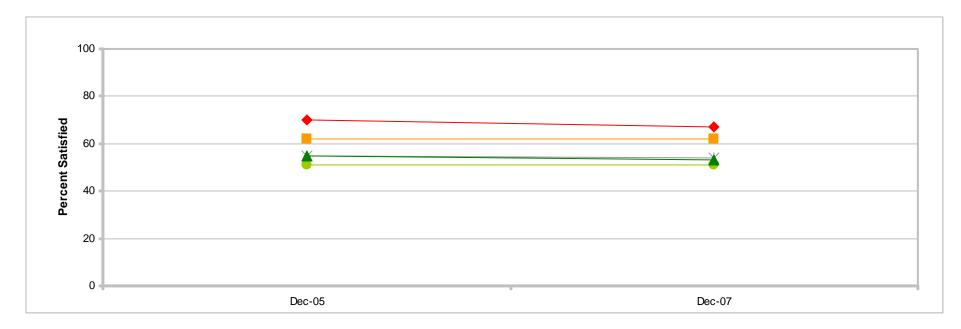


Most recent HIGHER than Most recent LOWER than	Dec-05	Dec-07
* Total	55	54
Army	52	49
A Navy	55	54
Marine Corps	59	60
Air Force	58	63



Satisfaction With Deployment Compensation and Incentives

Percent of Active Duty Members Deployed Since 9-11-2001, by Paygrade

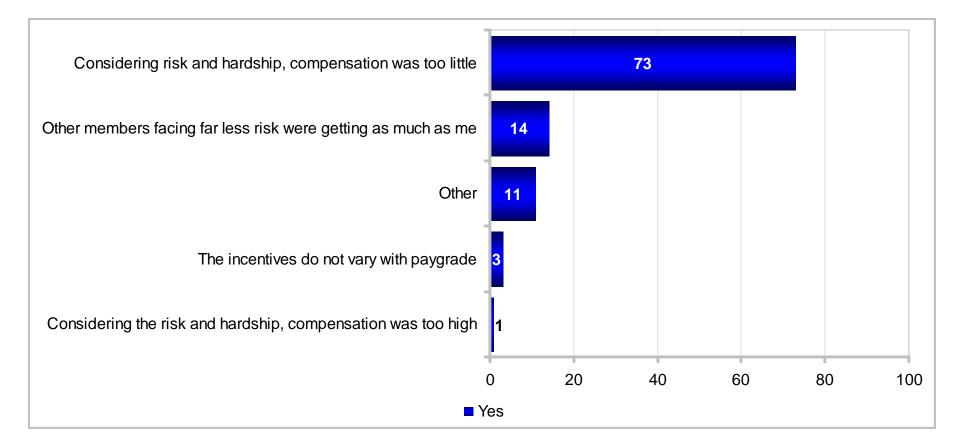


Most recent HIGHER than Most recent LOWER than	Dec-05	Dec-07
* Total	55	54
● E1-E4	51	51
▲ E5-E9	55	53
O1-O3	62	62
♦ 04-06	70	67



Reasons Dissatisfied With Deployment Compensation and Incentives

Percent of Members Dissatisfied With Deployment Compensation and Incentives



June 2008

SOFS-A Dec 07 Q67



Reasons Dissatisfied With Deployment Compensation and Incentives

Percent of Members Dissatisfied With Deployment Compensation and Incentives

KEY: Higher Response of Yes Lower Response of Yes	Total	Army	Navy	Marine Corps	Air Force	Enlisted 3 – 5 YOS	Enlisted 6 – 9 YOS	E1 – E4	E5 – E9	01 – 03	04 - 06	Army Enlisted	Army Officers	Navy Enlisted	Navy Officers	Marine Corps Enlisted	Marine Corps Officers	Air Force Enlisted	Air Force Officers
Considering risk and hardship, compensation was too little	73	72	72	66	80	67	73	70	73	70	80	71	76	72	73	65	74	81	75
Other members facing far less risk were getting as much as me	14	17	10	13	8	15	13	15	13	11	8	17	14	11	2	13	14	8	7
Other	11	9	14	17	7	14	10	12	10	15	9	9	8	13	20	18	9	6	13
The incentives do not vary with paygrade	3	2	4	4	4	3	4	2	3	4	3	2	2	4	4	4	2	4	5
Considering the risk and hardship, compensation was too high	1	1	1	0	1	1	0	0	1	0	0	1	1	1	1	0	1	1	0



Reasons Dissatisfied With Deployment Compensation and Incentives

Percent of Members Dissatisfied With Deployment Compensation and Incentives

KEY: Higher Response of Yes Lower Response of Yes	Total	US (Incl. Territories)	Overseas	On Base	Off Base	Non-Hispanic White	Total Minority	Enlisted	Officer	Male Enlisted	Male Officers	Female Enlisted	Female Officers	Male	Female
Considering risk and hardship, compensation was too little	73	73	71	71	73	72	73	72	75	71	77	82	55	72	78
Other members facing far less risk were getting as much as me	14	13	15	15	13	14	13	14	10	15	10	5	10	14	6
Other	11	11	10	11	10	11	9	10	11	11	9	8	30	10	11
The incentives do not vary with paygrade	3	3	3	3	3	2	4	3	3	3	3	5	4	3	5
Considering the risk and hardship, compensation was too high	1	1	1	0	1	0	1	1	0	1	1	0	NR	1	0



Reasons Dissatisfied With Deployment Compensation and Incentives

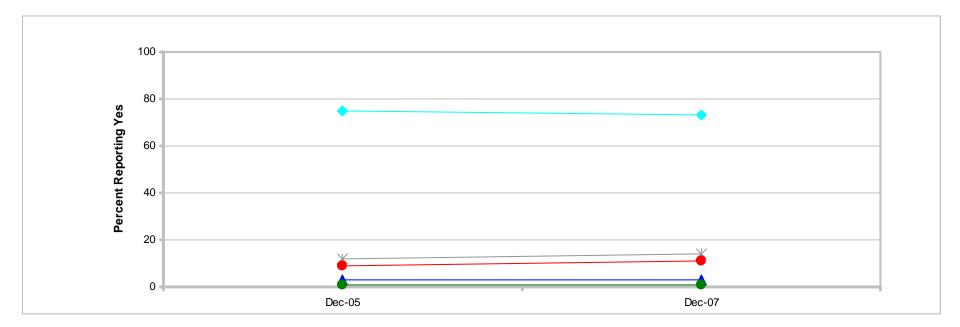
Percent of Members Dissatisfied With Deployment Compensation and Incentives

KEY: Higher Response of Yes Lower Response of Yes	Total	Deployed	Not Deployed	Single	Married	Single w/ Child(ren)	Single w/o Child(ren)	Married w/ Child(ren)	Married w/o Child(ren)
Considering risk and hardship, compensation was too little	73	71	79	66	76	80	63	78	71
Other members facing far less risk were getting as much as me	14	15	8	17	12	10	18	11	15
Other	11	11	10	13	9	8	15	8	11
The incentives do not vary with paygrade	3	3	3	3	3	2	3	3	2
Considering the risk and hardship, compensation was too high	1	1	0	1	0	0	1	0	0



Reasons Dissatisfied With Deployment Compensation and Incentives

Percent of Members Dissatisfied With Deployment Compensation and Incentives



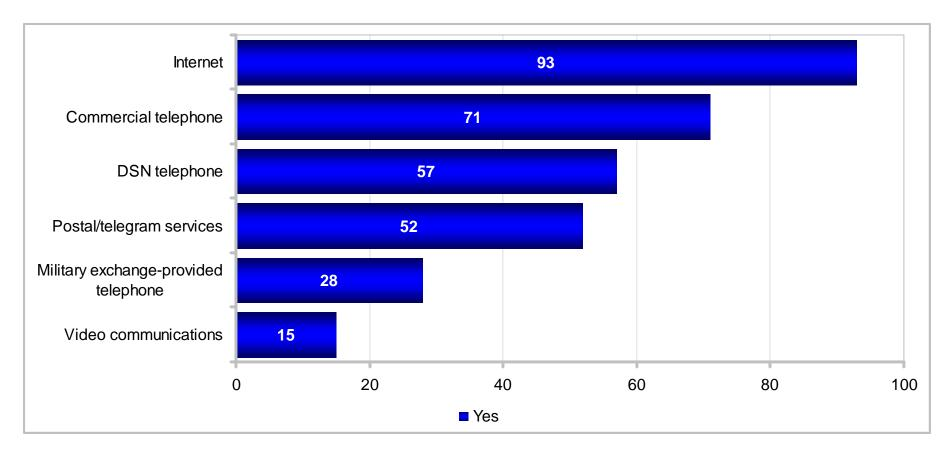
Most recent HIGHER than Most recent LOWER than	Dec-05	Dec-07
 Considering risk and hardship, compensation was too little 	75	73
* Other members facing far less risk were getting as much as me	12	14
• Other	9	11
The incentives do not vary with paygrade	3	3
Considering the risk and hardship, compensation was too high	1	1

SOFS-A Dec 07 Q67

Margins of error range from $\pm 1\%$ to $\pm 3\%$



Communication Services Used While Away





Communication Services Used While Away

KEY: Higher Response of Yes Lower Response of Yes	Total	Army	Navy	Marine Corps	Air Force	Enlisted 3 – 5 YOS	Enlisted 6 – 9 YOS	E1 – E4	E5 – E9	01 – 03	04 - 06	Army Enlisted	Army Officers	Navy Enlisted	Navy Officers	Marine Corps Enlisted	Marine Corps Officers	Air Force Enlisted	Air Force Officers
Internet	93	94	92	90	91	93	90	94	91	95	95	94	96	91	96	89	95	91	94
Commercial telephone	71	72	75	72	64	65	73	66	71	78	77	71	77	72	84	71	78	61	73
DSN telephone	57	60	41	50	73	59	56	59	55	60	60	60	62	40	45	49	57	73	73
Postal/telegram services	52	54	46	58	49	59	49	59	48	56	49	54	54	45	49	59	53	49	52
Military exchange-provided telephone	28	33	31	30	15	31	32	33	28	27	20	34	31	33	22	30	29	16	13
Video communications	15	20	13	12	10	13	19	13	16	16	17	19	23	13	15	11	18	10	11



Communication Services Used While Away

KEY: Higher Response of Yes Lower Response of Yes	Total	US (Incl. Territories)	Overseas	On Base	Off Base	Non-Hispanic White	Total Minority	Enlisted	Officer	Male Enlisted	Male Officers	Female Enlisted	Female Officers	Male	Female
Internet	93	92	94	93	92	93	92	92	95	91	95	96	97	92	96
Commercial telephone	71	70	75	69	72	71	72	69	78	69	78	68	76	71	70
DSN telephone	57	57	62	58	57	56	61	57	60	55	60	68	65	56	67
Postal/telegram services	52	52	50	55	50	53	49	52	52	51	52	56	55	51	56
Military exchange-provided telephone	28	29	28	31	27	26	32	29	24	29	24	31	27	28	30
Video communications	15	16	15	14	16	15	17	15	18	15	18	15	15	15	15

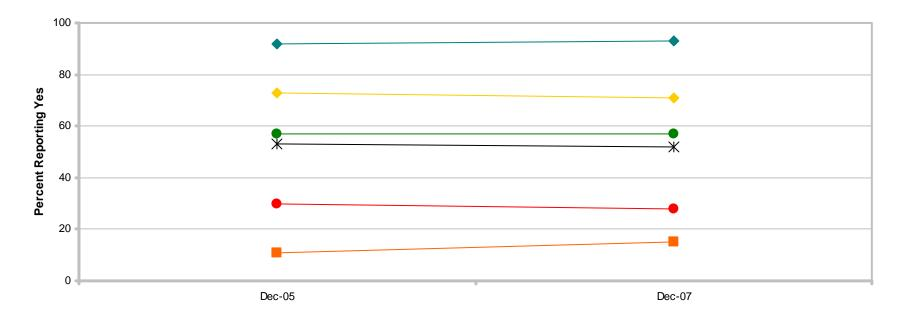


Communication Services Used While Away

KEY: Higher Response of Yes Lower Response of Yes	Total	Deployed	Not Deployed	Single	Married	Single w/ Child(ren)	Single w/o Child(ren)	Married w/ Child(ren)	Married w/o Child(ren)
Internet	93	94	86	94	92	91	94	92	93
Commercial telephone	71	70	76	67	73	70	66	75	69
DSN telephone	57	62	41	54	59	60	52	59	59
Postal/telegram services	52	56	37	52	51	48	54	51	53
Military exchange-provided telephone	28	31	21	29	28	31	28	28	28
Video communications	15	17	11	9	19	16	8	21	13



Communication Services Used While Away

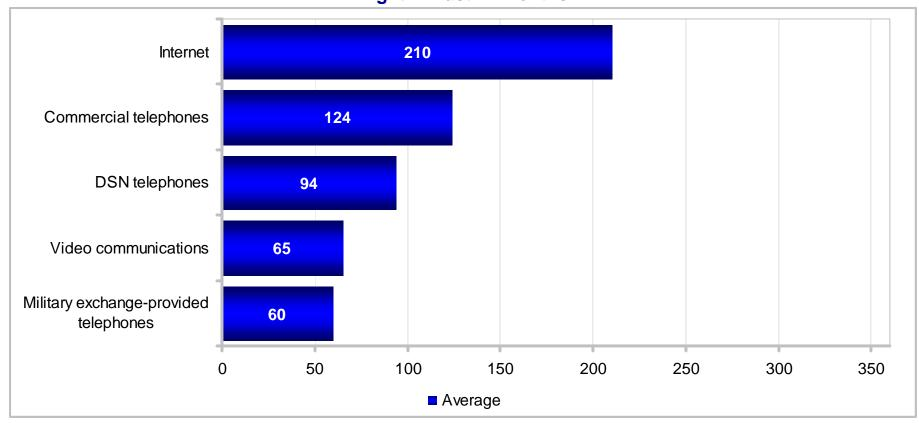


	Most recent HIGHER than Most recent LOWER than	Dec-05	Dec-07
•	Internet	92	93
•	Commercial telephone	73	71
	DSN telephone	57	57
*	Postal/telegram services	53	52
	Military exchange-provided telephone	30	28
	Video communications	11	15



Number of Times Used Communication While Away

Average of Members Who Used the Applicable Communication Service While Away From PDS at Least One Night in Past 12 Months





Number of Times Used Communication While Away

Average of Members Who Used the Applicable Communication Service While Away From PDS at Least One Night in Past 12 Months

KEY: More Than Average Less Than Average	Total	Army	Navy	Marine Corps	Air Force	Enlisted 3 – 5 YOS	Enlisted 6 – 9 YOS	E1 – E4	E5 – E9	01 – 03	04 - 06	Army Enlisted	Army Officers	Navy Enlisted	Navy Officers	Marine Corps Enlisted	Marine Corps Officers	Air Force Enlisted	Air Force Officers
Internet	210	194	230	185	234	192	207	187	212	225	241	188	218	226	246	176	228	230	246
Commercial telephones	124	127	101	112	154	113	127	121	125	109	142	128	123	99	110	111	118	155	150
DSN telephones	94	93	71	92	110	86	100	89	96	95	96	91	102	67	84	96	71	112	106
Video communications	65	66	59	36	86	81	73	83	59	65	53	67	63	61	55	31	51	93	67
Military exchange-provided telephones	60	63	56	53	68	55	59	69	60	44	51	66	47	58	40	56	39	71	58



Number of Times Used Communication While Away

Average of Members Who Used the Applicable Communication Service While Away From PDS at Least One Night in Past 12 Months

KEY: More Than Average Less Than Average	Total	US (Incl. Territories)	Overseas	On Base	Off Base	Non-Hispanic White	Total Minority	Enlisted	Officer	Male Enlisted	Male Officers	Female Enlisted	Female Officers	Male	Female
Internet	210	210	207	189	218	209	211	204	232	200	231	235	244	206	237
Commercial telephones	124	126	114	122	125	119	133	123	125	121	123	144	144	122	144
DSN telephones	94	94	91	88	97	88	105	93	97	90	94	114	116	91	115
Video communications	65	64	71	73	61	63	68	66	61	64	61	82	57	63	76
Military exchange-provided telephones	60	60	63	67	57	50	76	63	46	62	42	77	74	58	77



Number of Times Used Communication While Away

Average of Members Who Used the Applicable Communication Service While Away From PDS at Least One

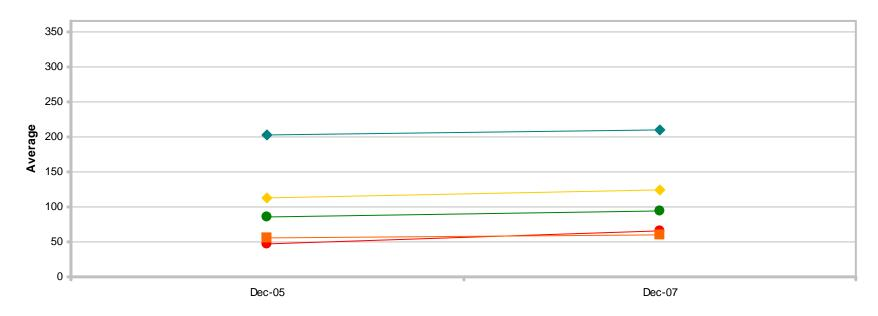
KEY: More Than Average Less Than Average	Total	Deployed	Not Deployed	Single	Married	Single w/ Child(ren)	Single w/o Child(ren)	Married w/ Child(ren)	Married w/o Child(ren)
Internet	210	211	203	185	222	202	181	223	219
Commercial telephones	124	111	163	97	136	126	91	139	126
DSN telephones	94	96	84	75	103	89	71	102	105
Video communications	65	66	56	67	64	27	86	62	75
Military exchange-provided telephones	60	59	68	59	61	87	52	62	59

Night in Past 12 Months



Number of Times Used Communication While Away

Average of Members Who Used the Applicable Communication Service While Away From PDS at Least One Night in Past 12 Months



Most recent HIGHER than Most recent LOWER than	Dec-05	Dec-07
Internet	202	210
Commercial telephone	112	124
DSN telephone	86	94
Video Communications	47	65
Military exchange-provided telephone	55	60

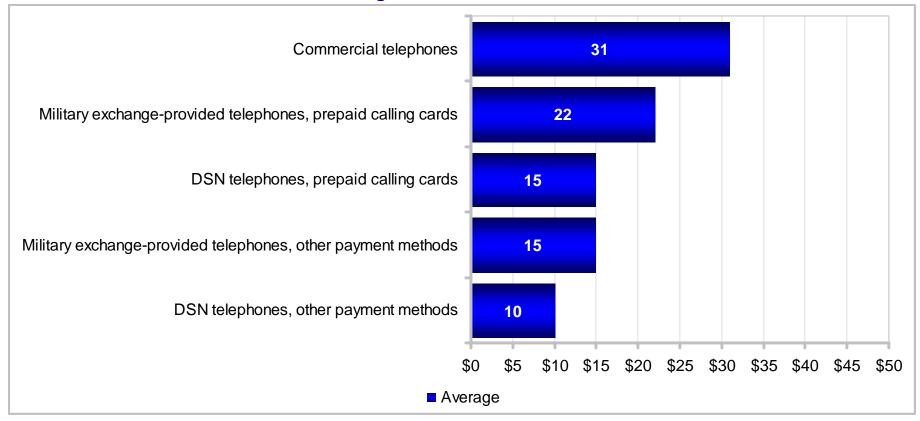
SOFS-A Dec 07 Q69, Q71, Q74, Q78, Q84

Margins of error range from ±5 to ±10 times



Monthly Cost of Communication Services Used While Away

Average of Members Who Used the Applicable Communication Service While Away From PDS at Least One Night in Past 12 Months





Monthly Cost of Communication Services Used While Away

Average of Members Who Used the Applicable Communication Service While Away From PDS at Least One Night in Past 12 Months

KEY: More Than Average Less Than Average	Total	Army	Navy	Marine Corps	Air Force	Enlisted 3 – 5 YOS	Enlisted 6 – 9 YOS	E1 – E4	E5 – E9	01 – 03	04 – 06	Army Enlisted	Army Officers	Navy Enlisted	Navy Officers	Marine Corps Enlisted	Marine Corps Officers	Air Force Enlisted	Air Force Officers
Commercial telephones	31	33	32	30	27	33	33	33	32	27	27	34	27	33	30	31	25	28	26
Military exchange-provided telephones, prepaid calling cards	22	22	25	22	12	23	23	22	23	16	16	23	18	27	17	23	16	12	10
DSN telephones, prepaid calling cards	15	15	14	16	13	17	15	17	14	13	11	16	14	15	12	16	12	14	11
Military exchange-provided telephones, other payment methods	15	15	17	17	7	16	16	16	15	9	10	16	12	18	10	18	9	8	6
DSN telephones, other payment methods	10	10	11	11	6	12	11	12	9	6	6	11	8	13	7	12	7	7	5



Monthly Cost of Communication Services Used While Away

Average of Members Who Used the Applicable Communication Service While Away From PDS at Least One

KEY: More Than Average Less Than Average	Total	US (Incl. Territories)	Overseas	On Base	Off Base	Non-Hispanic White	Total Minority	Enlisted	Officer	Male Enlisted	Male Officers	Female Enlisted	Female Officers	Male	Female
Commercial telephones	31	30	35	33	31	29	34	32	27	32	27	34	31	31	33
Military exchange-provided telephones, prepaid calling cards	22	22	22	22	22	20	25	23	17	23	16	22	22	22	22
DSN telephones, prepaid calling cards	15	14	16	16	14	13	17	15	12	15	12	21	17	14	20
Military exchange-provided telephones, other payment methods	15	15	17	16	14	12	20	16	10	16	10	17	13	15	16
DSN telephones, other payment methods	10	9	12	10	9	8	13	10	7	10	6	14	10	9	13

Night in Past 12 Months



Monthly Cost of Communication Services Used While Away

Average of Members Who Used the Applicable Communication Service While Away From PDS at Least One

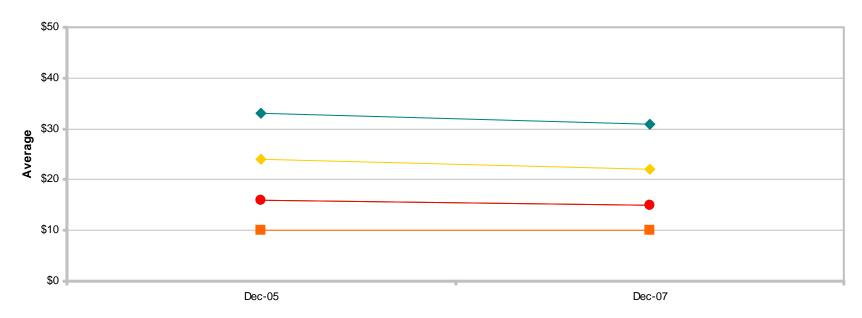
KEY: More Than Average Less Than Average	Total	Deployed	Not Deployed	Single	Married	Single w/ Child(ren)	Single w/o Child(ren)	Married w/ Child(ren)	Married w/o Child(ren)
Commercial telephones	31	32	30	30	32	36	29	32	31
Military exchange-provided telephones, prepaid calling cards	22	22	20	22	22	29	20	22	22
DSN telephones, prepaid calling cards	15	15	13	16	14	15	16	14	15
Military exchange-provided telephones, other payment methods	15	15	15	15	15	20	13	15	14
DSN telephones, other payment methods	10	10	8	12	9	12	12	8	9

Night in Past 12 Months



Monthly Cost of Communication Services Used While Away

Average of Members Who Used the Applicable Communication Service While Away From PDS at Least One Night in Past 12 Months



Most recent HIGHER than Most recent LOWER than	Dec-05	Dec-07
Commercial telephone	33	31
 Military exchange-provided telephones, prepaid calling cards 	24	22
DSN telephones, prepaid calling cards	16	15
 Military exchange-provided telephones, other payment methods 	16	15
DSN telephones, other payment methods	10	10

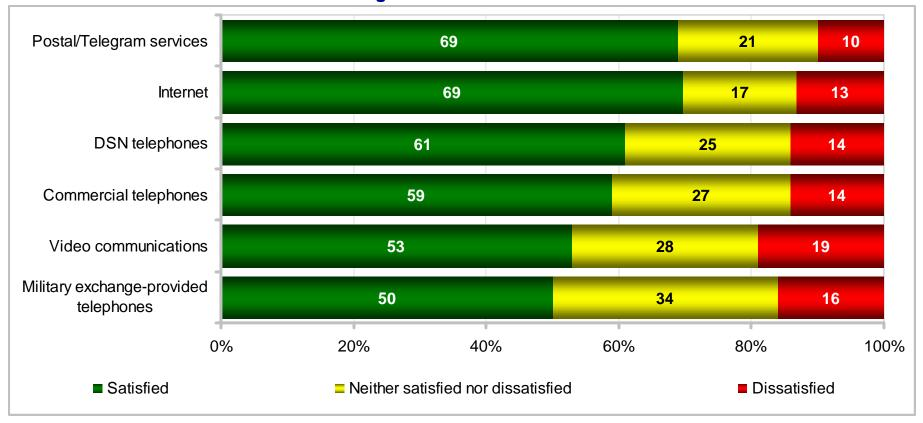
SOFS-A Dec 07 Q72, Q75, Q76, Q79, Q80

Margins of error range from ±1 to ±2 dollars



Satisfaction With Communication Services Used While Away

Percent of Members Who Used the Applicable Communication Service While Away From PDS at Least One Night in Past 12 Months





Satisfaction With Communication Services Used While Away

Percent of Members Who Used the Applicable Communication Service While Away From PDS at Least One Night in Past 12 Months

KEY: Higher Response of Lower Posponse of Higher Response of	of Satisfied	Total	Army	Navy	Marine Corps	Air Force	Enlisted 3 – 5 YOS	Enlisted 6 – 9 YOS	E1 – E4	E5 – E9	01 – 03	04 - 06	Army Enlisted	Army Officers	Navy Enlisted	Navy Officers	Marine Corps Enlisted	Marine Corps Officers	Air Force Enlisted	Air Force Officers
Postal/Telegram	Satisfied	69	71	58	66	77	63	70	61	70	74	82	69	81	55	68	64	78	75	83
services	Dissatisfied	10	10	14	14	4	12	10	14	8	8	6	11	6	14	11	15	7	4	4
Internet	Satisfied	69	68	68	67	75	60	67	59	71	74	83	65	76	66	76	63	85	74	80
Internet	Dissatisfied	13	14	16	14	10	17	14	19	12	10	7	15	10	18	9	16	4	11	8
DSN tolonhonoo	Satisfied	61	60	57	68	63	54	59	53	63	63	71	58	67	57	59	66	72	61	68
DSN telephones	Dissatisfied	14	14	12	10	17	17	15	17	14	14	7	15	11	12	13	10	7	18	12
Commercial	Satisfied	59	60	54	59	62	52	55	52	60	59	69	59	63	52	59	57	71	60	65
telephones	Dissatisfied	14	15	16	11	11	17	16	20	13	11	6	16	10	18	11	12	6	12	7
	Satisfied	53	53	53	47	56	52	59	53	55	46	54	54	50	56	44	46	50	56	56
Video communications	Dissatisfied	19	22	16	13	14	16	16	20	18	25	19	23	21	14	21	10	20	12	18
Military exchange-	Satisfied	50	50	47	56	53	42	50	44	53	53	58	49	55	46	52	55	61	52	58
provided telephones	Dissatisfied	16	17	17	18	7	22	19	23	14	12	8	18	10	18	12	20	8	7	6



Satisfaction With Communication Services Used While Away

Percent of Members Who Used the Applicable Communication Service While Away From PDS at Least One Night in Past 12 Months

KEY: Higher Response of Lower Response of Higher Response of	of Satisfied	Total	US (Incl. Territories)	Overseas	On Base	Off Base	Non-Hispanic White	Total Minority	Enlisted	Officer	Male Enlisted	Male Officers	Female Enlisted	Female Officers	Male	Female
Postal/Telegram	Satisfied	69	68	72	68	69	68	71	66	78	65	78	75	82	68	77
services	Dissatisfied	10	10	9	11	9	11	7	11	7	11	7	6	6	10	6
Internet	Satisfied	69	69	70	67	70	68	71	67	78	66	77	74	82	68	76
linternet	Dissatisfied	13	13	14	16	12	14	13	15	9	15	9	11	6	14	10
DSN telephones	Satisfied	61	61	59	59	62	60	63	60	67	59	66	62	67	61	63
D3N telephones	Dissatisfied	14	14	15	16	13	15	13	15	11	15	11	13	11	14	12
Commercial	Satisfied	59	59	59	60	58	57	62	57	63	56	63	65	67	58	66
telephones	Dissatisfied	14	14	14	14	14	15	13	15	9	16	9	13	6	14	11
Video communications	Satisfied	53	54	47	53	53	50	57	54	50	54	49	56	NR	53	56
video communications	Dissatisfied	19	18	24	19	19	22	15	18	20	18	20	20	24	19	21
Military exchange-	Satisfied	50	50	51	50	51	50	51	49	55	48	54	58	63	49	59
provided telephones	Dissatisfied	16	16	17	17	15	17	14	17	10	18	10	13	7	16	12



Satisfaction With Communication Services Used While Away

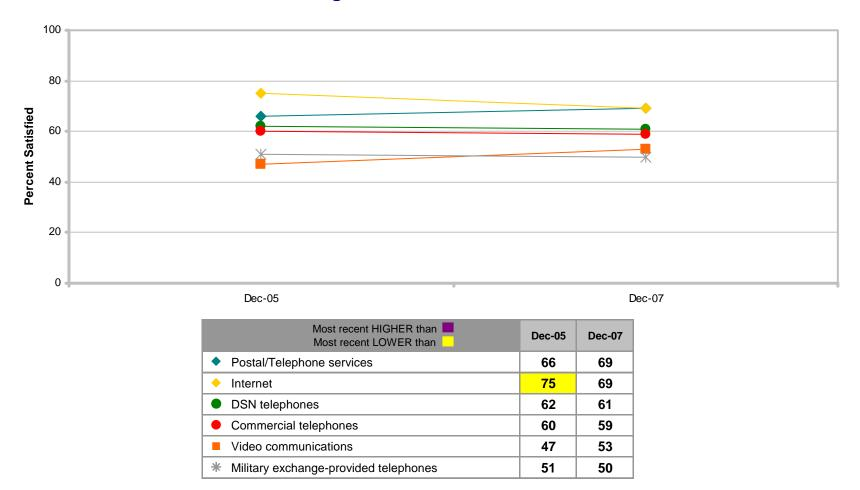
Percent of Members Who Used the Applicable Communication Service While Away From PDS at Least One Night in Past 12 Months

KEY: Higher Response of Lower Response of Higher Response of	of Satisfied	Total	Deployed	Not Deployed	Single	Married	Single w/ Child(ren)	Single w/o Child(ren)	Married w/ Child(ren)	Married w/o Child(ren)
Postal/Telegram	Satisfied	69	69	66	62	72	63	62	74	69
services	Dissatisfied	10	10	9	13	8	15	13	7	12
Internet	Satisfied	69	69	69	64	72	66	63	74	66
Internet	Dissatisfied	13	14	10	15	13	13	15	12	15
DSN tolonhonoo	Satisfied	61	62	58	56	63	57	55	64	61
DSN telephones	Dissatisfied	14	15	11	14	14	15	14	14	15
Commercial	Satisfied	59	57	64	55	60	56	55	62	55
telephones	Dissatisfied	14	16	9	15	14	16	15	13	15
Video communications	Satisfied	53	53	53	57	52	59	57	53	49
Video communications	Dissatisfied	19	20	15	17	19	20	16	18	24
Military exchange-	Satisfied	50	50	51	50	51	44	51	52	48
provided telephones	Dissatisfied	16	16	15	20	14	27	18	12	19



Satisfaction With Communication Services Used While Away

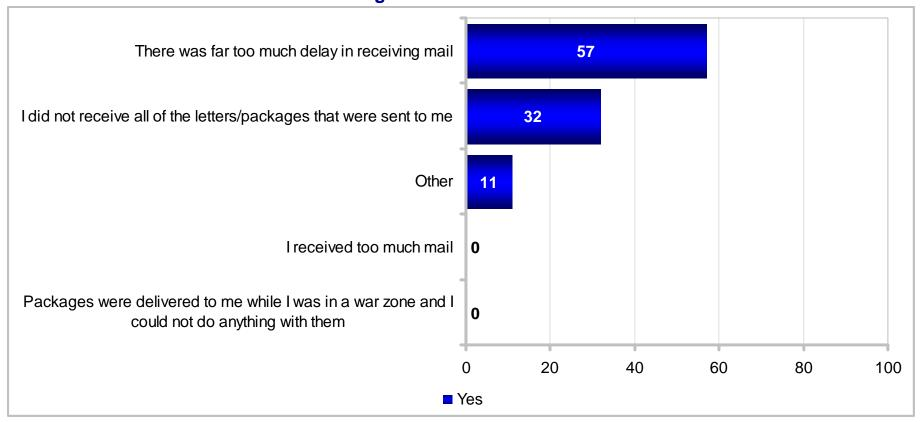
Percent of Members Who Used the Applicable Communication Service While Away From PDS at Least One Night in Past 12 Months





Reasons Dissatisfied With Postal Services While Away

Percent of Members Who Were Dissatisfied With the Postal Service While Away From PDS at Least One Night in Past 12 Months





Reasons Dissatisfied With Postal Services While Away

Percent of Members Who Were Dissatisfied With the Postal Service While Away From PDS at Least One Night in Past 12 Months

KEY: Higher Response of Yes Lower Response of Yes	Total	Army	Navy	Marine Corps	Air Force	Enlisted 3 – 5 YOS	Enlisted 6 – 9 YOS	E1 – E4	E5 – E9	01 – 03	04 – 06	Army Enlisted	Army Officers	Navy Enlisted	Navy Officers	Marine Corps Enlisted	Marine Corps Officers	Air Force Enlisted	Air Force Officers
There was far too much delay in receiving mail	57	55	67	NR	NR	NR	NR	57	55	59	NR	56	NR	NR	72	NR	NR	NR	NR
I did not receive all of the letters/ packages that were sent to me	32	35	21	NR	NR	34	NR	33	32	27	29	35	NR	NR	21	NR	NR	NR	NR
Other	11	10	11	NR	NR	NR	12	10	12	15	NR	9	NR	12	NR	NR	1	NR	NR
I received too much mail	0	0	0	0	0	0	0	0	0	0	0	0	0	0	0	0	0	0	0
Packages were delivered to me while I was in a war zone and I could not do anything with them	0	0	NR	NR	NR	0	0	NR	1	NR	NR	NR	NR	NR	NR	NR	NR	NR	NR



Reasons Dissatisfied With Postal Services While Away

Percent of Members Who Were Dissatisfied With the Postal Service While Away From PDS at Least One Night in Past 12 Months

US (Incl. Territories) Non-Hispanic White **KEY**: Female Enlisted Female Officers **Higher Response of Yes Total Minority** Male Enlisted Male Officers Lower Response of Yes Overseas Off Base On Base Enlisted Female Officer Total Male There was far too much delay in 57 62 NR 57 53 59 58 NR 56 56 NR 57 NR NR 60 receiving mail I did not receive all of the letters/ 32 34 NR 33 31 32 31 33 27 33 28 NR NR 32 NR packages that were sent to me Other 11 8 NR 15 9 9 15 11 12 10 13 NR 5 11 NR 0 0 0 0 0 0 0 I received too much mail 0 0 0 0 0 0 0 0 Packages were delivered to me while I was in a war zone and I could not do 0 NR NR 1 NR 0 NR NR 0 1 0 0 0 NR 0 anything with them



Reasons Dissatisfied With Postal Services While Away

Percent of Members Who Were Dissatisfied With the Postal Service While Away From PDS at Least One

KEY: Higher Response of Yes Lower Response of Yes	Total	Deployed	Not Deployed	Single	Married	Single w/ Child(ren)	Single w/o Child(ren)	Married w/ Child(ren)	Married w/o Child(ren)
There was far too much delay in receiving mail	57	58	NR	56	58	NR	NR	45	78
I did not receive all of the letters/ packages that were sent to me	32	30	NR	30	33	NR	33	41	20
Other	11	12	5	14	8	NR	16	13	1
I received too much mail	0	0	0	0	0	0	0	0	0
Packages were delivered to me while I was in a war zone and I could not do anything with them	0	0	NR	0	1	NR	NR	1	NR

Night in Past 12 Months



Reasons Dissatisfied With Postal Services While Away

Percent of Members Who Were Dissatisfied With the Postal Service While Away From PDS at Least One Night in Past 12 Months



SOFS-A Dec 07 Q83

Margins of error range from ±1% to ±9%



- 11% reported currently being on a deployment of more than 30 days
 - Led by deployed, Army, and living on base
 - Percentage point differences over time for total, Service, and paygrade are:

Most recent HIGHER by Most recent LOWER by	Mar-03	Nov-03	Apr-04	Aug-04	Dec-04	Mar-05	Aug-05	Dec-05	Apr-06	Aug-06	Dec-06	Apr-07	Aug-07	Dec-07
* Total		3	3	3	5	3	3	2	2		3			11
• Army	5	5	7	7	10	7	7		4		7			21
▲ Navy	5							4						7
Marine Corps	6													5
 Air Force 	2													3

Most recent HIGHER by Most recent LOWER by	Mar-03	Nov-03	Apr-04	Aug-04	Dec-04	Mar-05	Aug-05	Dec-05	Apr-06	Aug-06	Dec-06	Apr-07	Aug-07	Dec-07
• E1-E4		4			6						4			12
▲ E5-E9			3		4	3	3				3			11
01-03		4	4		6						5			11
♦ 04-06		5		3										8



Deployments Since September 11, 2001

- 64% reported participation in any operation since 9-11-2001
 - Led by deployed, enlisted with 6 to 9 years of service, E5-E9, Marine Corps officer, Army officer, married with child(ren), Army, O4-O6, married, Army enlisted, living off base, male officer, Navy officer, officer, male, male enlisted, and living in the US
 - Percentage point differences over time for total, Service, and paygrade are:

Most recent HIGHER by Most recent LOWER by	Aug-04	Dec-04	Mar-05	Aug-05	Dec-05	Apr-06	Aug-06	Dec-06	Apr-07	Aug-07	Dec-07
* Total	13	10	8	3							64
Army	13	13	10	7							72
🔺 Navy	12										66
Marine Corps	12										58
Air Force	13	11	11								55

Most recent HIGHER by Most recent LOWER by	Aug-04	Dec-04	Mar-05	Aug-05	Dec-05	Apr-06	Aug-06	Dec-06	Apr-07	Aug-07	Dec-07
• E1-E4											45
▲ E5-E9	21	17	13	8	6	4					79
01-03	13		7								61
♦ 04-06	26	30	17	13	11	10					71



Deployments Since September 11, 2001 (Continued)

- 54% reported having participated in Operation Iraqi Freedom
 - Led by deployed, enlisted with 6 to 9 years of service, Marine Corps officer, E5-E9, Army officer, Army, married with child(ren), Army enlisted, married, living off base, male officer, O4-O6, officer, living in US, male enlisted, and male
 - Percentage point differences over time for total, Service, and paygrade are:

Most recent HIGHER by Most recent LOWER by	Aug-04	Dec-04	Mar-05	Aug-05	Dec-05	Apr-06	Aug-06	Dec-06	Apr-07	Aug-07	Dec-07
* Total	19	17	15	11	9	7	6	4			54
• Army	16	16	13	11	8	6	5				63
🔺 Navy	17	13	12	8							50
Marine Corps	20	13	13								51
 Air Force 	19	19	18	12	10	9					43

Most recent HIGHER by Most recent LOWER by	Aug-04	Dec-04	Mar-05	Aug-05	Dec-05	Apr-06	Aug-06	Dec-06	Apr-07	Aug-07	Dec-07
• E1-E4											36
▲ E5-E9	30	26	23	17	13	11	9	7			68
01-03	19		11	8	7	8					50
♦ 04-06	32	34	24	21	20	15	12	7	6		58



Deployments Since September 11, 2001 (Continued)

- 24% reported having participated in Operation Enduring Freedom (Afghanistan)
 - Led by enlisted with 6 to 9 years of service, deployed, E5-E9, Navy officer, O4-O6, married with child(ren), male officer, living off base, Navy, Air Force officer, Navy enlisted, officer, married, Air Force, Air Force enlisted, and male
 - Percentage point differences over time for total, Service, and paygrade are:

Most recent HIGHER by Most recent LOWER by	Aug-04	Dec-04	Mar-05	Aug-05	Dec-05	Apr-06	Aug-06	Dec-06	Apr-07	Aug-07	Dec-07
* Total	6	7	8	10	10	10	12	12			24
• Army			5	7	5	8	8	9			21
A Navy	8	10	13	14	16	16	17	19			30
Marine Corps	11	12	10	12	13	11	10	9			12
 Air Force 				6	6	5	11	10			28

Most recent HIGHER by Most recent LOWER by	Aug-04	Dec-04	Mar-05	Aug-05	Dec-05	Apr-06	Aug-06	Dec-06	Apr-07	Aug-07	Dec-07
• E1-E4	15	14	12	12	10	9	9	8			10
▲ E5-E9			5	9	11	13	15	16			36
01-03				6				7			24
♦ 04-06	8	15						8			34



Deployments Since September 11, 2001 (Continued)

- 4% reported having participated in Operation Noble Eagle (airport security)
 - Led by Air Force officer, Navy officer, enlisted with 6 to 9 years of service, O4-O6, male officer, E5-E9, Air Force, married with child(ren), deployed, officer, Air Force enlisted, living off base, married, and male
 - Percentage point differences over time for total, Service, and paygrade are:

Most recent HIGHER by Most recent LOWER by	Aug-04	Dec-04	Mar-05	Aug-05	Dec-05	Apr-06	Aug-06	Dec-06	Apr-07	Aug-07	Dec-07
* Total	2	2	3	3	3	3	3	3			4
• Army											2
🔺 Navy	6		7	7	7	6	5	8			5
Marine Corps											1
 Air Force 					3		3	3			6
Most recent HIGHER by Most recent LOWER by	Aug-04	Dec-04	Mar-05	Aug-05	Dec-05	Apr-06	Aug-06	Dec-06	Apr-07	Aug-07	Dec-07
• E1-E4											1
▲ E5-E9	3		4	5	7	5	5	7			6
01-03											5
• 04-06				5	4	4		7			6



- At least a quarter of members who were deployed at least once since 9-11-01 reported being deployed to Iraq (65%), North African, Near Eastern, or South Asian country (36%), and in one of the 50 states, DC, Puerto Rico, or a U.S. territory (27%)
 - Percentage point differences over time for total are:

Most recent HIGHER than Most recent LOWER than	Aug-04	Dec-04	Mar-05	Aug-05	Dec-05	Apr-06	Aug-06	Dec-06	Apr-07	Aug-07	Dec-07
🔺 Iraq	12	13	13	12	11	9	8	6			65
* Other North African, Near Eastern or South Asian country	9	9	5		4			5			36
In one of the 50 states, D.C., Puerto Rico, or a U.S. territory or possession	5		4	4	4			4			27
East Asia and Pacific	6										23
Afghanistan	4		6	3	5	4	5				20
◆ Europe											18
Other or not sure	4	7	6	6	7	5					8
+ Former Soviet Union											4
▲ Western Hemisphere											4
Sub-Saharan Africa											3



TEMPO Summary of Findings

December 2007

- Members who have been away at least once since 9-11-2001 reported being deployed an average of 2.3 times and an average of 428 days
 - Number of times led by Navy enlisted, Navy, enlisted with 6 to 9 years of service, Marine Corps officer, E5-E9, living overseas, Navy officer, male officer, living off base, married with child(ren), married, male, deployed, and male enlisted
 - Number of days led by Army, enlisted with 6 to 9 years of service, E5-E9, Marine Corps officer, deployed, male officer, married with child(ren), officer, married, male, living off base, and male enlisted



- 88% of members away at least once since 9-11-2001 reported being deployed to a combat zone or imminent danger/hostile fire area for an average of 328 days
 - Percent deployed to a combat zone led by Marine Corps officer, Army, deployed, Marine Corps, male officer, and male
 - Average days led by Army, enlisted with 6 to 9 years of service, deployed, E5-E9, married with child(ren), married, male enlisted, and male
 - Percentage point differences for being deployed to a combat zone over time for total, Service, and paygrade are:

Most recent HIGHER by Most recent LOWER by	Aug-04	Dec-04	Mar-05	Aug-05	Dec-05	Apr-06	Aug-06	Dec-06	Apr-07	Aug-07	Dec-07
* Total	7	8	9	8	8	5	4				88
• Army	6		4	6	6	3					96
🔺 Navy			9	8	10						78
Marine Corps	12	14	14	11	9						92
 Air Force 	8	11	11	10	8	6					84
Most recent HIGHER by	Aug-04	Dec-04	Mar-05	Aug-05	Dec-05	Apr-06	Aug-06	Dec-06	Apr-07	Aug-07	Dec-07
• E1-E4			8	9	10						86
▲ E5-E9	8	7	10	8	7	6	5				89
01-03				8	6						89
♦ 04-06	11		11	9	9	6					89



- 57% of members away at least once since 9-11-2001 reported being involved in combat operations
 - Led by Army enlisted, Army, Marine Corps officer, Army officer, Marine Corps, deployed, living on base, male, and living in the US
 - Percentage point differences over time for total, Service, and paygrade are:

Most recent HIGHER by Most recent LOWER by	Aug-04	Dec-04	Mar-05	Aug-05	Dec-05	Apr-06	Aug-06	Dec-06	Apr-07	Aug-07	Dec-07
* Total			4	6	5						57
• Army				6	6						75
A Navy											42
Marine Corps											63
 Air Force 											34

Most recent HIGHER by Most recent LOWER by	Aug-04	Dec-04	Mar-05	Aug-05	Dec-05	Apr-06	Aug-06	Dec-06	Apr-07	Aug-07	Dec-07
• E1-E4											57
▲ E5-E9			6	6	5		5				57
01-03											57
♦ 04-06				10							53



- 41% of members away at least once since 9-11-2001 reported deployments were longer than expected
 - Led by enlisted with 6 to 9 years of service, Army enlisted, Army, deployed, total minority, E5-E9, male enlisted, and enlisted
 - Percentage point differences over time for total, Service, and paygrade are:

Most recent HIGHER by Most recent LOWER by	Aug-04	Dec-04	Mar-05	Aug-05	Dec-05	Apr-06	Aug-06	Dec-06	Apr-07	Aug-07	Dec-07
* Total							4	6			41
• Army						9	9	12			45
A Navy											43
Marine Corps											33
 Air Force 											34

Most recent HIGHER by Most recent LOWER by	Aug-04	Dec-04	Mar-05	Aug-05	Dec-05	Apr-06	Aug-06	Dec-06	Apr-07	Aug-07	Dec-07
• E1-E4											38
▲ E5-E9								5			43
01-03											39
♦ 04-06											35



Deployments Since September 11, 2001 (Continued)

 16% of members away at least once to a combat zone or imminent danger/hostile area since 9-11-2001 reported being currently deployed to a combat zone

- Led by Army, E1-E4, living on base, deployed, single without child(ren), and single
- Percentage point differences over time for total, Service, and paygrade are:

Most recent HIGHER by Most recent LOWER by	Aug-04	Dec-04	Mar-05	Aug-05	Dec-05	Apr-06	Aug-06	Dec-06	Apr-07	Aug-07	Dec-07
* Total		5						5			16
• Army		10	6					9			28
A Navy						4					6
Marine Corps	7										5
 Air Force 											4

Most recent HIGHER by Most recent LOWER by	Aug-04	Dec-04	Mar-05	Aug-05	Dec-05	Apr-06	Aug-06	Dec-06	Apr-07	Aug-07	Dec-07
• E1-E4		10									23
▲ E5-E9											12
01-03								8			19
♦ 04-06											11



- 16% of members reported being under stop-loss at some time since 9-11-2001
 - Led by Army, married with child(ren), enlisted with 6 to 9 years of service, E5-E9, married with child(ren), O4-O6, male officer, officer, deployed, married, O1-O3, living off base, and total minority



Impact of Deployments

• At least a quarter of members who were deployed at least once since 9-11-01 reported their greatest concerns while away were *their spouse's job or education demands* (29%), *managing bills and expenses* (28%), *difficulty maintaining emotional connection with spouse or family* (27%), *their difficulty sleeping* (26%), and *safety of their family in the community* (25%)

- Percentage point differences	over time are:
--------------------------------	----------------

Most recent HIGHER by Most recent LOWER by	Aug-05	Apr-06	Apr-07	Dec-07
Spouse's job or education demands				29
Managing bills and expenses	8			28
* Your difficulty sleeping	\geq			26
 Safety of your family in their community 				25
Household repairs, yard work, or car maintenance				24
+ Your feelings of anxiety or depression	5			23
 Technical difficulties in communications with spouse or family 		4	4	21
Your feelings of loneliness	\geq			21

	Most recent HIGHER by Most recent LOWER by	Aug-05	Apr-06	Apr-07	Dec-07
•	Serious emotional problems in the family	\geq			20
	Marital problems				19
	Managing child care/child schedules	\ge			18
	Serious health problems in the family	\ge			17
	Increased need for child care	\geq			17
•	Had to find child care that was not previously needed	\geq			15
*	Birth or adoption of a child				9
	Major financial hardship or bankruptcy	4			6
	Loss of income from part-time job				4



- More than two-fifths of members deployed at least once since 9-11-01 reported they appreciated their family and friends (51%) and life (41%) more after deployment
 - Percentage point differences over time are:

Most recent HIGHER than Most recent LOWER than	Aug-05	Apr-06	Apr-07	Dec-07
* Appreciate your family and friends more	13			51
Appreciate life more	12			41
+ Have more confidence in yourself				36
▲ Get angry faster				30
Be more emotionally distant				25
Be different in another way				21
Drink more alcohol				17
Take more risks with your safety				16



- 68% of members deployed at least once since 9-11-01 but not currently deployed reported they did not want support services after returning home
 - Led by Air Force officer, Marine Corps officer, O4-O6, Navy officer, male officer, officer, O1-O3, Air Force, Army officer, Air Force enlisted, and Non-Hispanic White
 - Percentage point differences over time are:

Most recent HIGHER by Most recent LOWER by	Apr-06	Apr-07	Dec-07
 No, I did not want support services 	5		68
* Yes, and it helped			12
Yes, but it did not help	3		8
▲ Don't know			6
No, but I wanted support services			5



TEMPO

Summary of Findings

- At least one third of members who received support services after returning home from a deployment since 9-11-01 received support from *family readiness/support groups* (51%), *other military-sponsored programs* (37%), and *faith based organizations* (33%)
 - Family readiness/support groups led by Air Force officer, O1-O3, Air Force, Air Force enlisted, officer, and male officer
 - Other military-sponsored programs led by Army enlisted, Army, and male
 - Faith based organizations led by Air Force officer
- At least half of members who received support services after returning home from a deployment since 9-11-01 reported they spoke with someone about coping with stress (55%), family issues (50%), and marital issues (50%)
 - Coping with stress and marital issues led by enlisted
 - No significant differences for family issues
- 41% indicated readjustment was easy following deployment; 20% reported difficult
 - Easy led by Air Force officer, Air Force, Navy officer, Air Force enlisted, Marine Corps officer, O4-O6, male officer, O1-O3, and officer
 - Difficult led by Army enlisted, female enlisted, Army, female, E5-E9, and enlisted
 - No percentage point differences over time for *difficult* for total, Service, and paygrade



Impact of Deployments (Continued)

 More than one-third of members who were deployed at least once since 9-11-01 and had children under 22 years old reported their children had increased *fear/anxiety* (38%) and *problem behavior at home* (35%), but became *closer to family members* and had increased *pride in having a military parent* (both 31%)

- Negative percentage differences over time for total are:

Most recent HIGHER than Most recent LOWER than	Apr-06	Apr-07	Dec-07
Fear/Anxiety			38
* Problem behavior at home			35
Anger about my military requirements			27
Distress over discussions of the war in the home, school, or media			21
Problem behavior at school			21
+ Decreased academic performance			21
Decrease in being responsible			11
 Other behavior(s) 			11
Decreased closeness to family members	3		10
* Decreased closeness to friends			7
Decreased independence			7
Decreased pride in having military parent			3



TEMPO Summary of Findings

- More than three-quarters of members who were deployed at least once since 9-11-01 and had children under 22 years old reported the following factors were important for coping with deployments:
 - Spouse/guardian ability to maintain a stable household routine (84%)
 - Communications with the deployed parent (82%)
 - Spouse/guardian support for the deployment (81%)
 - Way family members deal with the deployment (80%)
 - Geographic stability during the deployment (78%)
 - No percentage differences over time for total



Details on Ops/Perstempo

- 19% to 61% reported participating in training while away in the past 12 months
 - Highest participation in *mission support TAD/TDY* (61%)
 - Lowest participation in duty in garrison (19%) and home station training (21%)
 - Percentage differences over time for total are:

Most recent HIGHER than Most recent LOWER than	Nov-03	Dec-05	Dec-07
* Mission support TAD/TDY			61
Unit training	11	4	49
+ Individual training	21		44
▲ Exercise		6	40
Home station training	8		21
Duty in garrison	6		19

- 54% of members away since 9-11-01 satisfied with deployment compensation and incentives; 25% dissatisfied
 - Satisfaction led by Marine Corps officer, Air Force officer, O4-O6, female officer, Air Force, officer, male officer, Air Force enlisted, O1-O3, Navy officer, not deployed, Marine Corps, and Army officer
 - Dissatisfaction led by Army enlisted, Army, deployed, male enlisted, E5-E9, enlisted, and male
 - 73% indicated dissatisfaction because considering risk and hardship, compensation was too little
 - No percentage differences over time for total, Service, and paygrade



- More than half of members away at least one night in the past 12 months used the Internet (93%), commercial telephones (71%), DSN telephones (57%), and postal/telegram services (52%)
 - Internet led by female, Navy officer, Army officer, O1-O3, Marine Corps officer, officer, male officer, O4-O6, deployed, and Army
 - Commercial telephones led by Navy officer, male officer, Marine Corps officer, officer, O1-O3, Army officer, O4-O6, not deployed, married with child(ren), married, and enlisted with 6 to 9 years of service
 - DSN telephones led by Air Force, female enlisted, female, deployed, total minority, Army, and married members
 - Postal/telegram services led by enlisted with 3 to 5 years of service, E1-E4, Marine Corps enlisted, Marine Corps, O1-O3, deployed, living on base, Army, and Non-Hispanic White
 - Percentage differences over time for total are:

Most recent HIGHER than Most recent LOWER than	Dec-05	Dec-07
Internet		93
Commercial telephone		71
DSN telephone		57
* Postal/telegram services		52
Military exchange-provided telephone		28
Video communications	4	15



- Highest average usage of communication services while away at least one night in the past 12 months was the Internet (210 times) and commercial telephones (124 times)
 - Internet led by Air Force officer, Navy officer, female officer, O4-O6, female, female enlisted, Air Force, officer, male officer, Navy, Air Force enlisted, Marine Corps officer, Navy enlisted, O1-O3, married with child(ren), married, and living off base
 - Commercial telephones led by not deployed, Air Force, female enlisted, female, O4-O6, married with child(ren), married, and total minority
 - Average differences over time for total are:

Most recent HIGHER than Most recent LOWER than	Dec-05	Dec-07
Internet		210
Commercial telephone	12	124
DSN telephone		94
Video Communications		65
Military exchange-provided telephone		60



- Highest average monthly cost of communication services used while away one night in the past 12 months was commercial telephones (\$31) and military exchange-provided telephones with prepaid calling cards (\$22)
 - Commercial telephones led by single with child(ren), living overseas, total minority, Army enlisted, Army, enlisted, and male enlisted
 - Military exchange-provided telephones with prepaid calling cards led by Navy enlisted, total minority, Navy, male enlisted, and enlisted
 - No average differences over time for total



- 50% to 69% satisfied with communication services while away
 - Highest satisfaction with postal/telegram services (69%) and Internet (69%)
 - Postal/telegram services led by Air Force officer, O4-O6, female officer, Army officer, officer, Marine Corps officer, male officer, Air Force, female, Air Force enlisted, married with child(ren), O1-O3, and married
 - Internet led by Marine Corps officer, O4-O6, female officer, Air Force officer, officer, male officer, Army officer, female, Navy officer, Air Force, O1-O3, married with child(ren), Air Force enlisted, married, and E5-E9
 - Lowest satisfaction with *military exchange-provided telephone* (50%) and *video communications* (53%)
 - Military exchange-provided telephone led by Marine Corps officer; no differences for video communications
 - 10% dissatisfied with postal service
 - Led by E1-E4, single, Non-Hispanic White, male enlisted, and enlisted
 - Reasons for dissatisfaction include too much delay in receiving mail (57%) and did not receive all of the letters/packages that were sent (32%)
 - No percentage differences over time for total
 - Percentage differences for satisfaction with all communication services over time were:

Most recent HIGHER than Most recent LOWER than	Dec-05	Dec-07
Postal/Telephone services		69
 Internet 	6	69
DSN telephones		61
Commercial telephones		59
Video communications		53
* Military exchange-provided telephones		50



BRIEFING OVERVIEW

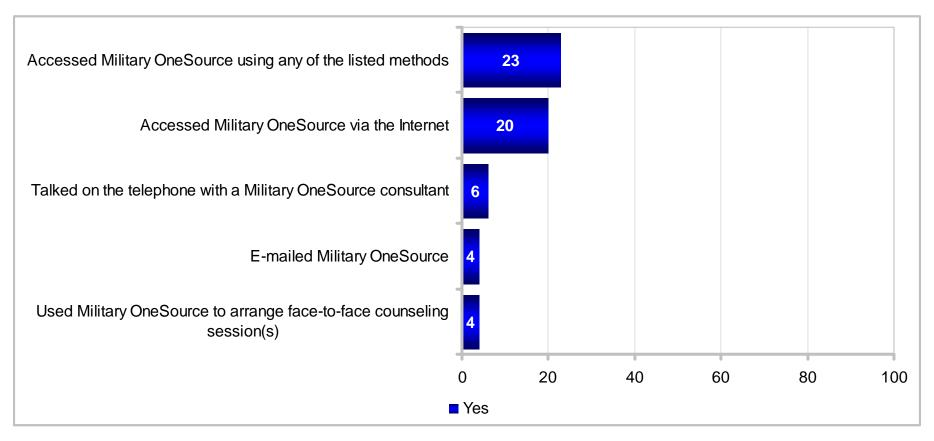
Slide

•	Introduction	
•	Тетро	
	 Deployments since September 11, 2001 	
	 Impact of deployments 	
	 Details on OPS/PERSTEMPO 	
\checkmark	Military OneSource	



Use of Military OneSource in Past 12 Months

Percent of All Active Duty Members





Use of Military OneSource in Past 12 Months

Percent of All Active Duty Members

KEY: Higher Response of Yes Lower Response of Yes	Total	Army	Navy	Marine Corps	Air Force	Enlisted 3 – 5 YOS	Enlisted 6 – 9 YOS	E1 – E4	E5 – E9	01 – 03	04 – 06	Army Enlisted	Army Officers	Navy Enlisted	Navy Officers	Marine Corps Enlisted	Marine Corps Officers	Air Force Enlisted	Air Force Officers
Accessed Military OneSource using any of the listed methods	23	23	23	18	25	19	27	17	27	24	27	22	24	23	26	18	25	25	27
Accessed Military OneSource via the Internet	20	19	23	16	23	17	23	14	25	22	26	18	22	22	25	15	24	22	26
Talked on the telephone with a Military OneSource consultant	6	8	4	6	5	6	8	6	7	5	5	9	6	4	3	6	6	5	4
E-mailed Military OneSource	4	4	4	4	4	3	4	4	4	3	3	4	3	5	3	4	3	4	3
Used Military OneSource to arrange face-to-face counseling session(s)	4	5	2	4	3	3	5	4	4	3	2	5	4	2	1	4	2	4	2



Use of Military OneSource in Past 12 Months

Percent of All Active Duty Members

KEY: Higher Response of Yes Lower Response of Yes	Total	US (Incl. Territories)	Overseas	On Base	Off Base	Non-Hispanic White	Total Minority	Enlisted	Officer	Male Enlisted	Male Officers	Female Enlisted	Female Officers	Male	Female
Accessed Military OneSource using any of the listed methods	23	23	22	19	25	22	24	22	25	21	26	28	25	22	27
Accessed Military OneSource via the Internet	20	20	21	16	23	20	22	20	24	19	24	25	23	20	25
Talked on the telephone with a Military OneSource consultant	6	7	4	6	6	6	7	6	5	6	5	8	7	6	8
E-mailed Military OneSource	4	4	4	4	4	3	5	4	3	4	3	4	4	4	4
Used Military OneSource to arrange face-to-face counseling session(s)	4	4	3	4	4	3	4	4	3	4	2	5	3	4	5



Use of Military OneSource in Past 12 Months

Percent of All Active Duty Members

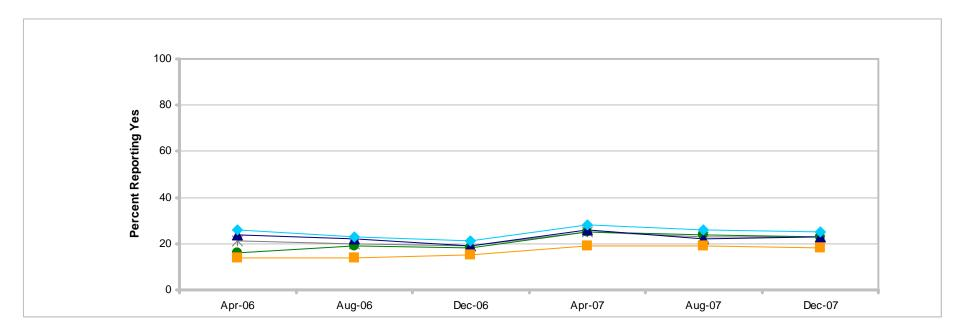
KEY: Higher Response of Yes Lower Response of Yes	Total	Deployed	Not Deployed	Single	Married	Single w/ Child(ren)	Single w/o Child(ren)	Married w/ Child(ren)	Married w/o Child(ren)
Accessed Military OneSource using any of the listed methods	23	22	24	16	27	27	14	29	22
Accessed Military OneSource via the Internet	20	19	22	14	25	22	13	27	20
Talked on the telephone with a Military OneSource consultant	6	6	6	4	7	10	4	8	6
E-mailed Military OneSource	4	3	4	3	4	3	3	4	4
Used Military OneSource to arrange face-to-face counseling session(s)	4	4	4	3	4	5	3	4	4

June 2008



Use of Military OneSource in Past 12 Months

Percent of All Active Duty Members, by Service

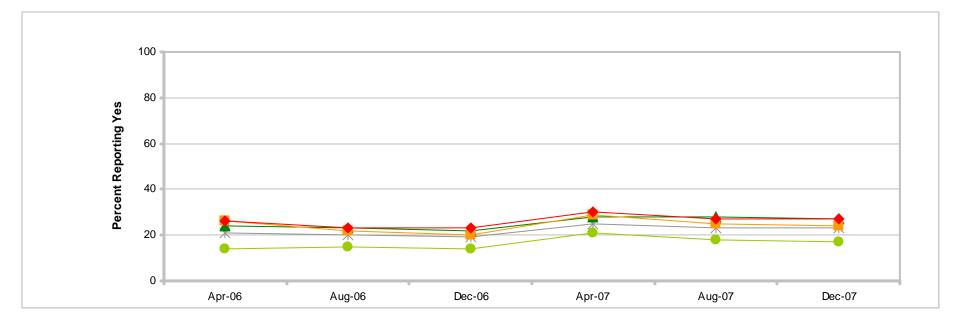


Most recent HIGHER than Most recent LOWER than	Apr-06	Aug-06	Dec-06	Apr-07	Aug-07	Dec-07
* Total	21	20	19	25	23	23
• Army	16	19	18	25	24	23
▲ Navy	24	22	19	26	22	23
Marine Corps	14	14	15	19	19	18
 Air Force 	26	23	21	28	26	25



Use of Military OneSource in Past 12 Months

Percent of All Active Duty Members, by Paygrade

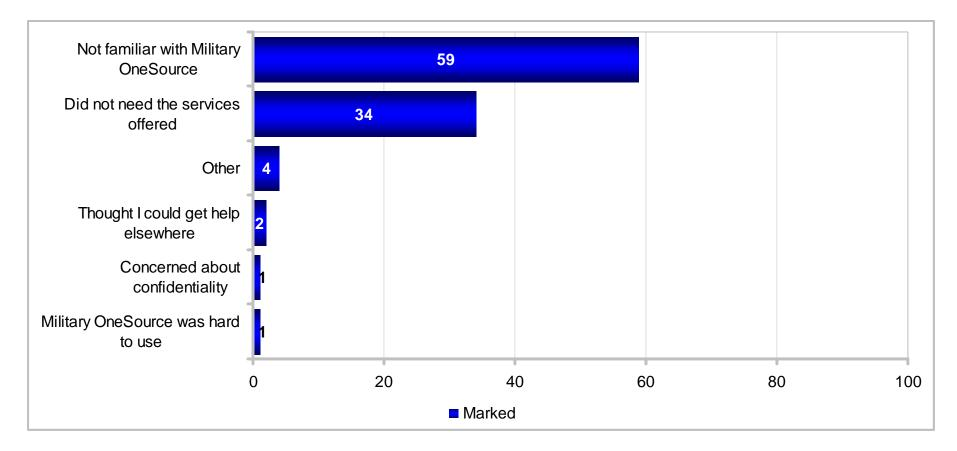


Most recent HIGHER than Most recent LOWER than	Apr-06	Aug-06	Dec-06	Apr-07	Aug-07	Dec-07
* Total	21	20	19	25	23	23
• E1-E4	14	15	14	21	18	17
▲ E5-E9	24	23	22	28	28	27
01-03	26	22	20	29	25	24
♦ O4-O6	26	23	23	30	27	27

June 2008



Reasons for Not Using Military OneSource





Reasons for Not Using Military OneSource

KEY: More Likely To Mark Less Likely To Mark	Total	Army	Navy	Marine Corps	Air Force	Enlisted 3 – 5 YOS	Enlisted 6 – 9 YOS	E1 – E4	E5 – E9	01 – 03	04 - 06	Army Enlisted	Army Officers	Navy Enlisted	Navy Officers	Marine Corps Enlisted	Marine Corps Officers	Air Force Enlisted	Air Force Officers
Not familiar with Military OneSource	59	48	73	63	62	58	60	65	55	59	56	48	46	74	65	63	62	63	62
Did not need the services offered	34	43	21	31	32	35	33	29	37	37	39	42	49	19	32	31	35	32	33
Other	4	4	3	3	3	4	4	4	4	2	2	5	2	4	1	3	1	3	3
Thought I could get help elsewhere	2	2	2	2	2	1	2	1	2	1	1	2	2	2	1	2	1	2	2
Concerned about confidentiality	1	2	1	0	1	1	1	1	1	0	1	2	1	1	1	0	0	1	1
Military OneSource was hard to use	1	1	0	0	0	1	1	1	1	0	0	1	0	0	0	0	1	0	0



Reasons for Not Using Military OneSource

KEY: More Likely To Mark Less Likely To Mark	Total	US (Incl. Territories)	Overseas	On Base	Off Base	Non-Hispanic White	Total Minority	Enlisted	Officer	Male Enlisted	Male Officers	Female Enlisted	Female Officers	Male	Female
Not familiar with Military OneSource	59	60	57	62	58	58	61	60	56	60	58	62	48	60	59
Did not need the services offered	34	33	35	31	35	36	30	33	39	33	38	32	46	33	35
Other	4	3	4	4	3	3	4	4	2	4	2	3	3	4	3
Thought I could get help elsewhere	2	2	2	2	2	2	2	2	1	2	1	2	2	2	2
Concerned about confidentiality	1	1	1	1	1	1	1	1	1	1	1	1	1	1	1
Military OneSource was hard to use	1	1	1	1	1	1	1	1	0	1	0	0	0	1	0



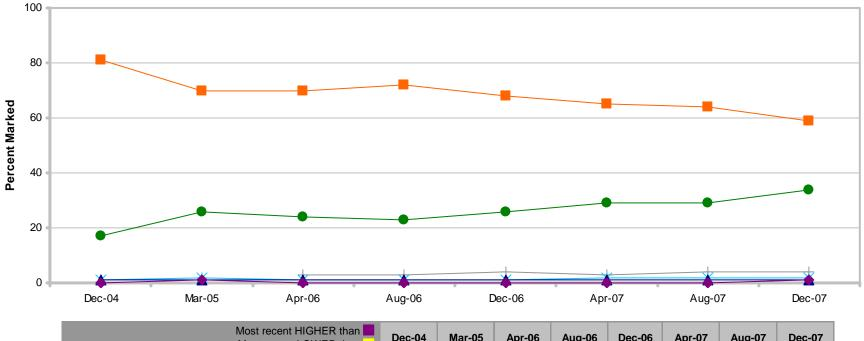
Reasons for Not Using Military OneSource

KEY: More Likely To Mark Less Likely To Mark	Total	Deployed	Not Deployed	Single	Married	Single w/ Child(ren)	Single w/o Child(ren)	Married w/ Child(ren)	Married w/o Child(ren)
Not familiar with Military OneSource	59	55	64	64	56	52	66	55	59
Did not need the services offered	34	37	31	30	36	39	29	37	35
Other	4	4	3	3	4	4	3	4	3
Thought I could get help elsewhere	2	2	2	1	2	3	1	2	2
Concerned about confidentiality	1	1	1	1	1	2	1	1	1
Military OneSource was hard to use	1	1	0	1	1	0	1	1	0



Reasons for Not Using Military OneSource

Percent of Active Duty Members Who Had Not Used Military OneSource in Past 12 Months

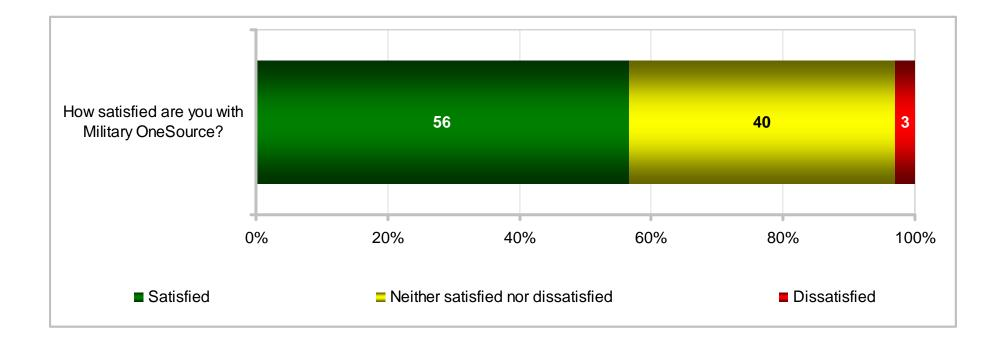


Most recent HIGHER than Most recent LOWER than	Dec-04	Mar-05	Apr-06	Aug-06	Dec-06	Apr-07	Aug-07	Dec-07
Not familiar with Military OneSource	81	70	70	72	68	65	64	59
Did not need the services offered	17	26	24	23	26	29	29	34
+ Other	\sim	\ge	3	3	4	3	4	4
* Thought I could get help elsewhere	1	2	1	1	1	2	2	2
Concerned about confidentiality	1	1	1	1	1	1	1	1
 Military OneSource was hard to use 	0	1	0	0	0	0	0	1

June 2008



Satisfaction With Military OneSource





Satisfaction With Military OneSource

KEY: Higher Response Lower Response Higher Response of	of Satisfied	Total	Army	Navy	Marine Corps	Air Force	Enlisted 3 – 5 YOS	Enlisted 6 – 9 YOS	E1 – E4	E5 – E9	01 - 03	04 - 06	Army Enlisted	Army Officers	Navy Enlisted	Navy Officers	Marine Corps Enlisted	Marine Corps Officers	Air Force Enlisted	Air Force Officers
How satisfied are you with Military	Satisfied	56	61	51	49	57	58	58	52	59	60	52	61	64	51	51	47	60	59	49
OneSource?	Dissatisfied	3	5	2	3	2	3	5	3	3	3	4	5	4	2	3	3	2	2	3

KEY: Higher Response Lower Response of Higher Response of	of Satisfied	Total	US (Incl. Territories)	Overseas	On Base	Off Base	Non-Hispanic White	Total Minority	Enlisted	Officer	Male Enlisted	Male Officers	Female Enlisted	Female Officers	Male	Female
How satisfied are you with Military	Satisfied	56	57	51	51	58	55	59	56	56	55	56	62	54	55	60
OneSource?	Dissatisfied	3	3	4	3	3	4	3	3	3	4	3	2	7	3	3



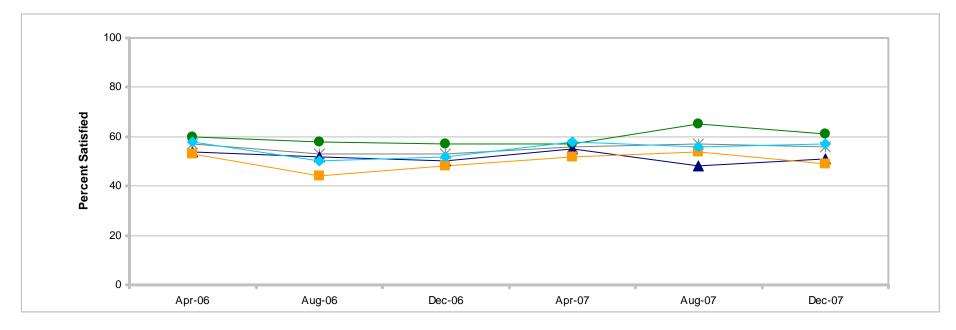
Satisfaction With Military OneSource

KEY: Higher Response Lower Response of Higher Response of	of Satisfied	Total	Deployed	Not Deployed	Single	Married	Single w/ Child(ren)	Single w/o Child(ren)	Married w/ Child(ren)	Married w/o Child(ren)
How satisfied are you with Military OneSource?SatisfiedDissatisfied		56	58	55	51	58	54	51	59	56
		3	4	3	3	3	3	3	3	3



Satisfaction With Military OneSource

Percent of Active Duty Members Who Used Military OneSource in Past 12 Months, by Service

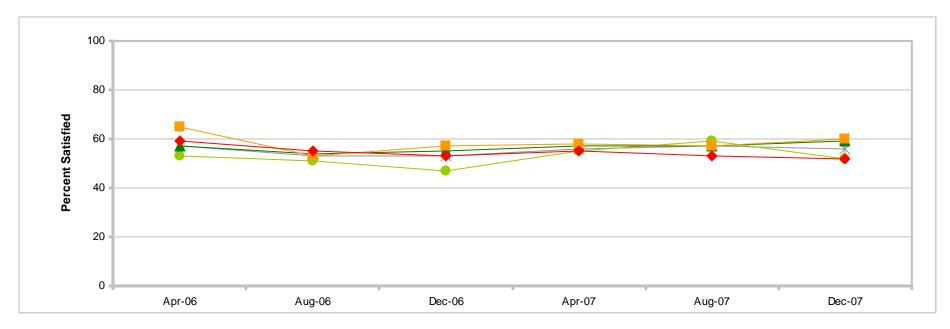


Most recent HIGHER than Most recent LOWER than	Apr-06	Aug-06	Dec-06	Apr-07	Aug-07	Dec-07
* Total	57	53	53	56	57	56
Army	60	58	57	57	65	61
▲ Navy	54	52	50	55	48	51
Marine Corps	53	44	48	52	54	49
Air Force	58	50	52	58	56	57



Satisfaction With Military OneSource

Percent of Active Duty Members Who Used Military OneSource in Past 12 Months, by Paygrade



Most recent HIGHER than Most recent LOWER than	Apr-06	Aug-06	Dec-06	Apr-07	Aug-07	Dec-07
* Total	57	53	53	56	57	56
• E1-E4	53	51	47	55	59	52
▲ E5-E9	57	54	55	57	57	59
O1-O3	65	53	57	58	57	60
♦ 04-06	59	55	53	55	53	52

June 2008

215



MILITARY ONESOURCE Summary of Findings

- 23% accessed Military One Source in the past 12 months
 - Led by married with child(ren), female enlisted, female, married, O4-O6, E5-E9, Air Force officer, enlisted with 6 to 9 years of service, male officer, officer, living off base, and Air Force
 - Most common method of accessing Military OneSource was via the Internet (20%)
 - Percentage point differences over time for accessing Military OneSource for total, Service, and paygrade are:

Most recent HIGHER by Most recent LOWER by	Apr-06	Aug-06	Dec-06	Apr-07	Aug-07	Dec-07
* Total	2	3	4	2		23
Army	7		5			23
A Navy						23
Marine Corps						18
 Air Force 						25

Most recent HIGHER by Most recent LOWER by	Apr-06	Aug-06	Dec-06	Apr-07	Aug-07	Dec-07
• E1-E4						17
▲ E5-E9		4	5			27
01-03						24
• 04-06						27



MILITARY ONESOURCE Summary of Findings

- 59% of those who had not used Military OneSource in the past 12 months said it was because they were not familiar with it
 - Led by Navy enlisted, Navy, single without child(ren), Navy officer, E1-E4, single, not deployed, Air Force enlisted, Air Force, living on base, and enlisted
 - Percentage point differences over time for total are:

Most recent HIGHER than Most recent LOWER than	Dec-04	Mar-05	Apr-06	Aug-06	Dec-06	Apr-07	Aug-07	Dec-07
Not familiar with Military OneSource	22	11	11	13	9	6	5	59
Did not need the services offered	17	8	10	11	8	5	5	34
+ Other	\geq	\succ						4
* Thought I could get help elsewhere								2
Concerned about confidentiality								1
 Military OneSource was hard to use 								1

- 56% of members who had used Military OneSource were satisfied
 - Led by Army and living off base
 - No percentage point differences over time for total, Service, and paygrade

DMDC