

Information and Technology for Better Decision Making

2012 Workplace and Gender Relations Survey of Reserve Component Members

**Survey Note and Briefing** 

#### Introduction

The Department of Defense (DoD) continues to emphasize sexual assault and sexual harassment response and prevention in the Reserve components. This survey note discusses findings from the 2012 Workplace and Gender Relations Survey of Reserve Component Members (2012 WGRR), a source of information for evaluating these programs and for assessing the gender-relations environment in the Reserves. The 2012 WGRR is the third Reserve component survey on gender-relations issues (the first Reserve component survey was administered in 2004 and the second in 2008) as mandated by U.S. Code Title 10. This survey assesses the prevalence of sexual assault and sexual harassment and other gender-related issues in the National Guard and Reserves.

This survey note and accompanying briefing (Appendix) provide information on the prevalence rates of sexual assault, sexual harassment and sexist behavior, and gender discriminatory behaviors and sex discrimination; personnel policies, practices, and training related to sexual assault and sexual harassment; and an assessment of progress.

The 2012 WGRR was fielded from April to June 2012. Completed surveys were received from 13,868 eligible respondents. The overall weighted response rate was 23%.

This survey note provides top-line results for members by gender. When 2012 WGRR questions are comparable to questions in the previous 2004 and 2008 surveys, an analysis of trends is also presented. If the questions do not have comparable trend comparisons, then only results from 2012 are presented. When a result is annotated as higher or lower than another result, the reader should understand that to be a statistically significant difference at the .05 level of significance.

#### **Overview**

The ability to calculate annual prevalence rates is a distinguishing feature of this survey. This report includes rates of unwanted sexual contact, unwanted gender-related behaviors (i.e., sexual harassment and sexist behavior), and gender discriminatory behaviors and sex discrimination experienced during the past 12 months.

**Unwanted Sexual Contact**. The 2012 WGRR survey includes a measure of unwanted sexual contact (i.e., sexual assault) originally developed for the 2006 Workplace and Gender Relations Survey of Active Duty Members. Although this term does not appear in the Uniform Code of Military Justice (UCMJ), it is used as an umbrella term intended to include certain acts prohibited by the UCMJ. For the purposes of the 2012 WGRR survey, the term "unwanted sexual contact" means intentional sexual contact that was against a person's will or which occurred when the person did not or could not consent, and includes completed or attempted sexual intercourse, sodomy (oral or anal sex), penetration by an object, and the unwanted touching of genitalia and other sexually-related areas of the

Additional details are provided in the tabulation volume (DMDC 2012a).



<u>body</u>. Members were asked questions related to personal experiences of unwanted sexual contact in the 12 months prior to taking the survey. Members who indicated they experienced unwanted sexual contact were then asked to provide details of the experience that had the greatest effect (i.e., where the situation occurred and who the offenders were). Trend comparisons on unwanted sexual contact are presented from surveys administered in 2008 and 2012. Also included for the first time in *2012 WGRR* is a measure of unwanted sexual contact prior to entering and since joining the National Guard and Reserves.

**Unwanted Gender-Related Behaviors**. The 2012 WGRR includes measures of unwanted genderrelated behaviors (i.e., sexual harassment and sexist behavior) derived from the Sexual Experiences Questionnaire (Fitzgerald et al., 1988; Fitzgerald, Gelfand, & Drasgow, 1995). To determine the extent of unwanted gender-related behaviors, members were provided a list of 12 sexual harassment behaviors and four sexist behaviors and were asked to indicate how often they had experienced the behaviors in the past 12 months. The 12 sexual harassment behaviors comprise three components of sexual harassment—crude/offensive behavior (e.g., repeatedly told sexual stories or jokes that are offensive); unwanted sexual attention (e.g., unwanted attempts to establish a romantic sexual relationship despite efforts to discourage it); and sexual coercion (e.g., treated badly for refusing to have sex). To be included in the calculation of the sexual harassment rate, members must have experienced at least one behavior defined as sexual harassment and indicated they considered some or all of the behaviors to be sexual harassment. Sexist behavior is defined as verbal and/or nonverbal behaviors that convey insulting, offensive, or condescending attitudes based on the gender of the respondent (Fitzgerald et al., 1988). Members who indicated they experienced unwanted gender related behaviors were then asked to provide details of the experience that had the greatest effect (i.e., where the situation occurred and who the offenders were). Trend comparisons on unwanted genderrelated behaviors are presented from surveys administered in 2004, 2008, and 2012.

Gender Discriminatory Behaviors and Sex Discrimination. Gender discriminatory behavior incident rates, constructed from 30 items, reflect whether members indicated they experienced gender-related insensitivity or discrimination. Members were asked to indicate if they had experienced any of the 12 behaviors or situations where they thought gender was a motivating factor during the 12 months prior to the survey. The 12 items form three incident rates—evaluation (gender was a factor in others' judgments about their military performance), assignment (gender was a factor in their perceptions that they did not get the military assignments they wanted or ones that used their skills or facilitated military career advancement), and career (gender was a factor in access to military resources and mentoring that aid in military career development). In order to be counted as having experienced sex discrimination, respondents must have indicated experiencing one of the 12 behaviors where gender was a factor and they must have indicated that they considered at least some of the behaviors experienced to have been sex discrimination. Trend comparisons are presented from surveys administered in 2004, 2008, and 2012.

#### **Survey Results**

**Unwanted Sexual Contact.** Overall, 2.8% of women and 0.5% of men indicated they experienced unwanted sexual contact in 2012. There were no statistically significant differences for women or men in the overall rate between 2008 and 2012. Of the 2.8% of women who experienced

| <b>Unwanted Sexual Contact</b> |                          |  |  |  |  |  |  |
|--------------------------------|--------------------------|--|--|--|--|--|--|
| 2008                           | 2012                     |  |  |  |  |  |  |
| Women: 3.5%<br>Men: 0.9%       | Women: 2.8%<br>Men: 0.5% |  |  |  |  |  |  |

unwanted sexual contact, 29% indicated the most serious behavior they experienced was unwanted sexual touching only, 32% indicated they experienced attempted sex, and 27% indicated they experienced completed sex. There were no statistically significant differences in the most serious behaviors for women between 2008 and 2012. Of the 0.5% of men who indicated experiencing unwanted sexual contact, 26% indicated the most serious behavior they experienced was unwanted sexual touching only and 11% indicated they experienced attempted sex. Indications of experiencing completed sex were not reportable for men. There were no statistically significant differences in the most serious behaviors for men between 2008 and 2012.

Unwanted Sexual Contact (USC) Details of the Experience That Had the Greatest Effect. Of the 2.8% of women who indicated experiencing USC, the circumstances of the experience that had the greatest effect were as follows:

- 28% indicated the situation occurred while they were activated and 16% indicated the situation occurred while they were deployed (both unchanged from 2008).
- 87% identified the offender(s) as male only (12 percentage points lower than 2008), 3% female only (unchanged from 2008), and 9% both male and females (unchanged from 2008).
- The top three types of offenders indicated were: military coworker(s) (49% unchanged from 2008), another military person(s) of higher rank/grade who was not in their chain of command (37% 29 percentage points lower than 2008), and someone in their military chain of command (30% unchanged from 2008).
- 2% indicated the offender used drugs to knock them out, <1% indicated they or the offender had been using drugs before the incident, and 46% indicated they or the offender had been drinking alcohol before the incident.
- 46% indicated the offender used some degree of physical force, 17% indicated the offender threatened to ruin their reputation if they did not consent, and 9% indicated the offender threatened to physically harm them if they did not consent (all unchanged from 2008).
- 39% indicated that the offender sexually harassed them before or after the situation; 4% indicated the offender stalked them; and 22% indicated the offender both sexually harassed and stalked them.
- 10% indicated they reported the incident to a military authority or organization only and 10% reported to both a civilian and a military authority or organization.
  - o Of the 20% of women who reported to a military authority, 34% made only a restricted report; 46% only an unrestricted report; and 20% a converted report.
    - The main reasons these women chose to report the incident were: to stop the offender from hurting others (90%), to seek closure on the incident (88%), and to stop the offender from hurting them again (87%).

• Of the 80% of women who did not report to a military authority, the main reasons they chose not to report the incident were: they did not want anyone to know (69%), they felt uncomfortable making a report (66%), and they were afraid of retaliation/reprisals from the person(s) who did it or from their friends (59%; all unchanged from 2008).

Of the 0.5% of men who indicated experiencing USC, the circumstances of their experience that had the greatest effect were as follows:<sup>2</sup>

- 49% indicated the situation occurred while they were activated and 26% indicated the situation occurred while they were deployed (both unchanged from 2008).
- The top three types of offenders indicated were: their military coworker(s) (51%), their military subordinate (31%), and other military person (23%; all unchanged from 2008).
- 2% indicated the offender used drugs to knock them out, 17% indicated they or the offender had been drinking alcohol before the incident, and 2% indicated they or the offender had been using drugs before the incident.
- 16% indicated the offender threatened to physically harm them if they did not consent, 14% indicated the offender used some degree of physical force, and 11% indicated the offender threatened to ruin their reputation if they did not consent (all unchanged from 2008).
- 14% indicated that the offender sexually harassed them before or after the situation and 15% indicated the offender both sexually harassed and stalked them.

**Unwanted Sexual Contact Prior To Joining and Since Joining Military.** Twenty-five percent of women and 4% of men indicated they experienced unwanted sexual contact prior to entry into the military. Including experiences of unwanted sexual contact in the past 12 months, 18% of women and 2% of men indicated they experienced unwanted sexual contact since joining military.<sup>3</sup>

Unwanted Gender-Related Behaviors. Eighteen percent of women and 2% of men indicated experiencing sexual harassment in past 12 months (both unchanged from 2008 and 2004). Thirty-one percent of women (7 percentage points lower than 2008 and 2004) and 15% of men (5 percentage points lower than 2008 and 6 percentage points lower than 2004) indicated experiencing crude/ offensive behavior. Seventeen percent of women (unchanged from 2008 and 5 percentage points lower than 2004) and 3% of men (2 percentage points lower than 2008 and unchanged since 2004) indicated experiencing unwanted sexual attention. Six percent of women and 2% of men indicated experiencing sexual coercion (both unchanged from 2008 and 2004). Thirty-four percent of women (7 percentage points lower than 2008 and 6 percentage points lower than 2004) and 10% of men (4 percentage points lower than 2008 and 2004) indicated experiencing sexist behavior. Overall, 41% of women and 18% of men experienced one or more of the unwanted gender-related behaviors (crude/offensive behavior, unwanted sexual attention, sexual coercion, and/or sexist behavior).

<sup>&</sup>lt;sup>3</sup> This variable was constructed by combining the unwanted sexual contact (USC) rate for the past 12 months with Q116 that asked members, who did not experience USC in the past 12 months, if they have experienced USC since joining the military. This variable is designed to give an overall percentage of Reserve component men and women who had experienced USC in their military career.



<sup>&</sup>lt;sup>2</sup> Some results are not reportable for men because of a small number of respondents.

Unwanted Gender-Related Behavior (UGR) Details of the Experience That Had the Greatest Effect. Of the 41% of women who experienced UGR (crude/offensive behavior, unwanted sexual attention, sexual coercion, and/or sexist behavior), the circumstances of their experience that had the greatest effect were as follows:

- 85% indicated the situation occurred during duty hours and 81% indicated at their military work (both unchanged from 2008).
- 59% indicated the offender(s) was a military coworker (unchanged from 2008 and 2004).
- 22% indicated they reported the incident to a military authority or organization and 9% reported to both a civilian and a military authority or organization (both unchanged from 2008).
  - Of the 31% of women who reported to a military authority, 57% indicated the situation was resolved informally; 52% indicated the situation was/is being corrected; and 28% indicated their complaint was/is being investigated.
- Of the 79% of women who did not report to a military authority, the main reasons they chose not to report the incident were: they took care of the problem themselves (58% unchanged from 2008 and 6 percentage points lower than 2004) and they thought it was not important enough to report (56% 10 percentage points lower than 2008 and unchanged from 2004).

Of the 18% of men who experienced UGR (crude/offensive behavior, unwanted sexual attention, sexual coercion, and/or sexist behavior), the circumstances of their experience that had the greatest effect were as follows:

- 75% indicated the situation occurred during duty hours and 74% at their military work (both unchanged from 2008).
- 49% indicated the offender(s) was a military coworker (unchanged from 2008 and 18 percentage points lower than 2004).
- 11% indicated they reported the incident to a military authority or organization and 6% reported to both a civilian and a military authority or organization (both unchanged from 2008).
  - Of the 17% of men who reported to a military authority, 59% indicated the situation was resolved informally; 54% indicated the situation was/is being corrected; and 29% indicated their complaint was/is being investigated.
- Of the 83% of men who did not report to a military authority, the main reasons they chose not to report the incident were: they thought it was not important enough to report (54% 10 percentage points lower than 2008 and 20 percentage points lower than 2004) and they took care of the problem themselves (43% unchanged from 2008 and 17 percentage points lower than 2004).

**Gender Discriminatory Behaviors and Sex Discrimination.** Twelve percent of women and 2% of men indicated experiencing sex discrimination in the past 12 months (both unchanged from 2008 and 2004). Seven percent of women and 2% of men indicated experiencing evaluation discrimination

(both unchanged from 2008 and 2 percentage points lower than 2004); 6% of women (unchanged from 2008 and 2 percentage points lower than 2004) and 1% of men (unchanged from 2008 and 2004) indicated experiencing assignment discrimination; and 6% of women (unchanged from 2008 and 3 percentage points lower than 2004) and 1% of men (unchanged from 2008 and 2 percentage points lower than 2004) indicated experiencing career discrimination.

**Personnel Policies, Practices, and Training.** Reserve component members were asked their perceptions of policies, practices, and training related to sexual assault and sexual harassment:

- 68% of women (11 percentage points higher than 2008) and 76% of men (7 percentage points higher than 2008) indicated they would feel free to report sexual assault without fear of reprisals to a large extent; 66% of women and 76% of men indicated their complaints about sexual harassment would be taken seriously to a large extent (both unchanged from 2008); and 65% of women (10 percentage points higher than 2008) and 75% of men (9 percentage points higher than 2008) would feel free to report sexual harassment without fear of reprisals to a large extent.
- 87% of women and 93% of men agree their leadership would respond appropriately in the event a sexual assault was reported; 86% of women and 92% of men agree their unit commander would respond appropriately in the event a sexual assault was reported; and 84% of women and 90% of men agree their leadership promotes a climate that is free of sexual assault.
- 69% of women and 72% of men indicated they are aware of the Safe Helpline, 60% of women and 68% of men were aware of the Sexual Assault Prevention Web site (www.myduty.mil), and 59% of women and 66% of men were aware of their installation's Sexual Assault Awareness Month programs.
- 70% of women (unchanged from 2008 and 8 percentage points higher than 2004) and 79% of men (6 percentage points higher than 2008 and 8 percentage points higher than 2004) indicated their immediate military supervisor makes honest and reasonable efforts to stop sexual harassment; 69% of women (6 percentage points higher than 2008 and 10 percentage points higher than 2004) and 79% of men (7 percentage points higher than 2008 and 10 percentage points higher than 2004) indicated their senior leadership of their Reserve component makes honest and reasonable efforts to stop sexual harassment; and 67% of women (5 percentage points higher than 2008 and 11 percentage points higher than 2004) and 77% of men (7 percentage points higher than 2008 and 11 percentage points higher than 2004) indicated their senior leadership of their installation/ship makes honest and reasonable efforts to stop sexual harassment.
- 93% of women (14 percentage points higher than 2008) and 94% of men (10 percentage points higher than 2008) indicated they had sexual assault training in the past 12 months.
  - Of those women who had training in the past 12 months, the top three aspects of sexual assault training were: it teaches how to avoid situations that might increase the risk of sexual assault (93% unchanged from 2008), it teaches that the consumption of alcohol might increase the likelihood of sexual assault (93%), and it provides a good understanding of what actions are considered sexual assault (93% unchanged from 2008).

- Of those men who had training in the past 12 months, the top two aspects of sexual assault training were: it teaches that the consumption of alcohol might increase the likelihood of sexual assault (94%) and it provides a good understanding of what actions are considered sexual assault (94% unchanged from 2008).
- 95% of women (8 percentage points higher than 2008 and 23 percentage points higher than 2004) and 96% of men (5 percentage points higher than 2008 and 23 percentage points higher than 2004) indicated they had sexual harassment training in the past 12 months.
  - Of those women who had training in the past 12 months, the top three aspects of sexual harassment training were: provides a good understanding of what words and actions are considered sexual harassment (92% unchanged from 2008 and 9 percentage points higher than 2004), teaches that sexual harassment reduces the cohesion and effectiveness of their component as a whole (92% 5 percentage points higher than 2008 and 11 percentage points higher than 2004), and identifies behaviors that are offensive to others and should not be tolerated (92% unchanged from 2008 and 7 percentage points higher than 2004).
  - Of those men who had training in the past 12 months, the top four aspects of sexual harassment training were: provides information about policies, procedures, and consequences of sexual harassment (93% 3 percentage points higher than 2008 and 8 percentage points higher than 2004); teaches that sexual harassment reduces the cohesion and effectiveness of their component as whole (93% 3 percentage points higher than 2008 and 9 percentage points higher than 2004); provides a good understanding of what words and actions are considered sexual harassment (93% 3 percentage points higher than 2008 and 9 percentage points higher than 2004); and identifies behaviors that are offensive to others and should not be tolerated (93% 2 percentage points higher than 2008 and 7 percentage points higher than 2004).

**Assessment of Progress.** Seventeen percent of women and 28% of men indicated sexual harassment in the nation is less of a problem today than four years ago. Fourteen percent of women and 26% of men indicated sexual assault in the nation is less of a problem today than four years ago. Twenty-eight percent of women and 39% of men indicated sexual assault in the military is less of a problem today than four years ago. Twenty-eight percent of women and 38% of men indicated sexual harassment in the military is less of a problem today than four years ago.

#### **Survey Methodology**

**Statistical Design**. The target population for the *2012 WGRR* consisted of members from the Selected Reserve in Reserve Units, Active Guard/Reserve (AGR/FTS/AR;<sup>4</sup> Title 10 and Title 32), and Individual Mobilization Augmentee (IMA), programs from the Army National Guard (ARNG), U.S. Army Reserve (USAR), U.S. Navy Reserve (USNR), U.S. Marine Corps Reserve (USMCR), Air National Guard (ANG), U.S. Air Force Reserve (USAFR), and U.S. Coast Guard Reserve (USCGR), who had at least 6 months of service at the time the questionnaire was first fielded, and were below flag rank. The total sample consisted of 75,436 individuals drawn from the sample frame constructed

<sup>&</sup>lt;sup>4</sup> Names for this program vary among Reserve components: AGR/FTS/AR is a combination of Active Guard/Reserve (AGR), Full-Time Support (FTS), and Active Reserve (AR).



from the Defense Manpower Data Center's *Reserve Component Common Personnel Data System*. Members of the sample became ineligible if they indicated in the survey or by other contact (e.g., emails or telephone calls to the data collection contractor) they were not in a Reserve component as of the first day of the survey, April 23, 2012 (0.63% of sample). Completed surveys (defined as 50% or more of the survey questions asked of all participants are answered, including at least one valid response on the critical unwanted sexual contact question) were received from 13,868 eligible DoD respondents. The overall weighted response rate for eligibles, corrected for nonproportional sampling, was 23%.<sup>5</sup>

**Presentation of Results**. Each finding in 2012 WGRR is presented in graphical or tabular form along with its margin of error. The margin of error represents the degree of certainty that the percentage or mean would fall within the interval in repeated samples of the population. For example, if 55% of individuals selected an answer and the margin of error was  $\pm 3$ , in repeated surveyed samples from the population the percentage of individuals selecting the same answer would be between 52% (55 minus 3) and 58% (55 plus 3) in 95% of the samples. Because the results of comparisons are based on a weighted, representative sample, the reader can infer that the results generalize to the National Guard and Reserve, within the margin of error. The annotation "NR" used throughout the Appendix indicates that a specific result is not reportable due to low reliability.

**Statistical Comparisons**. When comparing results across survey years (e.g., 2012 compared to 2008), statistical tests for differences between means are used. All comparisons are made at the .05 level of significance.

#### References

DMDC. (2012a). 2012 Workplace and Gender Relations Survey of Reserve Component Members: Tabulation Volume (Report No. 2012-050). Alexandria, VA: DMDC.

DMDC. (2012b). 2012 Workplace and Gender Relations Survey of Reserve Component Members: Administration, datasets, and codebook (Report No. 2012-051). Alexandria, VA: DMDC.

DMDC. (2012c). 2012 Workplace and Gender Relations Survey of Reserve Component Members: Statistical methodology report (Report No. 2012-052). Alexandria, VA: DMDC.

Fitzgerald, L. F., Gelfand, M. J., & Drasgow, F. (1995). Measuring sexual harassment: Theoretical and psychometric advances. *Basic and Applied Social Psychology*, 17, 425-445.

Fitzgerald, L. F., Shullman, S. L., Bally, N., Richards, M., Swecker, J, Gold, Y., Ormerod, M., & Weitzman, L. (1988). The incidence and dimensions of sexual harassment in academia and the workplace. *Journal of Vocational Behavior*, *32*, 152-175.

Prepared by: Natalie Namrow and Lindsay Rock
Survey Design, Analysis, & Operations Branch
Human Resources Strategic Assessment Program, DMDC

<sup>&</sup>lt;sup>5</sup> Additional details on coding are provided in DMDC 2012b and additional details on sampling and weighting are provided in DMDC 2012c.

For further information, see <a href="http://www.dmdc.osd.mil/surveys">http://www.dmdc.osd.mil/surveys</a>.

Additional copies of this report may be obtained from:

Defense Technical Information Center

ATTN: DTIC-BRR

8725 John J. Kingman Rd., Suite #0944

Ft. Belvoir, VA 22060-6218

Or from:

http://www.dtic.mil/dtic/order.html

Ask for Report by ADA 575 622



Briefing on Sexual Assault and Sexual Harassment



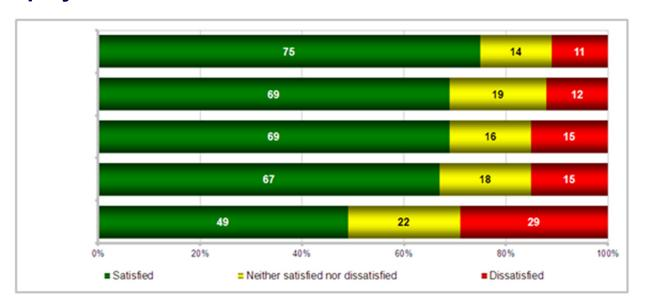
# **Contents**

|   |  | Slide |
|---|--|-------|
| • | Introduction   | 3     |
| • | Unwanted Sexual Contact                                | 9     |
| • | Unwanted Gender-Related Behaviors                      | 106   |
| • | Gender Discriminatory Behaviors and Sex Discrimination | 239   |
|   | Personnel Policies, Practices, and Training            |       |
|   | Assessment of Progress                                 |       |

- Web-based, Reserve component survey fielded April 23 June 28, 2012
- 75K Reserve component members surveyed, weighted response rate of 23%
- Briefing includes results from survey items related to sexual assault; sexual harassment; gender discriminatory behaviors and sex discrimination; personnel policies, practices, and training related to sexual assault and sexual harassment; and assessment of progress
- For each survey item, briefing includes the following:
  - Graphic displays of overall results by gender
  - When data are reportable, tables showing results by reporting categories (e.g., Reserve component by gender and paygrade by gender)
  - When applicable, trend analysis
  - Summary of findings

# **Briefing Includes**

Graphic displays of overall results



Margins of error range from ±1% to ±2%



Percentages are reported with margins of error based on 95% confidence intervals. The range of margin of error is presented for the question or group of questions/subitems.



# **Briefing Includes**

- Tables showing results by reporting categories (e.g., Reserve component by gender and paygrade by gender)
  - Statistical tests used to compare each subgroup to its respective "all other" group (i.e., to all others not in the subgroup)
    - For example, ARNG Women's "all other" comparison group is USAR Women, USNR Women, USMCR Women, ANG Women, and USAFR Women
  - Results of statistical tests are shown by color coding significant differences among reporting categories of 2% or more
  - Results are not presented if the question does not apply to the reporting category or if the estimate is unstable
    - "NR" indicates the estimate is not reportable because it was based on fewer than 15 respondents or the relative standard error was high
    - "NA" indicates the response option was Not Applicable because the question did not apply to respondents in the reporting category based on answers to previous questions

| DoD Reserve Women  KEY:  Higher Response of Yes  Lower Response of Yes | Total Women | ARNG Women | USAR Women | USNR Women | USMCR Women | ANG Women | USAFR Women | E1 – E4 Women | E5 – E9 Women | O1 – O3 Women | 04 – 06 Women |
|--|-------------|------------|------------|------------|-------------|-----------|-------------|---------------|---------------|---------------|---------------|
| At your civilian job   | 24          | 22         | 24         | 21         | 9           | 30        | 34          | 21            | 28            | 22            | 25            |
| In your or someone else's quarters/home                                | 13          | 14         | 16         | 13         | 12          | 6         | 11          | 16            | 14            | 8             | 7             |
| At your civilian school  | 7           | 9          | 5          | 7          | 4           | 5         | 5           | 11            | 5             | 4             | 1             |

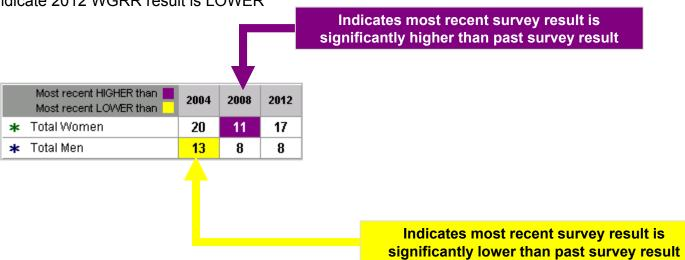




# **Briefing Includes**

#### Trends are shown as estimated percentages or means

- Statistical tests used to compare current results with all previous survey administrations (2008 and 2004)
  - Purple cells indicate 2012 WGRR result is HIGHER
  - Yellow cells indicate 2012 WGRR result is LOWER.



# **Summary of findings**

 Overall results followed by a listing of reporting categories and trend year comparisons that are statistically significant



# **INTRODUCTION**Reporting Categories

| Reserve<br>Component by<br>Gender |
|-----------------------------------|
| ARNG Women                        |
| USAR Women                        |
| USNR Women                        |
| USMCR Women                       |
| ANG Women                         |
| USAFR Women                       |
| ARNG Men                          |
| USAR Men                          |
| USNR Men                          |
| USMCR Men                         |
| ANG Men                           |
| USAFR Men                         |
|                                   |

| Gender by<br>Paygrade |
|-----------------------|
| E1-E4 Women           |
| E5–E9 Women           |
| O1–O3 Women           |
| O4-O6 Women           |
| E1-E4 Men             |
| E5–E9 Men             |
| O1-O3 Men             |
| O4-O6 Men             |



# **Contents**

|              |  | Slide |
|--------------|--|-------|
| •            | Introduction   | 3     |
| $\checkmark$ | Unwanted Sexual Contact  | 9     |
|              | Unwanted Sexual Contact Incident Rate  | 10    |
|              | <ul> <li>Most Serious Unwanted Sexual Contact Behavior Experienced in the One Situation</li> </ul>     | 14    |
|              | - Location Where the One Situation Occurred  | 20    |
|              | - Characteristics of the Military Setting Where the One Situation Occurred                             | 23    |
|              | Status When the One Situation Occurred   |       |
|              | Multiple Offenders Involved in the One Situation   | 29    |
|              | Gender of Offender(s) in the One Situation   | 31    |
|              | Offender(s) in the One Situation   | 35    |
|              | Knock Out Drugs Used in the One Situation  | 46    |
|              | Alcohol Used in the One Situation  | 48    |
|              | Drugs Used in the One Situation  | 50    |
|              | Threats/Force Used in the One Situation  | 52    |
|              | <ul> <li>Sexual Harassment or Stalking by the Offender Before/After the One Situation</li> </ul>       | 57    |
|              | Negative Actions as a Result of the One Situation  | 59    |
|              | <ul> <li>Reported the One Situation to a Civilian or Military Individual/Organization</li> </ul>       | 61    |
|              | Type of Report Made to a Military Authority in the One Situation                                       | 62    |
|              | When the One Situation Was Reported to a Military Authority  |       |
|              | Level of Satisfaction With Sexual Assault Services in the One Situation                                | 64    |
|              | Offered Sexual Assault Services When Reporting the One Situation                                       |       |
|              | Reasons for Reporting the Situation to a Military Authority  |       |
|              | Reasons for Not Reporting the Situation to a Military Authority  |       |
|              | Would Make Same Reporting Decision Again in the One Situation  | 84    |
|              | Unwanted Sexual Contact Rate Prior to Entering the Military  | 85    |
|              | <ul> <li>Unwanted Sexual Contact Rate Since Joining the Military (Including Past 12 Months)</li> </ul> |       |
|              | - Summary of Findings  | 91    |
| •            | Unwanted Gender-Related Behaviors  |       |
| •            | Gender Discriminatory Behaviors and Sex Discrimination   | 239   |
| •            | Personnel Policies, Practices, and Training  | 253   |
| •            | Assessment of Progress   | 369   |





# **Unwanted Sexual Contact Incident Rates**

#### Definition and measure of unwanted sexual contact:

- The 2012 WGRR survey includes a measure of unwanted sexual contact (i.e., sexual assault). Although this term does
  not appear in the Uniform Code of Military Justice (UCMJ), it is used to refer to a range of activities and is an umbrella
  term intended to include certain acts prohibited by the UCMJ.
- Unwanted sexual contact is measured in the 2012 WGRR survey by asking members to refer to experiences in the past 12 months in which they experienced any of the following intentional sexual contacts that were against their will or which occurred when they did not or could not consent in which someone...
  - Sexually touched them (e.g., intentional touching of genitalia, breasts, or buttocks) or made them sexually touch someone,
  - Attempted to make them have sexual intercourse, but was not successful,
  - Made them have sexual intercourse,
  - Attempted to make them perform or receive oral sex, anal sex, or penetration by a finger or object, but was not successful, or
  - Made them perform or receive oral sex, anal sex, or penetration by a finger or object.
- A member is counted in the unwanted sexual contact incident rate if he or she replied "yes" to any of the behaviors listed.

#### Unwanted sexual contact one situation:

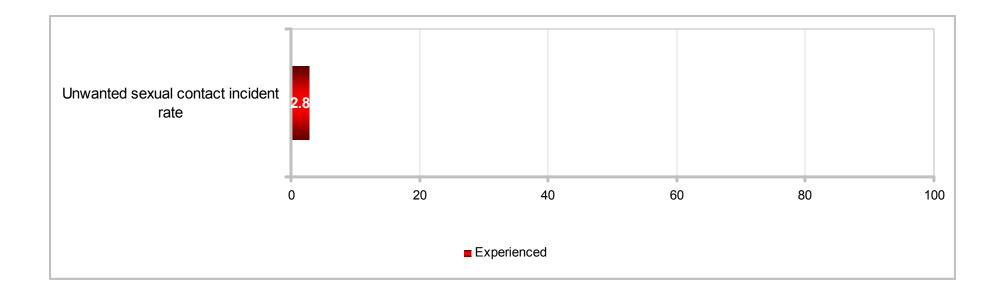
- On the survey, members who had indicated they experienced USC were asked to consider the "one situation" occurring the past 12 months that had the greatest effect on them. With that one situation in mind, members then reported on the circumstances surrounding that experience (e.g., who were the offenders, where did the behaviors occur, were drugs/alcohol involved, was the experience reported, and were there any repercussions because of reporting the incident)
  - Results on the one situation of USC are not reportable for women or men by Reserve component and paygrade

HUMAN RELATIONS SURVEYS



# **Unwanted Sexual Contact Incident Rate**

#### **Percent of All Reserve Component Women**

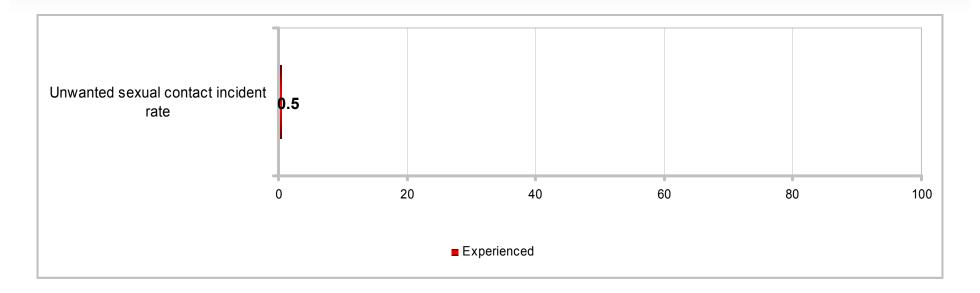


• 2.8% of women indicated experiencing USC the past 12 months



# **Unwanted Sexual Contact Incident Rate**

#### **Percent of All Reserve Component Men**



• 0.5% of men indicated experiencing USC the past 12 months

# **Unwanted Sexual Contact Incident Rate**

**Percent of All Reserve Component Members** 

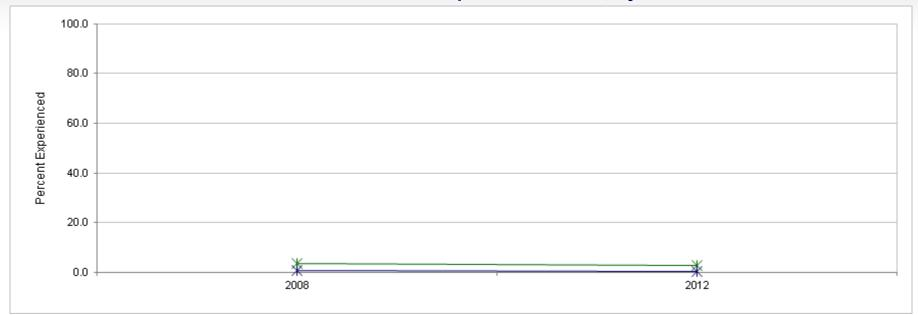
| DoD Reserve Women  KEY: Higher Response of Experienced Lover Response of Experienced Unwanted sexual contact incident rate  | 8.2 Total Women | 2.5 ARNG Women | 5.8 USAR Women | 0.2 USNR Women | USMCR Women | 4.5 ANG Women | USAFR Women | 9.5 E1 – E4 Women | 2.6 E5 – E9 Women | 2.1 O1 - O3 Women | 1.7 O4 - O6 Women |
|---|-----------------|----------------|----------------|----------------|-------------|---------------|-------------|-------------------|-------------------|-------------------|-------------------|
| DoD Reserve Men  KEY:  Higher Response of Experienced  Lover Response of Experienced  Unwanted sexual contact incident rate | c. Total Men    | 9 ARNG Men     | C USAR Men     | 9.0 USNR Men   | C USMCR Men | 0.1           | C USAFR Men | 5.0 E1 – E4 Men   | 9. E5 – E9 Men    | 01 - 03 Men       | 6.0 O4 – O6 Men   |

• There are no statistically significant differences for women or men by Reserve component or by paygrade



# **Unwanted Sexual Contact Incident Rate**

Percent of All Reserve Component Members, by Gender



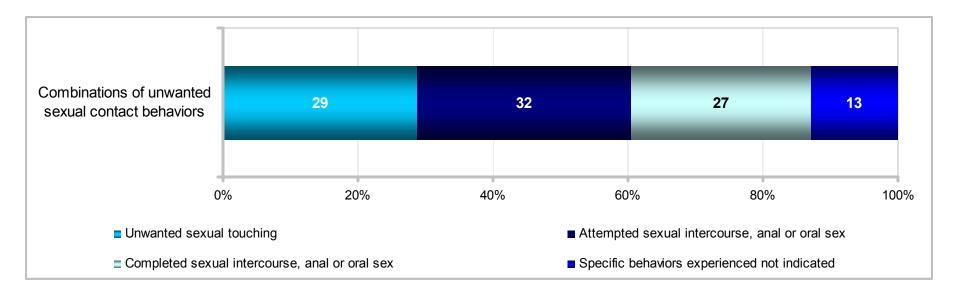
| Most recent HIGHER than Most recent LOWER than | 2008 | 2012 |
|--|------|------|
| * Total Women                                  | 3.5  | 2.8  |
| * Total Men                                    | 0.9  | 0.5  |

 There are no statistically significant differences for women or men between 2012 and 2008

WGRR 2012 Q73

# Most Serious Unwanted Sexual Contact Behaviors Experienced in the One Situation

**Percent of Reserve Component Women Who Experienced Unwanted Sexual Contact** 

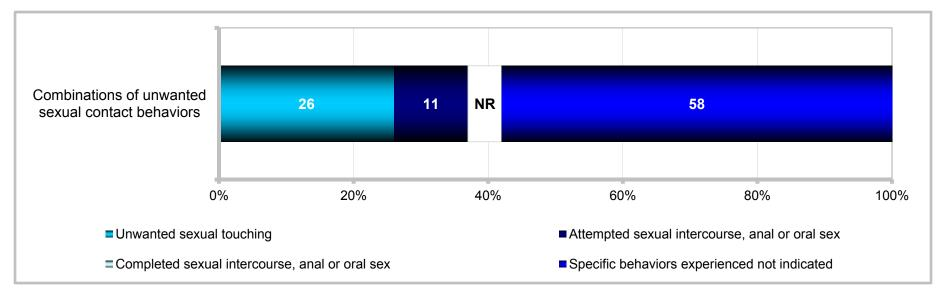


#### Of the 2.8% of women who experienced USC:

- 29% indicated experiencing unwanted sexual touching
- 32% indicated experiencing attempted sexual intercourse, anal or oral sex
- 27% indicated experiencing completed sexual intercourse, anal or oral sex
- 13% did not indicate what behaviors they experienced

# Most Serious Unwanted Sexual Contact Behaviors Experienced in the One Situation

Percent of Reserve Component Men Who Experienced Unwanted Sexual Contact

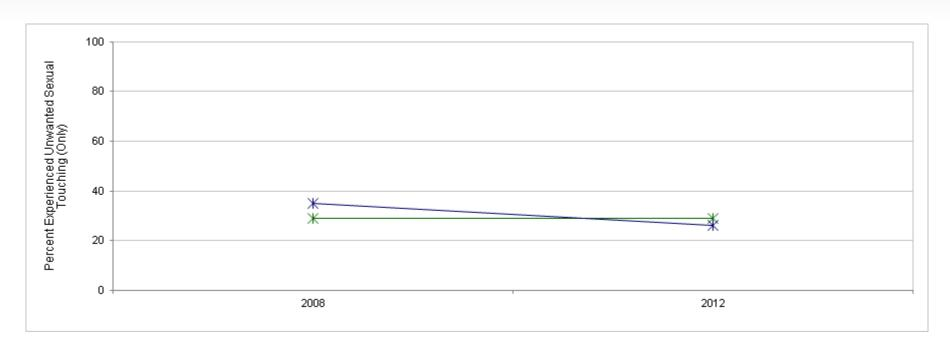


#### Of the 0.5% of men who experienced USC:

- 26% indicated experiencing unwanted sexual touching
- 11% indicated experiencing attempted sexual intercourse, anal or oral sex
- The percentage for men indicating experiencing completed sexual intercourse, anal or oral sex is not reportable
- 58% did not indicate what behaviors they experienced

# **Experienced Unwanted Sexual Touching Only**

Percent of Reserve Component Members Who Experienced Unwanted Sexual Contact, by Gender



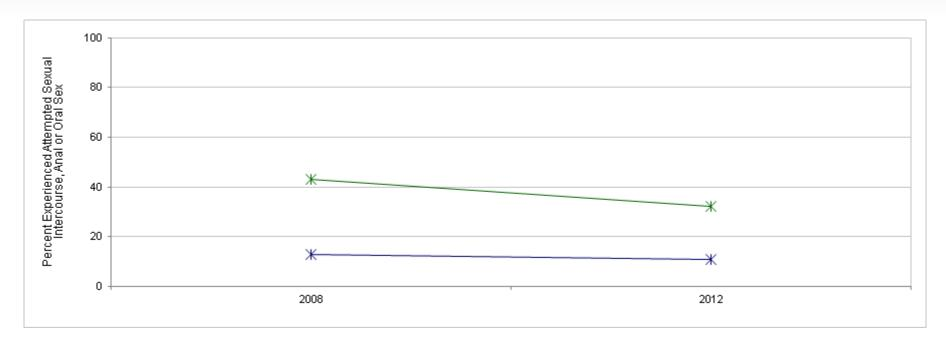
| Most recent HIGHER than Most recent LOVVER than | 2008 | 2012 |
|---|------|------|
| * Total Women                                   | 29   | 29   |
| * Total Men                                     | 35   | 26   |

 There are no statistically significant differences for women or men between 2012 and 2008

WGRR 2012 Q75

# **Experienced Attempted Sexual Intercourse, Anal or Oral Sex**

Percent of Reserve Component Members Who Experienced Unwanted Sexual Contact, by Gender

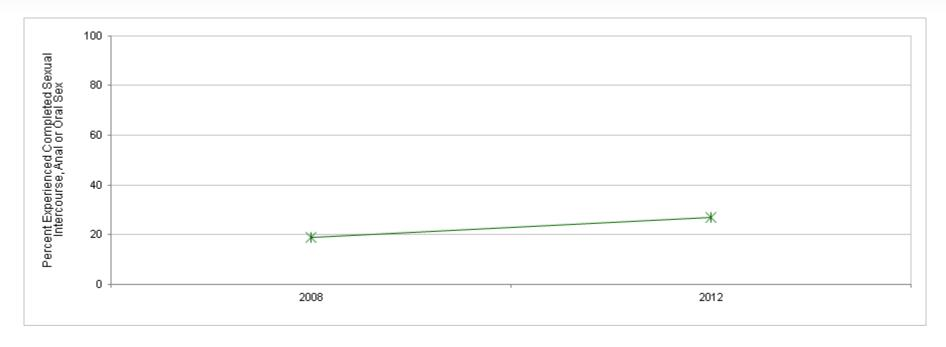


| Most recent HIGHER than Most recent LOVVER than | 2008 | 2012 |
|---|------|------|
| * Total Women                                   | 43   | 32   |
| * Total Men                                     | 13   | 11   |

 There are no statistically significant differences for women or men between 2012 and 2008

# **Experienced Completed Sexual Intercourse, Anal or Oral Sex**

Percent of Reserve Component Members Who Experienced Unwanted Sexual Contact, by Gender

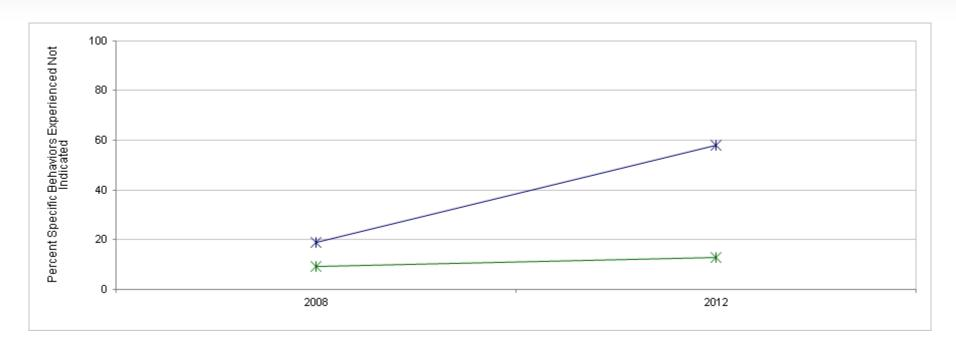


| Most recent HIGHER than Most recent LOVVER than | 2008 | 2012 |
|---|------|------|
| * Total Women                                   | 19   | 27   |
| * Total Men                                     | NR   | NR   |

There are no statistically significant differences for women between 2012 and 2008

# **Specific Behaviors Experienced Not Indicated**

Percent of Reserve Component Members Who Experienced Unwanted Sexual Contact, by Gender



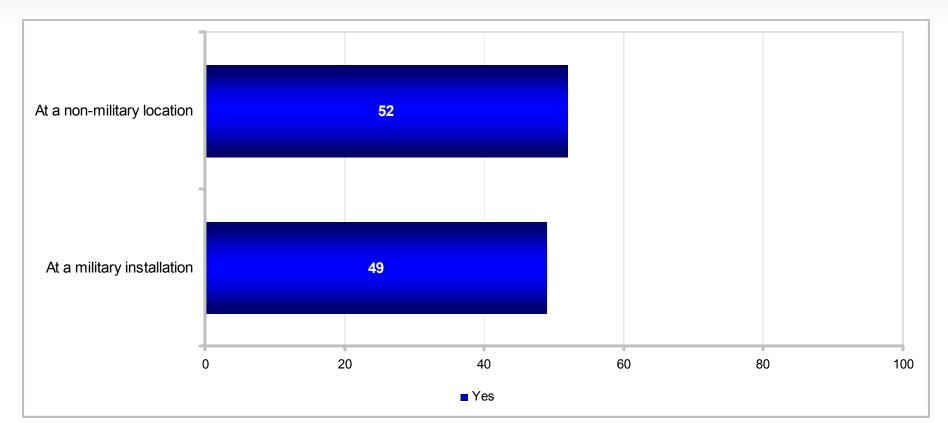
|   | Most recent HIGHER than Most recent LOVVER than | 2008 | 2012 |
|---|---|------|------|
| * | Total Women                                     | 9    | 13   |
| * | Total Men                                       | 19   | 58   |

• For men, the 2012 percentage is significantly higher than 2008; there are no statistically significant differences for women

WGRR 2012 Q75

#### **Location Where the One Situation Occurred**

#### **Percent of Reserve Component Women Who Experienced Unwanted Sexual Contact**



#### Of the 2.8% of women who experienced USC:

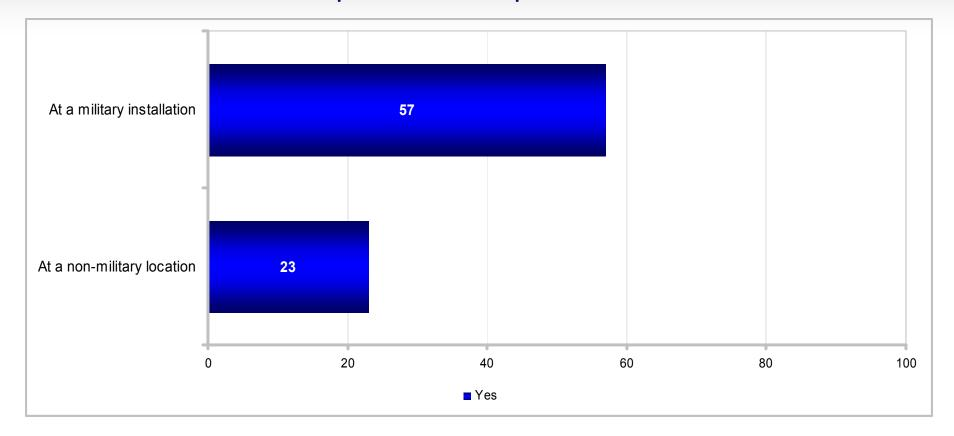
- 52% indicated the situation occurred at a non-military location
- 49% indicated the situation occurred at a military installation





#### **Location Where the One Situation Occurred**

#### Percent of Reserve Component Men Who Experienced Unwanted Sexual Contact

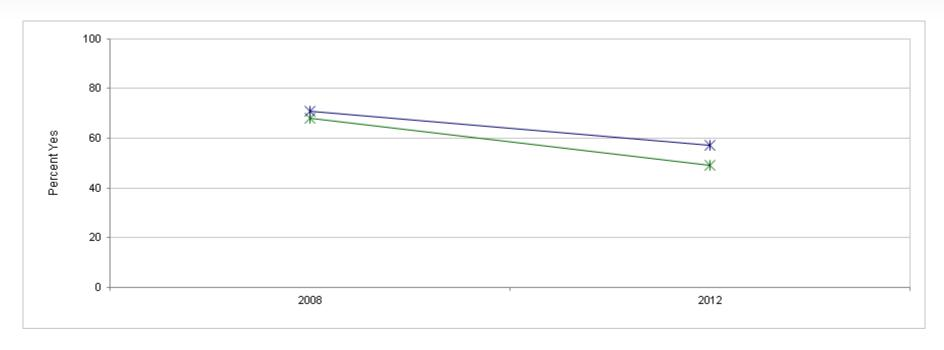


#### Of the 0.5% of men who experienced USC:

- 57% indicated the situation occurred at a military installation
- 23% indicated the situation occurred at a non-military location

# One Situation Occurred at a Military Installation

Percent of Reserve Component Members Who Experienced Unwanted Sexual Contact, by Gender

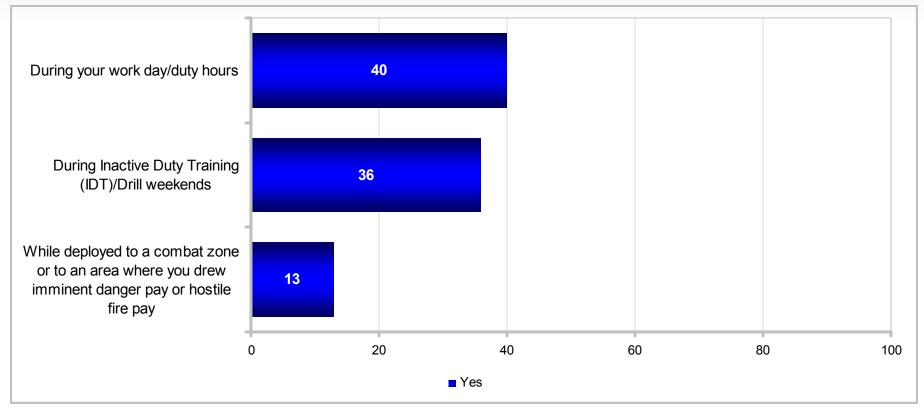


| Most recent HIGHER than Most recent LOVVER than | 2008 | 2012 |
|---|------|------|
| * Total Women                                   | 68   | 49   |
| * Total Men                                     | 71   | 57   |

 There are no statistically significant differences for women or men between 2012 and 2008

# Characteristics of the Military Setting Where the One Situation Occurred

**Percent of Reserve Component Women Who Experienced Unwanted Sexual Contact** 

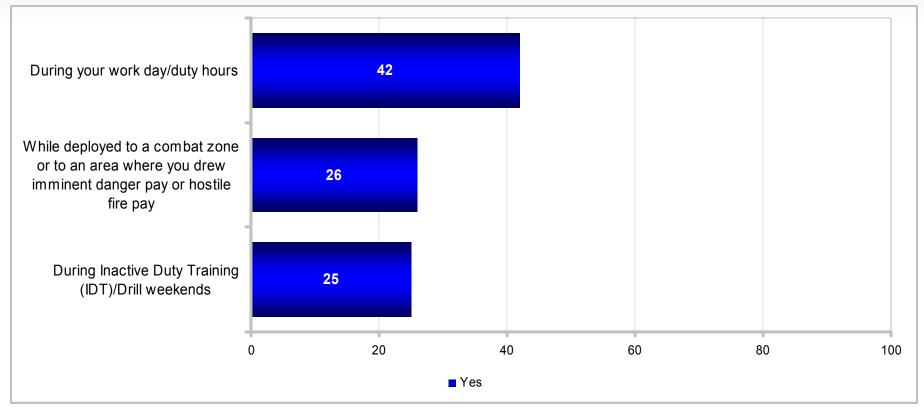


#### Of the 2.8% of women men who experienced USC:

- 40% indicated the situation occurred during their work day/duty hours
- 36% indicated the situation occurred during Inactive Duty Training (IDT)/Drill weekends
- 13% indicated the situation occurred while they were deployed to a combat zone or to an area where they drew imminent danger pay or hostile fire pay

# **Characteristics of the Military Setting Where the One Situation Occurred**

Percent of Reserve Component Men Who Experienced Unwanted Sexual Contact

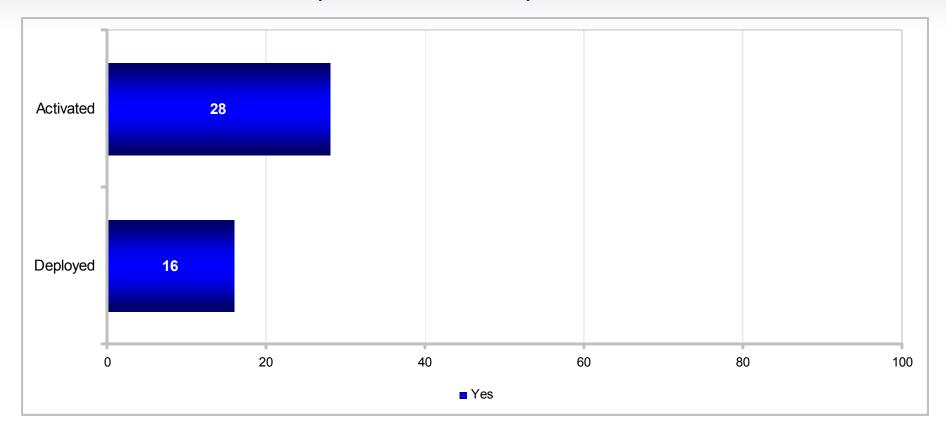


#### Of the 0.5% of men who experienced USC:

- 42% indicated the situation occurred during their work day/duty hours
- 26% indicated the situation occurred while they were deployed to a combat zone or to an area where they drew imminent danger pay or hostile fire pay
- 25% indicated the situation occurred during Inactive Duty Training (IDT)/Drill weekends

#### **Status When the One Situation Occurred**

#### **Percent of Reserve Component Women Who Experienced Unwanted Sexual Contact**



### Of the 2.8% of women who experienced USC:

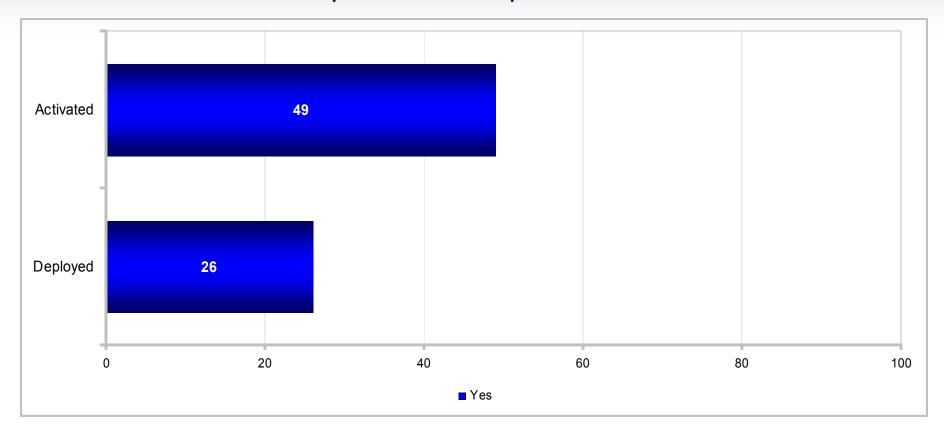
- 28% indicated the situation occurred while they were activated
- 16% indicated the situation occurred while they were deployed

HUMAN RELATIONS SURVEYS



# Status When the One Situation Occurred

#### Percent of Reserve Component Men Who Experienced Unwanted Sexual Contact

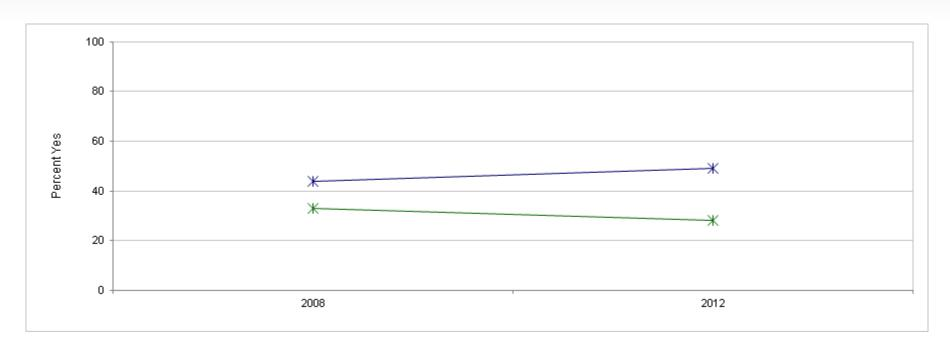


#### Of the 0.5% of men who experienced USC:

- 49% indicated the situation occurred while they were activated
- 26% indicated the situation occurred while they were deployed

### **Activated When the One Situation Occurred**

Percent of Reserve Component Members Who Experienced Unwanted Sexual Contact, by Gender



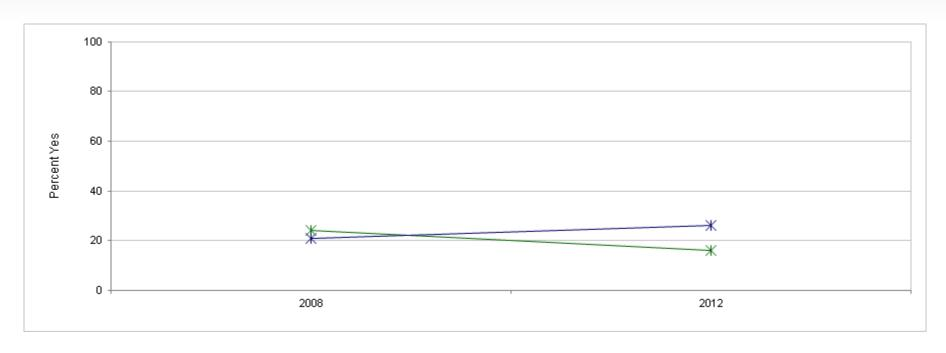
| Most recent HIGHER than Most recent LOVVER than | 2008 | 2012 |
|---|------|------|
| * Total Women                                   | 33   | 28   |
| * Total Men                                     | 44   | 49   |

 There are no statistically significant differences for women or men between 2012 and 2008

WGRR 2012 Q76c

# **Deployed When the One Situation Occurred**

Percent of Reserve Component Members Who Experienced Unwanted Sexual Contact, by Gender



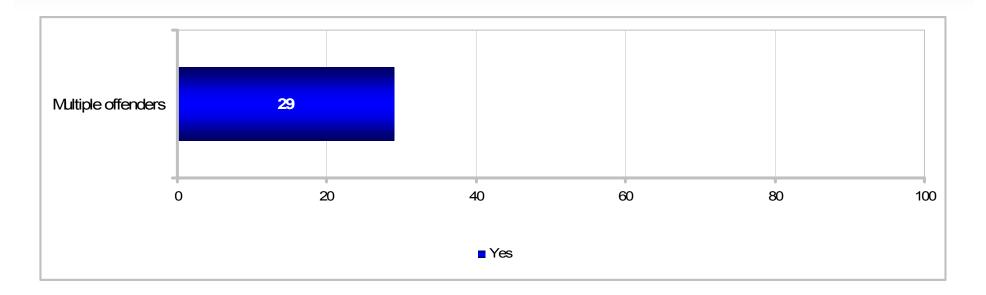
| Most recent HIGHER than Most recent LOVVER than | 2008 | 2012 |
|---|------|------|
| * Total Women                                   | 24   | 16   |
| * Total Men                                     | 21   | 26   |

• There are no statistically significant differences for women or men between 2012 and 2008

WGRR 2012 Q76d

# **Multiple Offenders Involved in the One Situation**

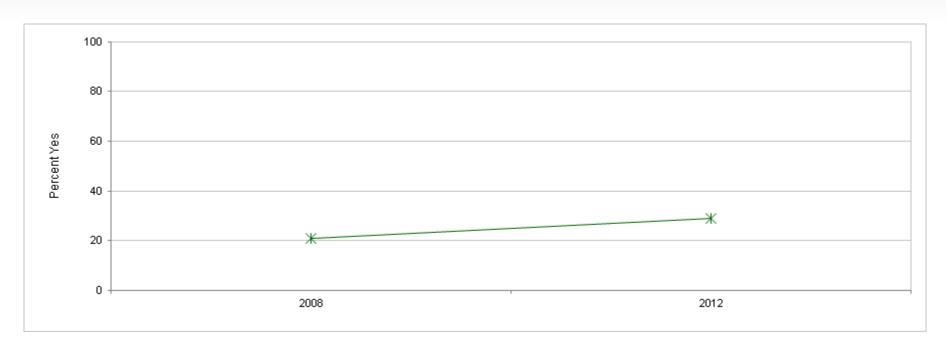
#### **Percent of Reserve Component Women Who Experienced Unwanted Sexual Contact**



- Of the 2.8% of women who experienced USC:
  - 29% indicated the situation involved multiple offenders
- Results for men are not reportable

# **Multiple Offenders Involved in the One Situation**

Percent of Reserve Component Members Who Experienced Unwanted Sexual Contact, by Gender

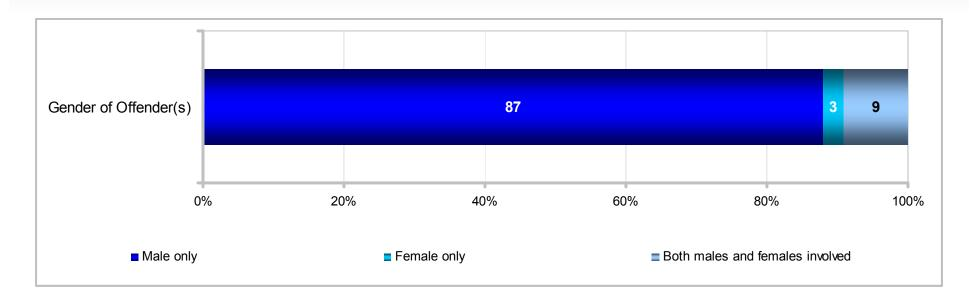


| Most recent HIGHER than Most recent LOVVER than | 2008 | 2012 |
|---|------|------|
| * Total Women                                   | 21   | 29   |
| * Total Men                                     | NR   | NR   |

• There are no statistically significant differences for women between 2012 and 2008

# Gender of Offender(s) in the One Situation

#### **Percent of Reserve Component Women Who Experienced Unwanted Sexual Contact**

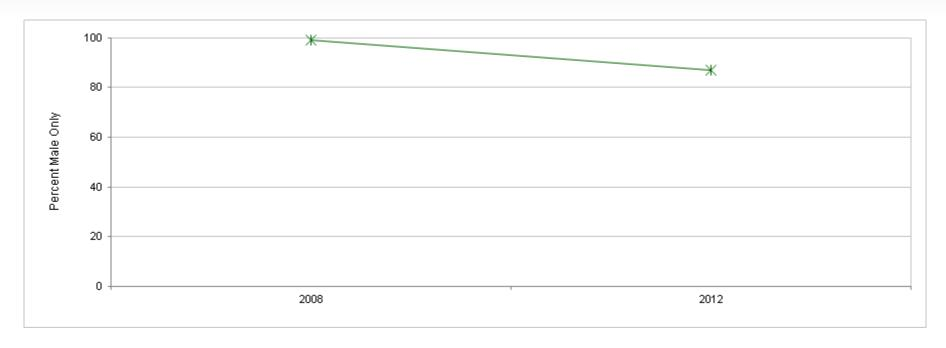


### • Of the 2.8% of women who experienced USC:

- 87% indicated the offender(s) were male only; 3% indicated the offender(s) were female only; and 9% indicated the
  offenders were both males and females
- Results for men are not reportable

# **Male Offender Only in the One Situation**

Percent of Reserve Component Members Who Experienced Unwanted Sexual Contact, by Gender

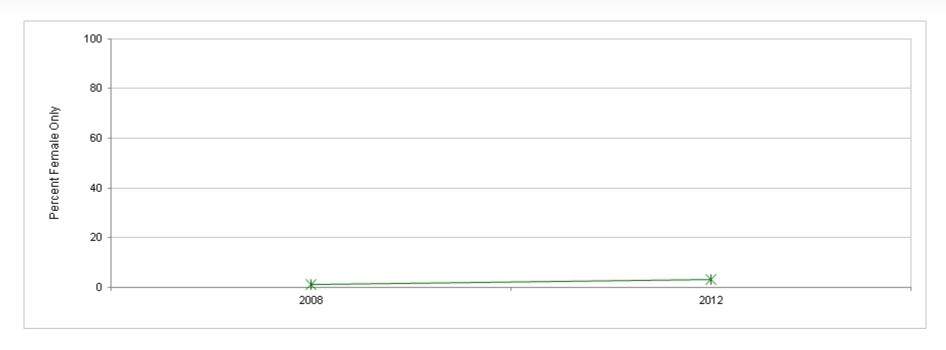


| Most recent HIGHER than Most recent LOVVER than | 2008 | 2012 |
|---|------|------|
| * Total Women                                   | 99   | 87   |
| * Total Men                                     | NR   | NR   |

• For women, the percentage is significantly lower in 2012 than in 2008

# Female Offender Only in the One Situation

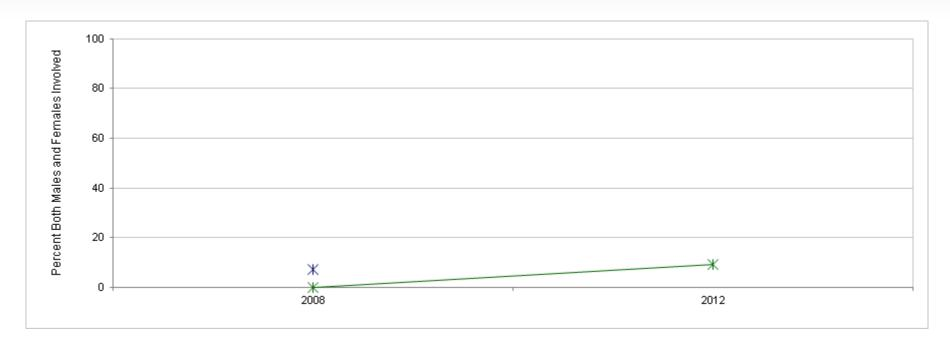
Percent of Reserve Component Members Who Experienced Unwanted Sexual Contact, by Gender



| Most recent HIGHER than Most recent LOVVER than | 2008 | 2012 |
|---|------|------|
| * Total Women                                   | 1    | 3    |
| * Total Men                                     | NR   | NR   |

• There are no statistically significant differences for women between 2012 and 2008

Percent of Reserve Component Members Who Experienced Unwanted Sexual Contact, by Gender



| Most recent HIGHER than Most recent LOVVER than | 2008 | 2012 |
|---|------|------|
| * Total Women                                   | 0    | 9    |
| * Total Men                                     | 7    | NR   |

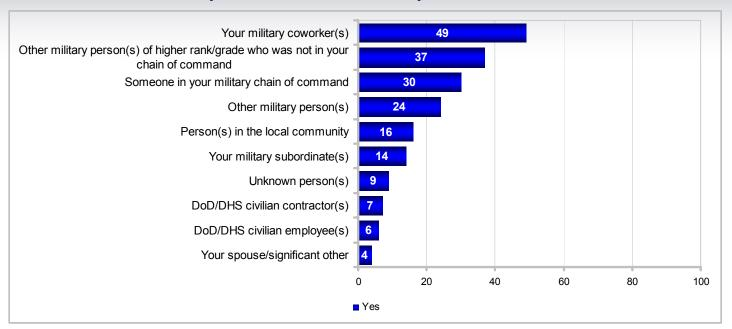
• There are no statistically significant differences for women between 2012 and 2008



#### HUMAN RELATIONS SURVEYS

# Offender(s) in the One Situation

#### **Percent of Reserve Component Women Who Experienced Unwanted Sexual Contact**



#### Of the 2.8% of women who experienced USC:

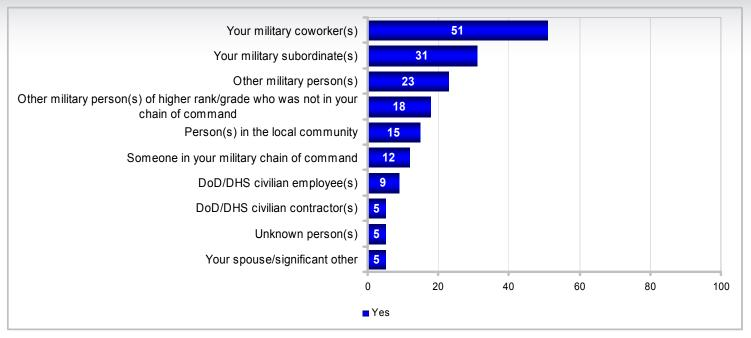
- 49% indicated the offender was their military coworker(s)
- 37% indicated the offender was another military person(s) of higher rank/grade who was not in their chain of command
- 30% indicated the offender was someone in their military chain of command
- 24% indicated the offender was another military person(s)
- 16% indicated the offender was a person(s) in the local community
- 14% indicated the offender was their military subordinate(s)
- 9% indicated the offender was unknown
- 7% indicated the offender was a DoD/DHS civilian contractor(s)
- 6% indicated the offender was a DoD/DHS civilian employee(s)
- 4% indicated the offender was their spouse/significant other



### HUMAN RELATIONS SURVEYS

# Offender(s) in the One Situation

#### Percent of Reserve Component Men Who Experienced Unwanted Sexual Contact

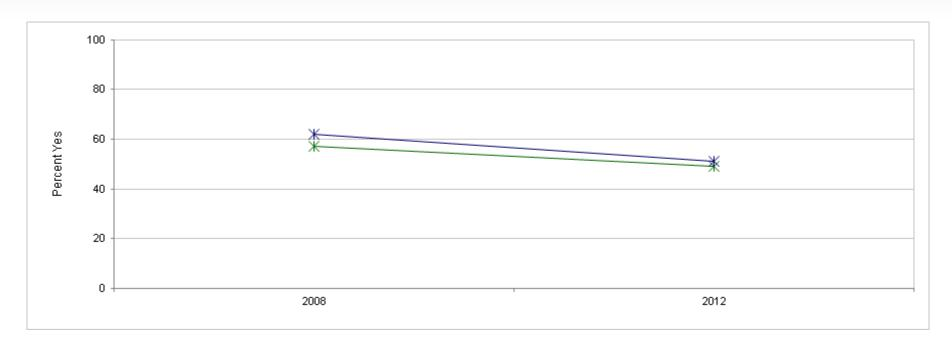


#### Of the 0.5% of men who experienced USC:

- 51% indicated the offender was their military coworker(s)
- 31% indicated the offender was their military subordinate(s)
- 23% indicated the offender was another military person(s)
- 18% indicated the offender was another military person(s) of higher rank/grade who was not in their chain of command
- 15% indicated the offender was a person(s) in the local community
- 12% indicated the offender was someone in their military chain of command
- 9% indicated the offender was a DoD/DHS civilian employee(s)
- 5% indicated the offender was unknown
- 5% indicated the offender was a DoD/DHS civilian contractor(s)
- 5% indicated the offender was their spouse/significant other

# **Offender Was Military Coworker**

### Percent of Reserve Component Members Who Experienced Unwanted Sexual Contact, by Gender



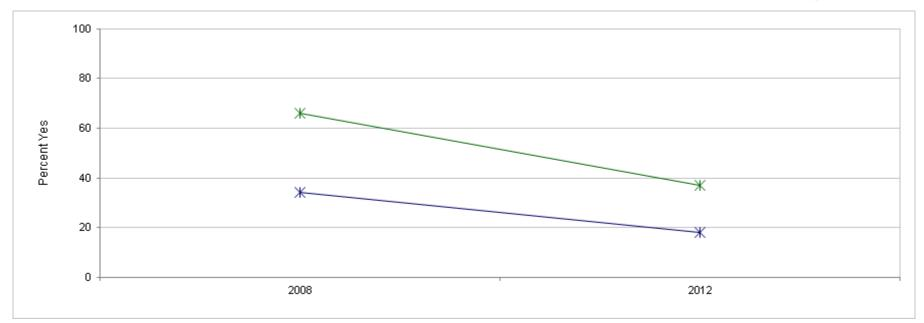
| Most recent HIGHER than Most recent LOVVER than | 2008 | 2012 |
|---|------|------|
| * Total Women                                   | 57   | 49   |
| * Total Men                                     | 62   | 51   |

 There are no statistically significant differences for women or men between 2012 and 2008

WGRR 2012 Q80c

# Offender Was Other Military Person Of Higher Rank/Grade Who Was Not in Your Chain of Command

Percent of Reserve Component Members Who Experienced Unwanted Sexual Contact, by Gender



| Most recent HIGHER than Most recent LOVVER than | 2008 | 2012 |
|---|------|------|
| * Total Women                                   | 66   | 37   |
| * Total Men                                     | 34   | 18   |

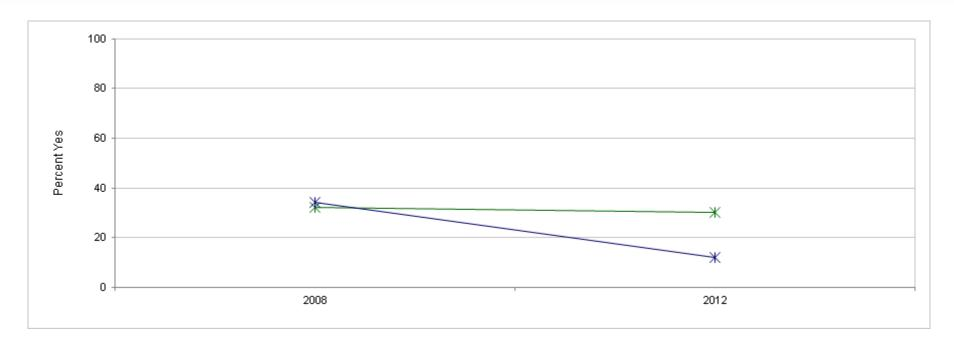
• For women, the percentage is significantly lower in 2012 than in 2008; there are no statistically significant differences for men

WGRR 2012 Q80b



# Offender Was Someone in Your Military Chain of Command

Percent of Reserve Component Members Who Experienced Unwanted Sexual Contact, by Gender



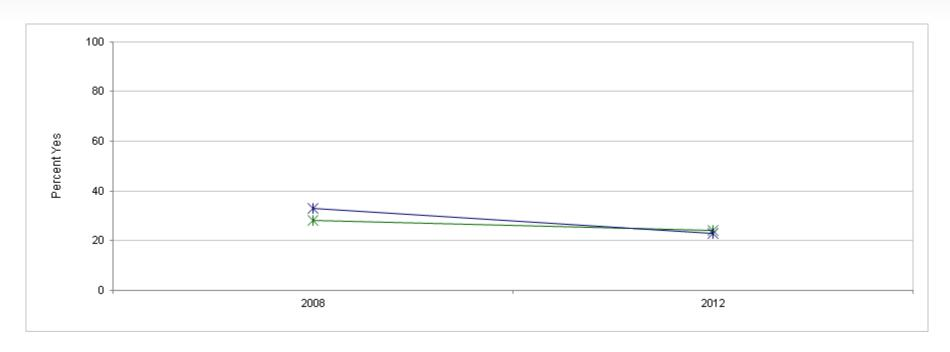
|   | Most recent HIGHER than Most recent LOWER than | 2008 | 2012 |
|---|--|------|------|
| * | Total Women                                    | 32   | 30   |
| * | Total Men                                      | 34   | 12   |

 There are no statistically significant differences for women or men between 2012 and 2008

WGRR 2012 Q80a

# **Offender Was Other Military Person**

### Percent of Reserve Component Members Who Experienced Unwanted Sexual Contact, by Gender



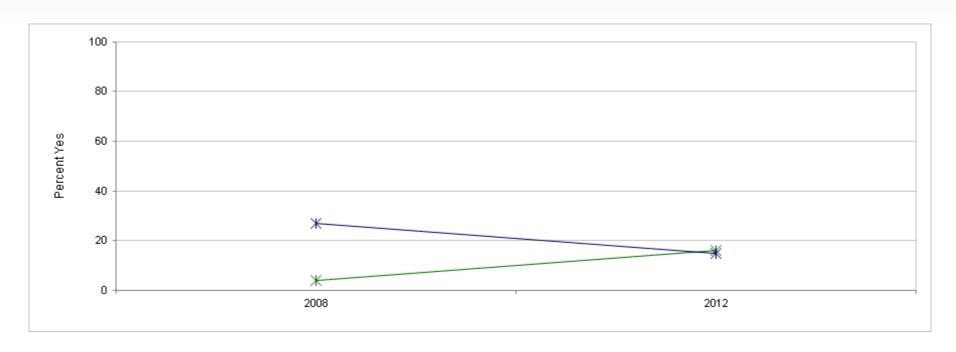
| Most recent HIGHER than Most recent LOVVER than | 2008 | 2012 |
|---|------|------|
| * Total Women                                   | 28   | 24   |
| * Total Men                                     | 33   | 23   |

 There are no statistically significant differences for women or men between 2012 and 2008

WGRR 2012 Q80e

# Offender Was Person in the Local Community

Percent of Reserve Component Members Who Experienced Unwanted Sexual Contact, by Gender



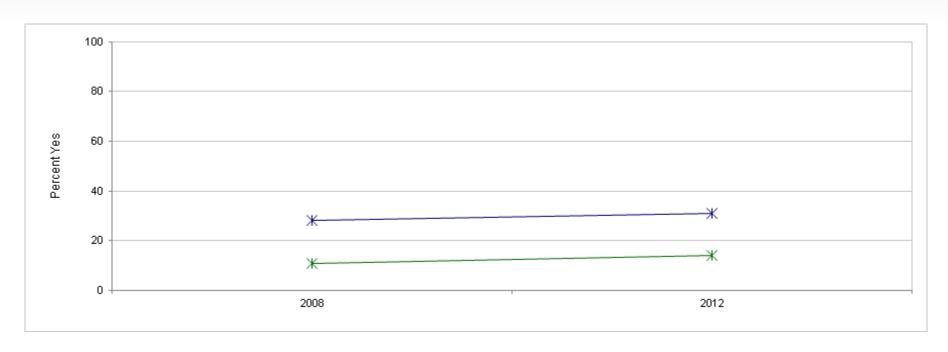
| Most recent HIGHER than Most recent LOVVER than | 2008 | 2012 |
|---|------|------|
| * Total Women                                   | 4    | 16   |
| * Total Men                                     | 27   | 15   |

• There are no statistically significant differences for women or men between 2012 and 2008

WGRR 2012 Q80i

# **Offender Was Military Subordinate**

Percent of Reserve Component Members Who Experienced Unwanted Sexual Contact, by Gender



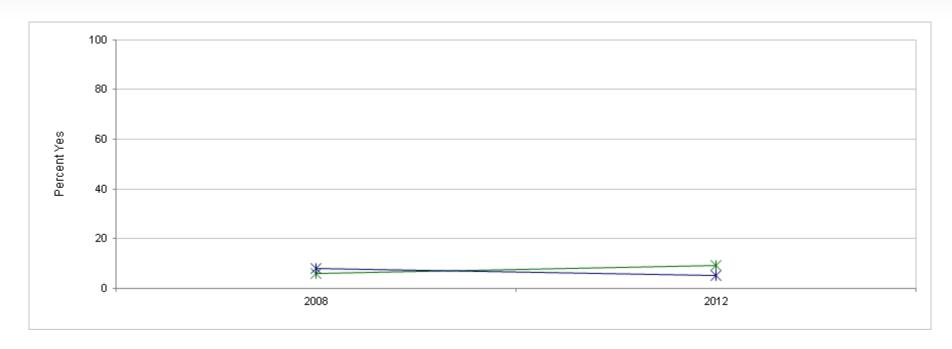
| Most recent HIGHER than Most recent LOVVER than | 2008 | 2012 |
|---|------|------|
| * Total Women                                   | 11   | 14   |
| <b>★</b> Total Men                              | 28   | 31   |

 There are no statistically significant differences for women or men between 2012 and 2008

WGRR 2012 Q80d

### **Offender Was Unknown Person**

Percent of Reserve Component Members Who Experienced Unwanted Sexual Contact, by Gender



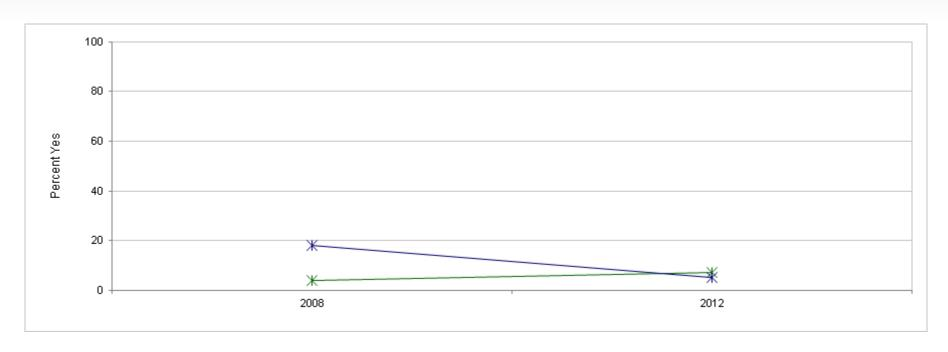
| Most recent HIGHER than Most recent LOVVER than | 2008 | 2012 |
|---|------|------|
| * Total Women                                   | 6    | 9    |
| * Total Men                                     | 8    | 5    |

 There are no statistically significant differences for women or men between 2012 and 2008

WGRR 2012 Q80j

### Offender Was DoD/DHS Civilian Contractor

Percent of Reserve Component Members Who Experienced Unwanted Sexual Contact, by Gender



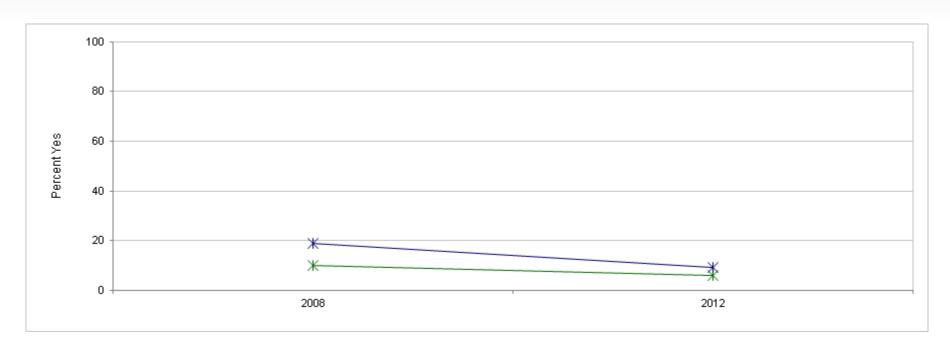
| Most recent HIGHER than Most recent LOVVER than | 2008 | 2012 |
|---|------|------|
| * Total Women                                   | 4    | 7    |
| * Total Men                                     | 18   | 5    |

• There are no statistically significant differences for women or men between 2012 and 2008

WGRR 2012 Q80g

# Offender Was DoD/DHS Civilian Employee

Percent of Reserve Component Members Who Experienced Unwanted Sexual Contact, by Gender



| Most recent HIGHER than Most recent LOVVER than | 2008 | 2012 |
|---|------|------|
| * Total Women                                   | 10   | 6    |
| * Total Men                                     | 19   | 9    |

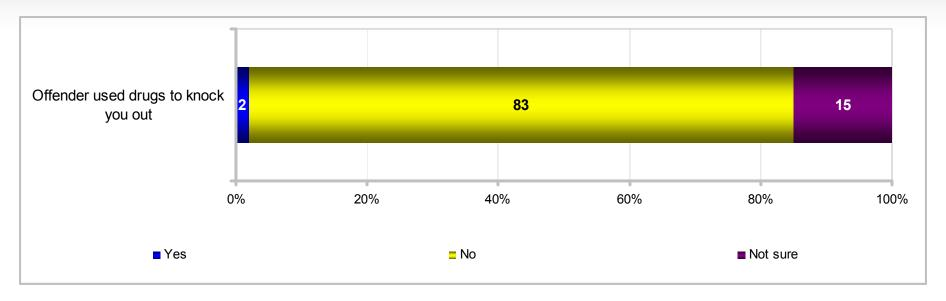
 There are no statistically significant differences for women or men between 2012 and 2008

WGRR 2012 Q80f



# **Knock Out Drugs Used in the One Situation**

#### **Percent of Reserve Component Women Who Experienced Unwanted Sexual Contact**



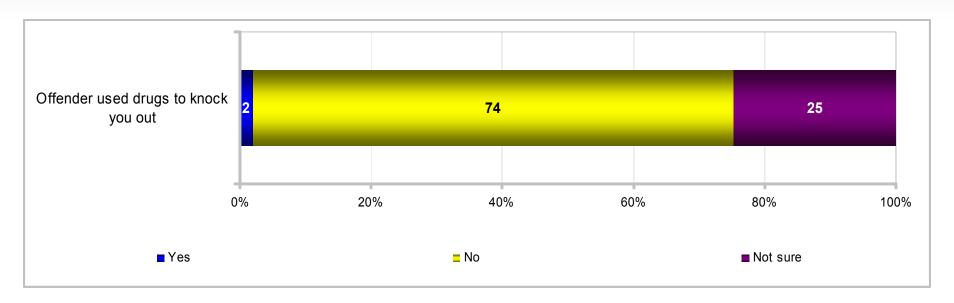
### • Of the 2.8% of women who experienced USC:

2% indicated the offender used drugs to knock them out; 83% of women indicated the offender did not; and 15% of women were not sure



# **Knock Out Drugs Used in the One Situation**

#### Percent of Reserve Component Men Who Experienced Unwanted Sexual Contact

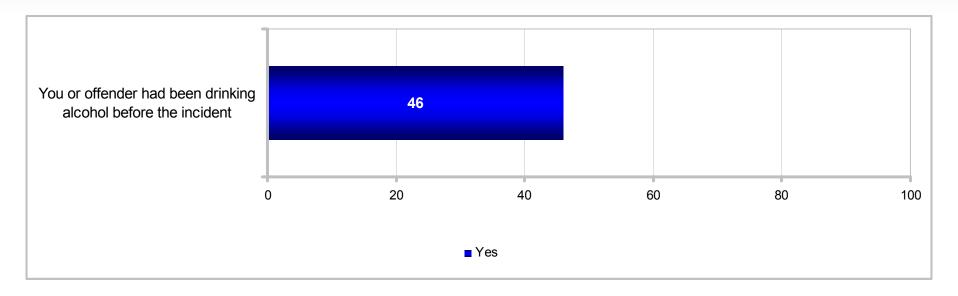


### • Of the 0.5% of men who experienced USC:

 2% indicated the offender used drugs to knock them out; 74% of men indicated the offender did not; and 25% of men were not sure

### **Alcohol Used in the One Situation**

#### **Percent of Reserve Component Women Who Experienced Unwanted Sexual Contact**



### • Of the 2.8% of women who experienced USC:

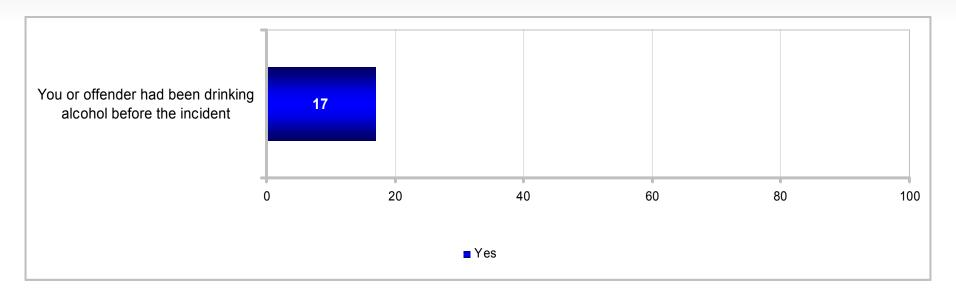
- 46% indicated they or the offender had been drinking alcohol before the incident

HUMAN RELATIONS SURVEYS



### **Alcohol Used in the One Situation**

#### Percent of Reserve Component Men Who Experienced Unwanted Sexual Contact



### Of the 0.5% of men who experienced USC:

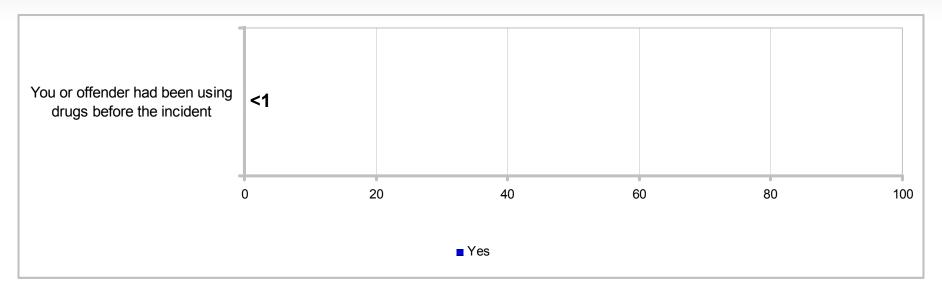
- 17% indicated they or the offender had been drinking alcohol before the incident

HUMAN RELATIONS SURVEYS



# **Drugs Used in the One Situation**

#### **Percent of Reserve Component Women Who Experienced Unwanted Sexual Contact**



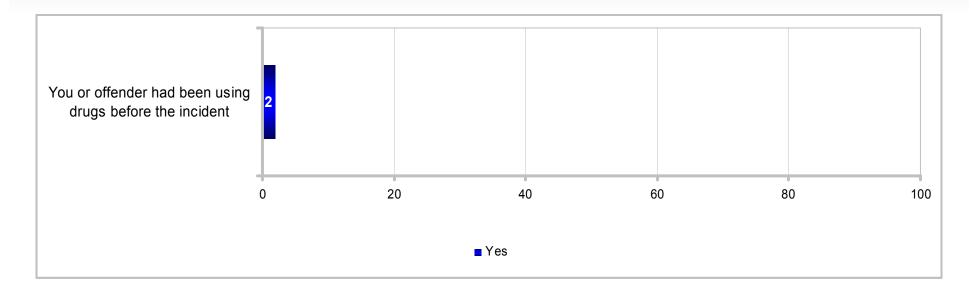
### • Of the 2.8% of women who experienced USC:

- <1% indicated they or the offender had been using drugs before the incident



# **Drugs Used in the One Situation**

### Percent of Reserve Component Men Who Experienced Unwanted Sexual Contact

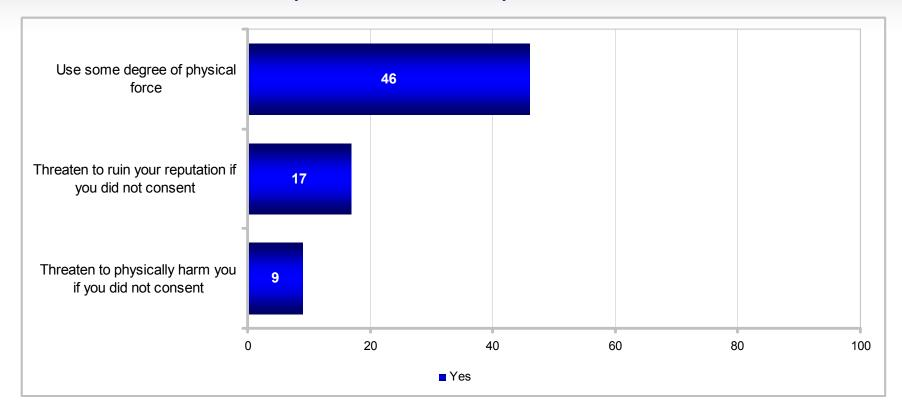


### Of the 0.5% of men who experienced USC:

- 2% indicated they or the offender had been using drugs before the incident

### **Threats/Force Used in the One Situation**

#### **Percent of Reserve Component Women Who Experienced Unwanted Sexual Contact**

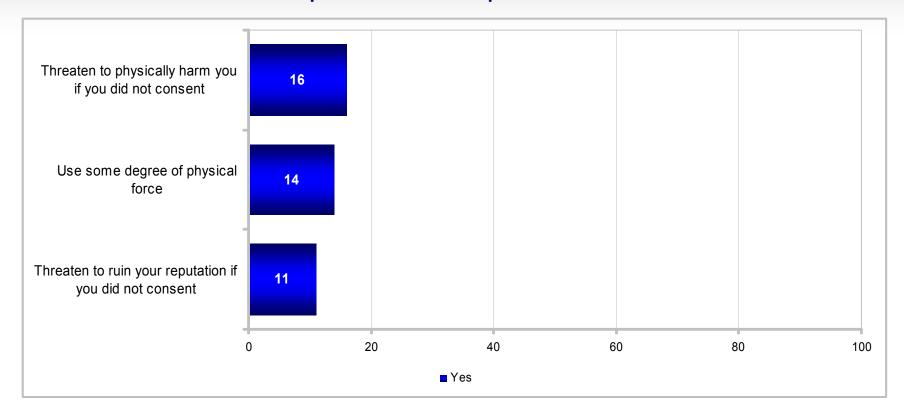


### Of the 2.8% of women who experienced USC:

- 46% indicated the offender used some degree of physical force
- 17% indicated the offender threatened to ruin their reputation if they did not consent
- 9% indicated the offender threatened to physically harm them if they did not consent

### Threats/Force Used in the One Situation

#### **Percent of Reserve Component Men Who Experienced Unwanted Sexual Contact**

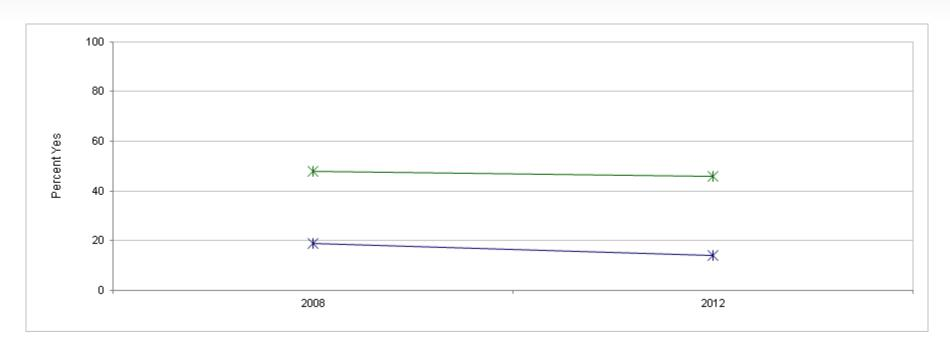


### Of the 0.5% of men who experienced USC:

- 16% indicated the offender threatened to physically harm them if they did not consent
- 14% indicated the offender used some degree of physical force
- 11% indicated the offender threatened to ruin their reputation if they did not consent

# Offender Used Some Degree of Physical Force

Percent of Reserve Component Members Who Experienced Unwanted Sexual Contact, by Gender

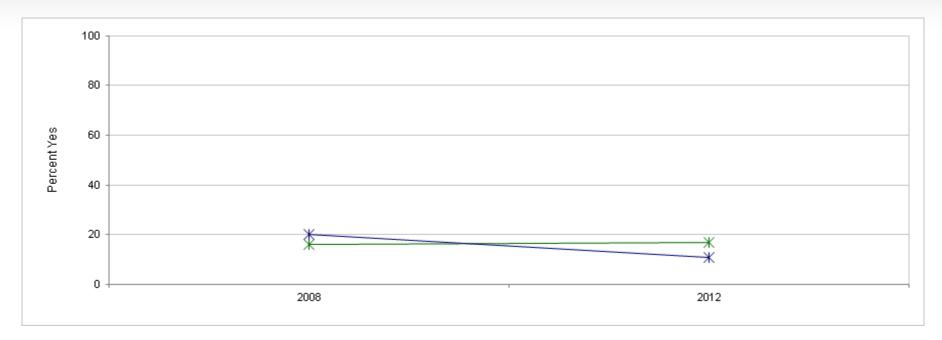


| Most recent HIGHER than Most recent LOVVER than | 2008 | 2012 |
|---|------|------|
| * Total Women                                   | 48   | 46   |
| * Total Men                                     | 19   | 14   |

• There are no statistically significant differences for women or men between 2012 and 2008

# Offender Threatened To Ruin Your Reputation if You Did Not Consent

Percent of Reserve Component Members Who Experienced Unwanted Sexual Contact, by Gender

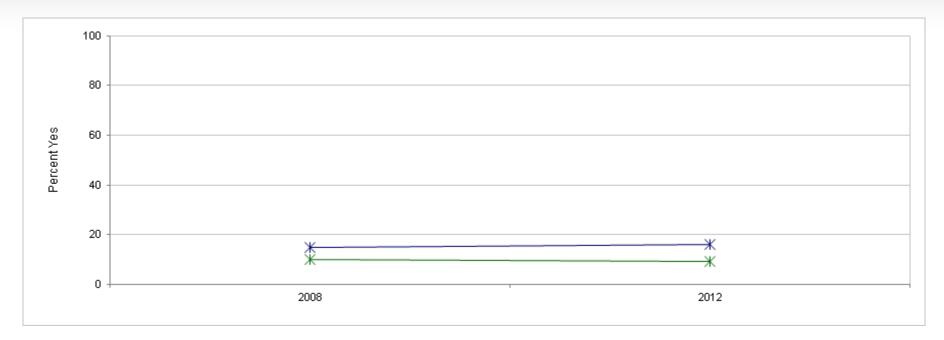


| Most recent HIGHER than  <br>Most recent LOWER than | 2008 | 2012 |
|---|------|------|
| * Total Women                                       | 16   | 17   |
| * Total Men   | 20   | 11   |

 There are no statistically significant differences for women or men between 2012 and 2008

# Offender Threatened To Physically Harm You if You Did Not Consent

Percent of Reserve Component Members Who Experienced Unwanted Sexual Contact, by Gender

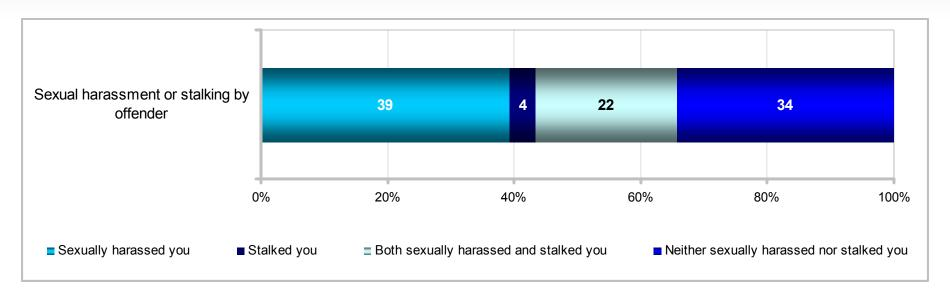


|   | Most recent HIGHER than Most recent LOVVER than | 2008 | 2012 |
|---|---|------|------|
| * | Total Women                                     | 10   | 9    |
| * | Total Men                                       | 15   | 16   |

 There are no statistically significant differences for women or men between 2012 and 2008

# Sexual Harassment or Stalking by Offender Before/After the One Situation

**Percent of Reserve Component Women Who Experienced Unwanted Sexual Contact** 

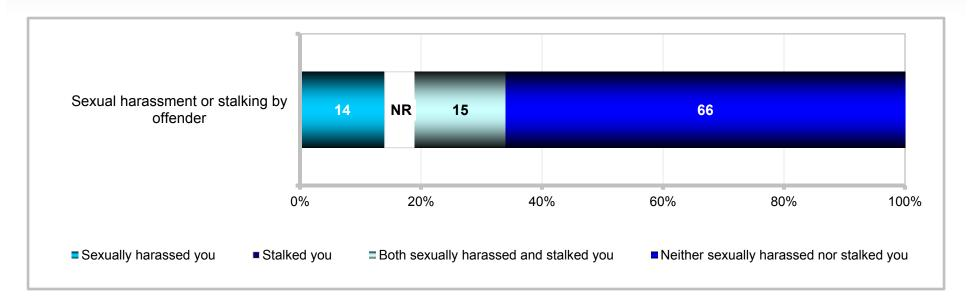


#### Of the 2.8% of women who experienced USC:

— 39% indicated the offender sexually harassed them before/after the situation; 4% of women indicated the offender stalked them; 22% of women indicated the offender both sexually harassed and stalked them; and 34% of women indicated the offender did not sexually harass nor stalk them

# Sexual Harassment or Stalking by Offender Before/After the One Situation

Percent of Reserve Component Men Who Experienced Unwanted Sexual Contact

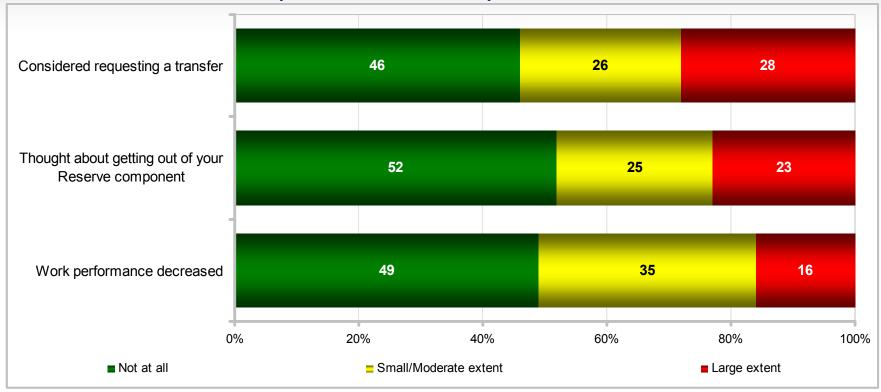


#### Of the 0.5% of men who experienced USC:

— 14% indicated the offender sexually harassed them before/after the situation; the percentage of men who indicated the offender stalked them is not reportable; 15% of men indicated the offender both sexually harassed and stalked them; and 66% of men indicated the offender did not sexually harass nor stalk them

# **Negative Actions as a Result of the One Situation**

**Percent of Reserve Component Women Who Experienced Unwanted Sexual Contact** 



#### Of the 2.8% of women who experienced USC:

- 46% indicated that as a result of the situation they did not consider requesting a transfer; 28% indicated they did to a large extent
- 52% indicated that as a result of the situation they did not think about getting out of their Reserve component; 23% indicated they did to a large extent
- 49% indicated that as a result of the situation their work performance did not decrease; 16% indicated it did to a large extent

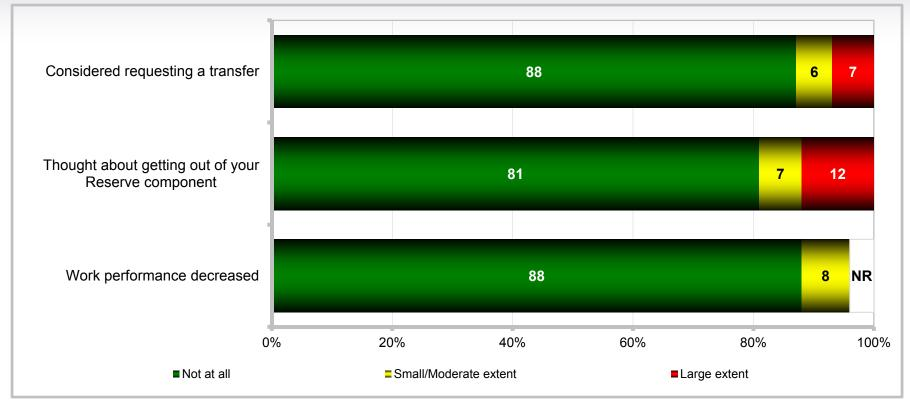
WGRR 2012 Q86

Margins of error range from  $\pm 8\%$  to  $\pm 9\%$ 



# **Negative Actions as a Result of the One Situation**

Percent of Reserve Component Men Who Experienced Unwanted Sexual Contact



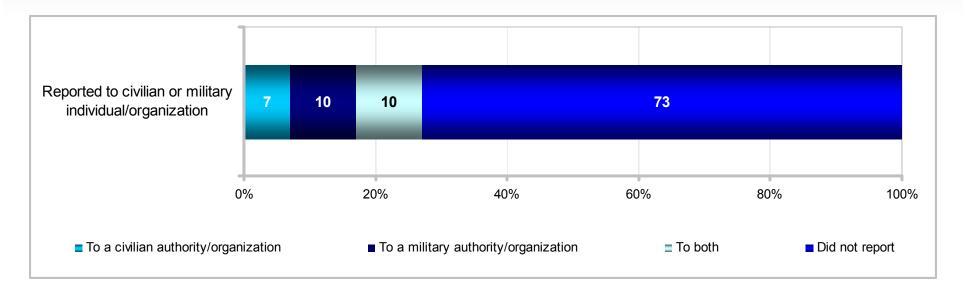
### Of the 0.5% of men who experienced USC:

- 88% indicated that as a result of the situation they did not consider requesting a transfer; 7% indicated they did to a large extent
- 81% indicated that as a result of the situation they did not think about getting out of their Reserve component; 12% indicated they did to a large extent
- 88% indicated that as a result of the situation their work performance did not decrease; the percentage of men who indicated a large extent is not reportable WGRR 2012 Q86

Margins of error range from ±15% to ±21%

# Reported the One Situation to Civilian or Military Individual/Organization

**Percent of Reserve Component Women Who Experienced Unwanted Sexual Contact** 



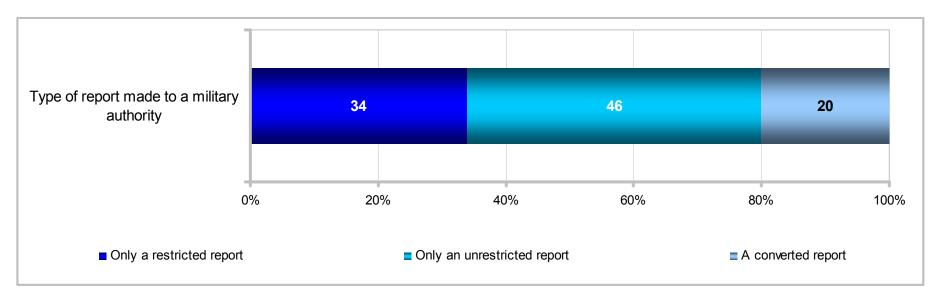
### Of the 2.8% of women who experienced USC:

- 7% reported the situation to a civilian authority/organization; 10% reported to a military authority/organization; 10% reported to both; and 73% did not report
- Results for men are not reportable



# Type of Report Made to a Military Authority in the One Situation

Percent of Reserve Component Women Who Experienced Unwanted Sexual Contact and Reported to a Military Authority



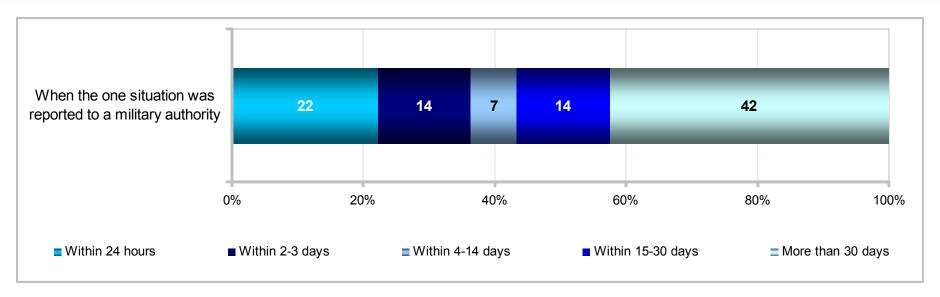
- Of the 20% of women who reported to a military authority:
  - 34% made only a restricted report; 46% only an unrestricted report; and 20% a converted report
- Results for men are not reportable

HUMAN RELATIONS SURVEYS



### When the One Situation Was Reported to a Military Authority

Percent of Reserve Component Women Who Experienced Unwanted Sexual Contact and Reported to a Military Authority

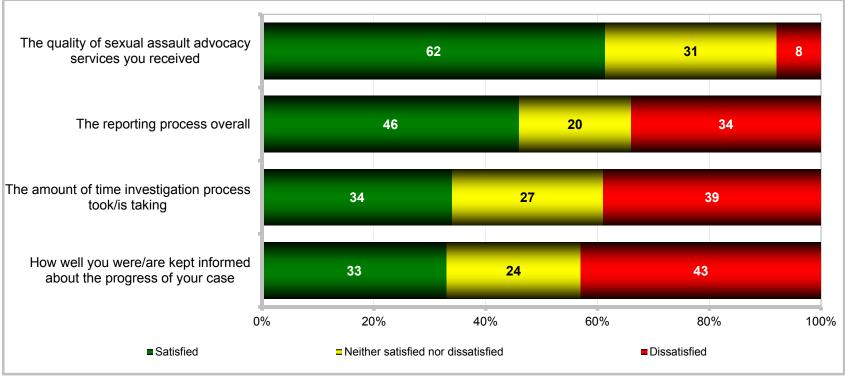


- Of the 20% of women who reported to a military authority:
  - 22% reported within 24 hours; 14% within 2-3 days; 7% within 4-14 days; 14% within 15-30 days; and 42% after more than 30 days
- Results for men are not reportable



#### Level of Satisfaction With the Sexual Assault Services in the One Situation

Percent of Reserve Component Women Who Experienced Unwanted Sexual Contact and Reported to a Military Authority



#### Of the 20% of women who reported to a military authority:

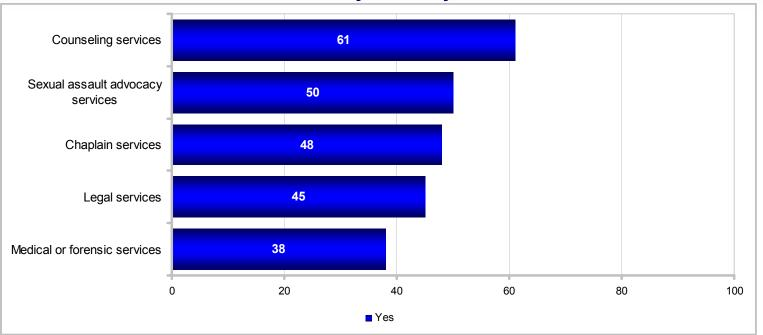
- 62% were satisfied with the quality of sexual assault advocacy services they received; 8% dissatisfied
- 46% were satisfied with the reporting process overall; 34% dissatisfied
- 34% were satisfied with the amount of time investigation process took/is taking; 39% dissatisfied
- 33% were satisfied with how well they were/are kept informed about the progress of their case; 43% dissatisfied

#### Results for men are not reportable

WGRR 2012 Q93

### Offered Sexual Assault Services When Reporting the One Situation

Percent of Reserve Component Women Who Experienced Unwanted Sexual Contact and Reported to a Military Authority



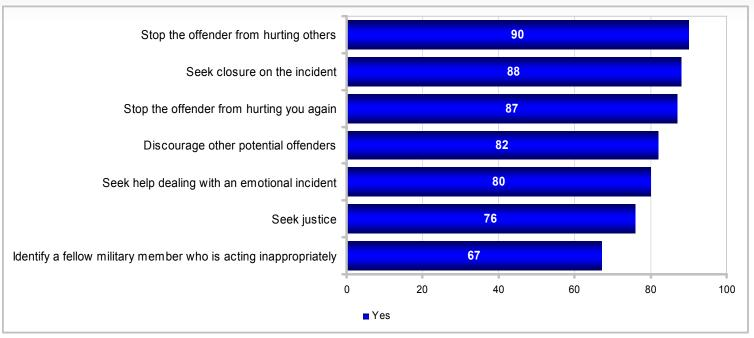
#### Of the 20% of women who reported to a military authority:

- 61% were offered counseling services
- 50% were offered sexual assault advocacy services
- 48% were offered chaplain services
- 45% were offered legal services
- 38% were offered medical or forensic services

### • Results for men are not reportable WGRR 2012 Q94

### Reasons for Reporting the One Situation to a Military Authority

Percent of Reserve Component Women Who Experienced Unwanted Sexual Contact and Reported to a Military Authority



#### Of the 20% of women who reported to a military authority, the reasons for reporting were:

- 90% to stop the offender from hurting others
- 88% to seek closure on the incident
- 87% to stop the offender from hurting them again
- 82% to discourage other potential offenders
- 80% to seek help dealing with an emotional incident
- 76% to seek justice
- 67% to identify a fellow military member who is acting inappropriately

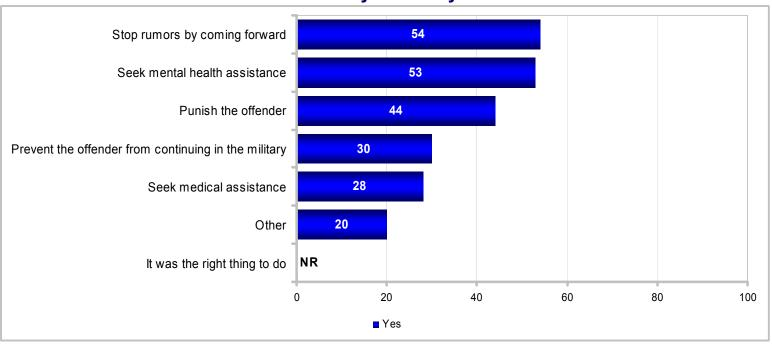
#### • Results for men are not reportable

HUMAN RELATIONS SURVEYS



### Reasons for Reporting the One Situation to a Military **Authority (Continued)**

Percent of Reserve Component Women Who Experienced Unwanted Sexual Contact and Reported to a **Military Authority** 

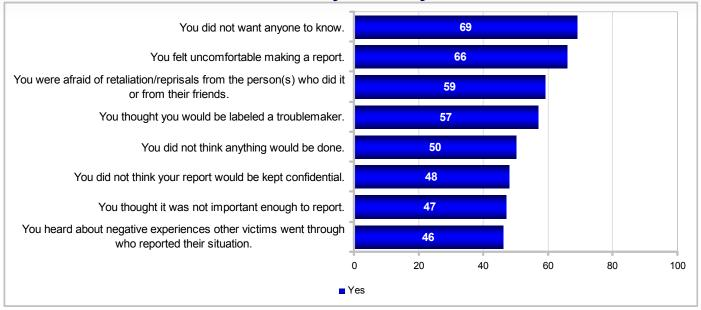


- Of the 20% of women who reported to a military authority, the reasons for reporting were (continued):
  - 54% to stop rumors by coming forward
  - 53% to seek mental health assistance
  - 44% to punish the offender
  - 30% to prevent the offender from continuing in the military
  - 28% to seek medical assistance
  - 20% for another reason
  - It was the right thing to do is not reportable



### Reasons for Not Reporting the One Situation to a Military Authority

Percent of Reserve Component Women Who Experienced Unwanted Sexual Contact and Did Not Report to a Military Authority



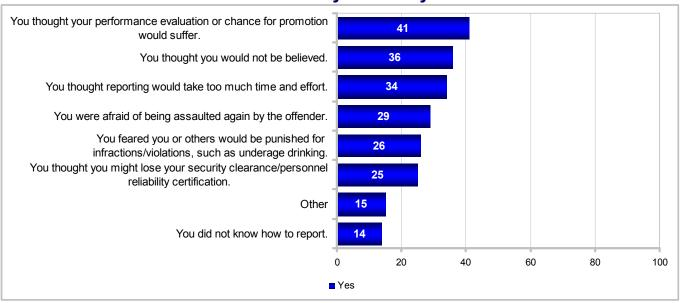
#### Of the 80% of women who did not report to a military authority, the reasons for not reporting were:

- 69% did not want anyone to know
- 66% felt uncomfortable making a report
- 59% were afraid of retaliation/reprisals from the person(s) who did it or from their friends
- 57% thought they would be labeled a troublemaker
- 50% did not think anything would be done
- 48% did not think their report would be kept confidential
- 47% thought it was not important enough to report
- 46% heard about negative experiences other victims went through who reported their situation



# Reasons for Not Reporting the One Situation to a Military Authority (Continued)

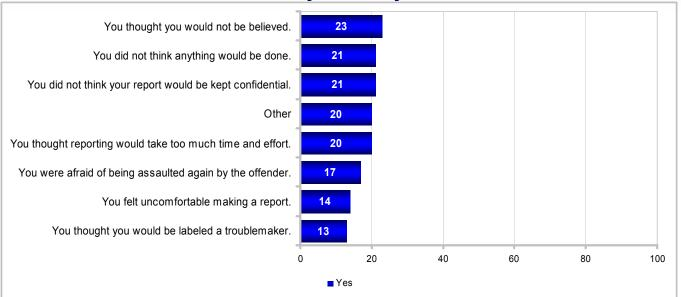
Percent of Reserve Component Women Who Experienced Unwanted Sexual Contact and Did Not Report to a Military Authority



- Of the 80% of women did not report to a military authority, the reasons for not reporting were (continued):
  - 41% thought their performance evaluation or chance for promotion would suffer
  - 36% thought they would not be believed
  - 34% thought reporting would take too much time and effort
  - 29% were afraid of being assaulted again by the offender
  - 26% feared they or others would be punished for infractions/violations, such as underage drinking
  - 25% thought they might lose their security clearance/personnel reliability certification
  - 15% indicated another reason
  - 14% did not know how to report

### Reasons for Not Reporting the One Situation to a Military Authority

Percent of Reserve Component Men Who Experienced Unwanted Sexual Contact and Did Not Report to a Military Authority

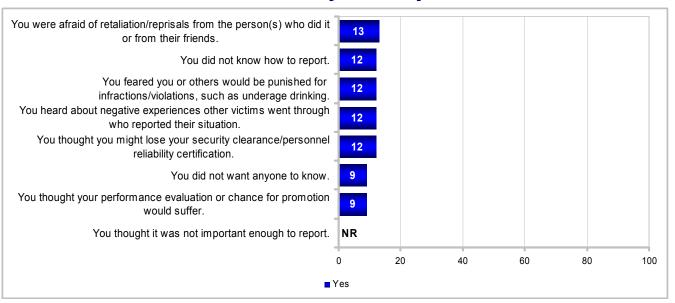


#### Of the 93% of men who did not report to a military authority, the reasons for not reporting were:

- 23% thought they would not be believed
- 21% did not think anything would be done
- 21% did not think their report would be kept confidential
- 20% indicated another reason
- 20% thought reporting would take too much time and effort
- 17% were afraid of being assaulted again by the offender
- 14% felt uncomfortable making a report
- 13% thought they would be labeled a troublemaker

# Reasons for Not Reporting the One Situation to a Military Authority (Continued)

Percent of Reserve Component Men Who Experienced Unwanted Sexual Contact and Did Not Report to a Military Authority

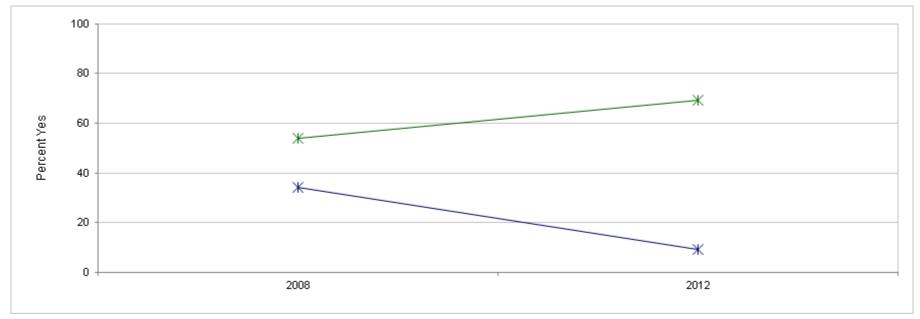


- Of the 93% of men who did not report to a military authority, the reasons for not reporting were (continued):
  - 13% were afraid of retaliation/reprisals from the person(s) who did it or from their friends
  - 12% did not know how to report
  - 12% feared they or others would be punished for infractions/violations, such as underage drinking
  - 12% thought they might lose their security clearance/personnel reliability certification
  - 12% heard about negative experiences other victims went through who reported their situation
  - 9% thought their performance evaluation or chance for promotion would suffer
  - 9% did not want anyone to know
  - You thought it was not important enough to report is not reportable

WGRR 2012 Q98

## Reasons for Not Reporting to a Military Authority: Did Not Want Anyone To Know

Percent of Reserve Component Members Who Experienced Unwanted Sexual Contact and Did Not Report to a Military Authority, by Gender



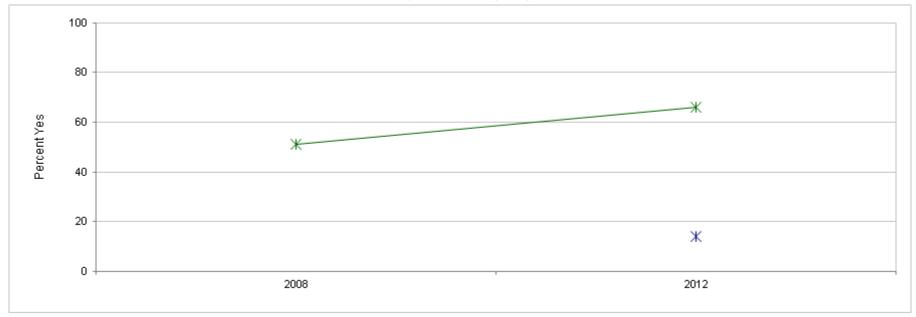
| Most recent HIGHER than Most recent LOVVER than | 2008 | 2012 |
|---|------|------|
| * Total Women                                   | 54   | 69   |
| * Total Men                                     | 34   | 9    |

 There are no statistically significant differences for women or men between 2012 and 2008

WGRR 2012 Q98k

# Reasons for Not Reporting to a Military Authority: Felt Uncomfortable Making a Report

Percent of Reserve Component Members Who Experienced Unwanted Sexual Contact and Did Not Report to a Military Authority, by Gender



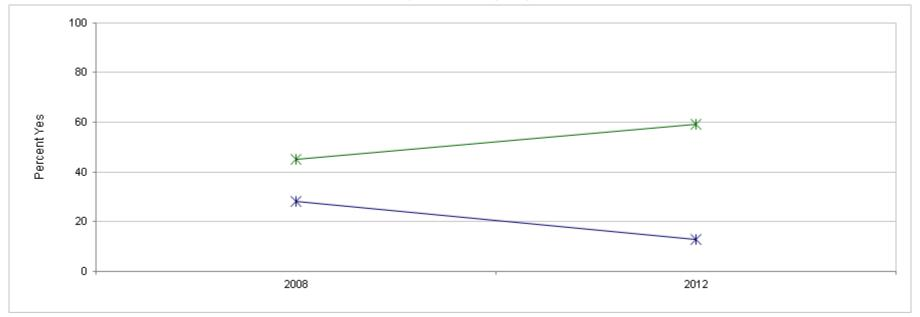
| Most recent HIGHER than Most recent LOVVER than | 2008 | 2012 |
|---|------|------|
| * Total Women                                   | 51   | 66   |
| * Total Men                                     | NR   | 14   |

 There are no statistically significant differences for women or men between 2012 and 2008

WGRR 2012 Q98c

# Reasons for Not Reporting to a Military Authority: Afraid of Retaliation/Reprisals From the Person(s) Who Did It or From Their Friends

Percent of Reserve Component Members Who Experienced Unwanted Sexual Contact and Did Not Report to a Military Authority, by Gender



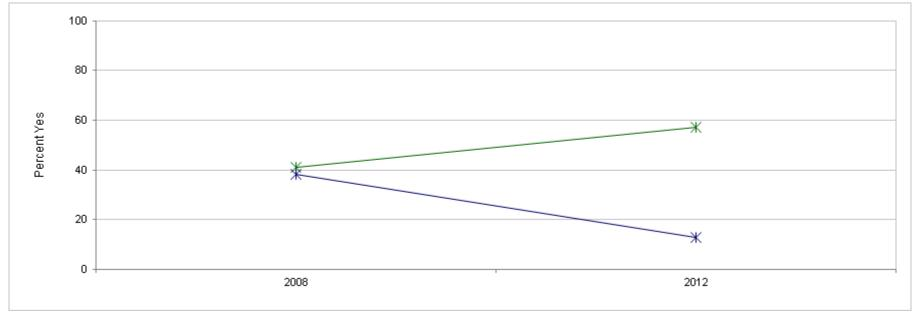
| Most recent HIGHER than Most recent LOVVER than | 2008 | 2012 |
|---|------|------|
| * Total Women                                   | 45   | 59   |
| * Total Men                                     | 28   | 13   |

 There are no statistically significant differences for women or men between 2012 and 2008

WGRR 2012 Q98h

# Reasons for Not Reporting to a Military Authority: Thought You Would Be Labeled a Troublemaker

Percent of Reserve Component Members Who Experienced Unwanted Sexual Contact and Did Not Report to a Military Authority, by Gender



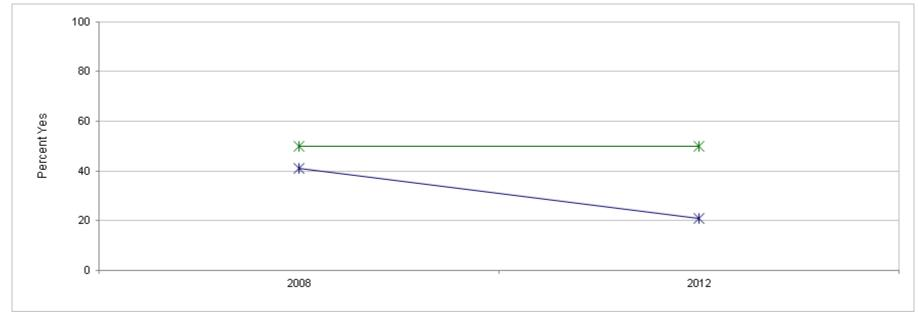
| Most recent HIGHER than Most recent LOVVER than | 2008 | 2012 |
|---|------|------|
| * Total Women                                   | 41   | 57   |
| * Total Men                                     | 38   | 13   |

 There are no statistically significant differences for women or men between 2012 and 2008

WGRR 2012 Q98j

# Reasons for Not Reporting to a Military Authority: Did Not Think Anything Would Be Done

Percent of Reserve Component Members Who Experienced Unwanted Sexual Contact and Did Not Report to a Military Authority, by Gender



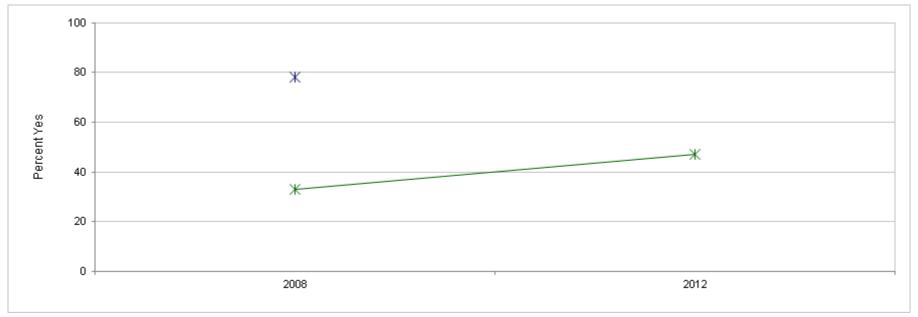
| Most recent HIGHER than Most recent LOWER than | 2008 | 2012 |
|--|------|------|
| * Total Women                                  | 50   | 50   |
| * Total Men                                    | 41   | 21   |

 There are no statistically significant differences for women or men between 2012 and 2008

WGRR 2012 Q98d

# Reasons for Not Reporting the One Situation to a Military Authority: Thought It Was Not Important Enough To Report

Percent of Reserve Component Members Who Experienced Unwanted Sexual Contact and Did Not Report to a Military Authority, by Gender



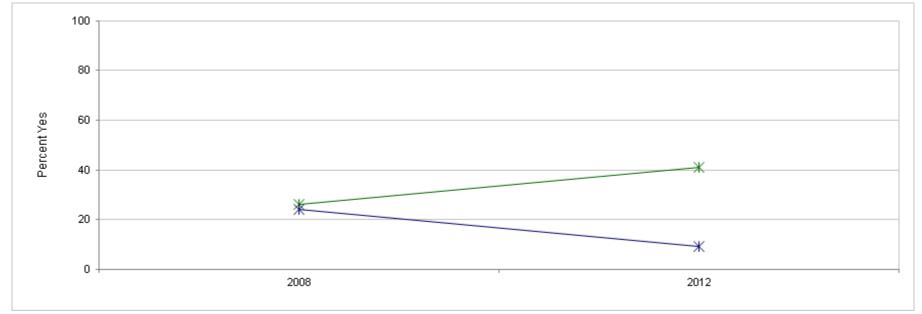
| Most recent HIGHER than Most recent LOWER than | 2008 | 2012 |
|--|------|------|
| * Total Women                                  | 33   | 47   |
| * Total Men                                    | 78   | NR   |

 There are no statistically significant differences for women or men between 2012 and 2008

WGRR 2012 Q98a

# Reasons for Not Reporting to a Military Authority: Thought Your Performance Evaluation or Chance for Promotion Would Suffer

Percent of Reserve Component Members Who Experienced Unwanted Sexual Contact and Did Not Report to a Military Authority, by Gender



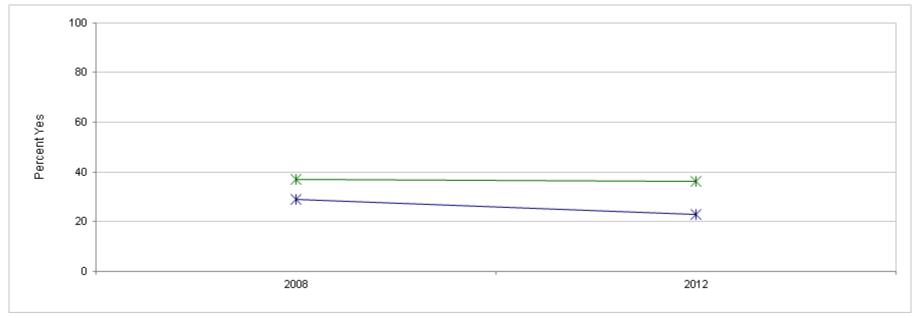
| Most recent HIGHER than Most recent LOVVER than | 2008 | 2012 |
|---|------|------|
| ★ Total Women                                   | 26   | 41   |
| * Total Men                                     | 24   | 9    |

 There are no statistically significant differences for women or men between 2012 and 2008

WGRR 2012 Q98i

# Reasons for Not Reporting to a Military Authority: Thought You Would Not Be Believed

Percent of Reserve Component Members Who Experienced Unwanted Sexual Contact and Did Not Report to a Military Authority, by Gender



| Most recent HIGHER than Most recent LOVVER than | 2008 | 2012 |
|---|------|------|
| * Total Women                                   | 37   | 36   |
| * Total Men                                     | 29   | 23   |

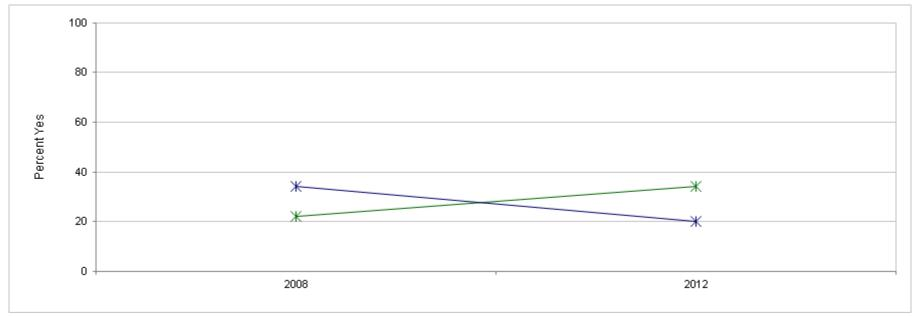
 There are no statistically significant differences for women or men between 2012 and 2008

WGRR 2012 Q98f



## Reasons for Not Reporting to a Military Authority: Thought Reporting Would Take Too Much Time and Effort

Percent of Reserve Component Members Who Experienced Unwanted Sexual Contact and Did Not Report to a Military Authority, by Gender



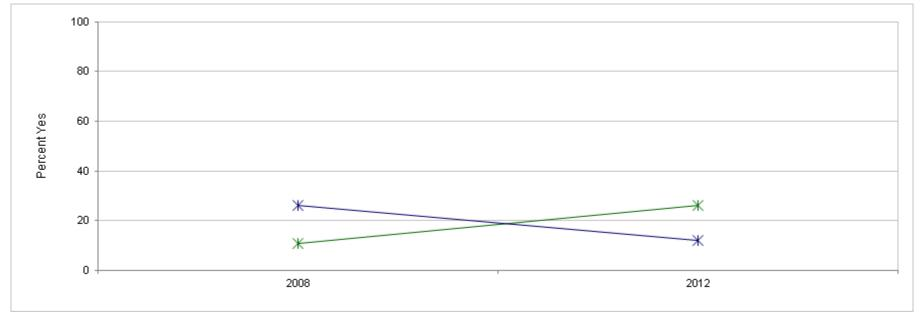
| Most recent HIGHER than Most recent LOVVER than | 2008 | 2012 |
|---|------|------|
| * Total Women                                   | 22   | 34   |
| * Total Men                                     | 34   | 20   |

 There are no statistically significant differences for women or men between 2012 and 2008

WGRR 2012 Q98g

# Reasons for Not Reporting to a Military Authority: Feared You or Others Would Be Punished for Infractions/Violations, Such as Underage Drinking

Percent of Reserve Component Members Who Experienced Unwanted Sexual Contact and Did Not Report to a Military Authority, by Gender



| Most recent HIGHER than Most recent LOWER than | 2008 | 2012 |
|--|------|------|
| * Total Women                                  | 11   | 26   |
| * Total Men                                    | 26   | 12   |

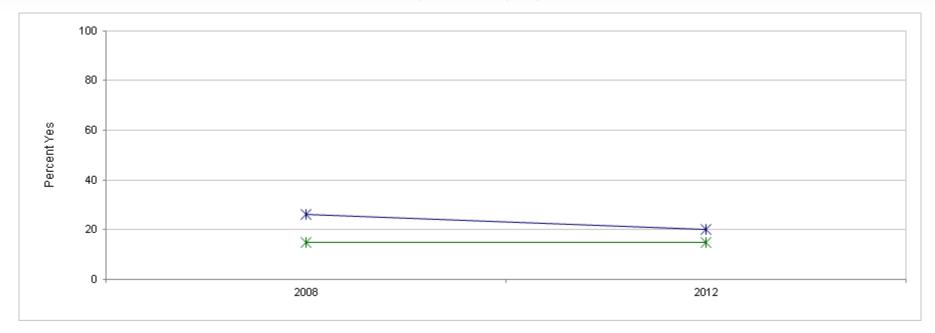
 There are no statistically significant differences for women or men between 2012 and 2008

WGRR 2012 Q98m



### Reasons for Not Reporting to a Military Authority: Other

Percent of Reserve Component Members Who Experienced Unwanted Sexual Contact and Did Not Report to a Military Authority, by Gender

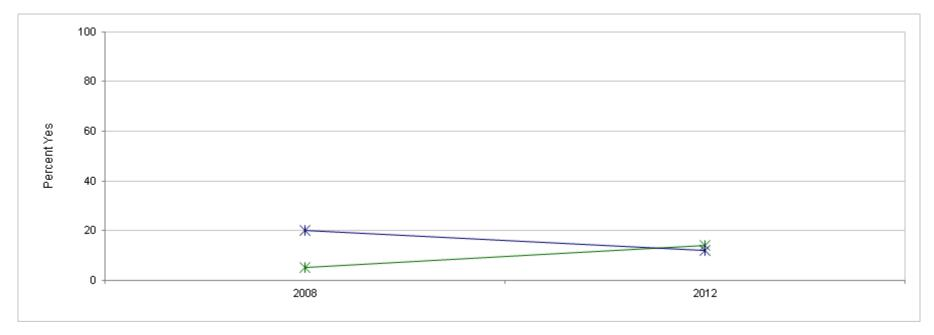


| Most recent HIGHER than Most recent LOVVER than | 2008 | 2012 |
|---|------|------|
| * Total Women                                   | 15   | 15   |
| * Total Men                                     | 26   | 20   |

 There are no statistically significant differences for women or men between 2012 and 2008

# Reasons for Not Reporting to a Military Authority: Did Not Know How To Report

Percent of Reserve Component Members Who Experienced Unwanted Sexual Contact and Did Not Report to a Military Authority, by Gender



| Most recent HIGHER than Most recent LOWER than | 2008 | 2012 |
|--|------|------|
| * Total Women                                  | 5    | 14   |
| * Total Men                                    | 20   | 12   |

 There are no statistically significant differences for women or men between 2012 and 2008

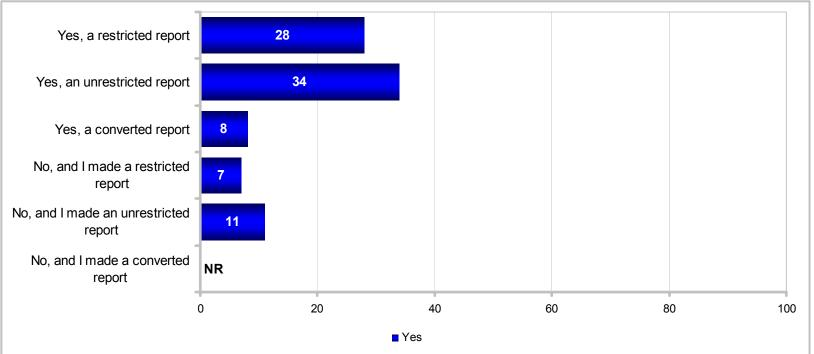
WGRR 2012 Q98b

HUMAN RELATIONS SURVEYS



### Would Make Same Reporting Decision Again in the One Situation

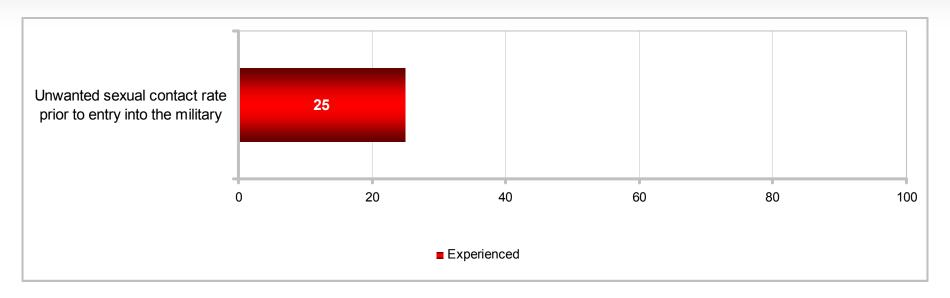
Percent of Reserve Component Women Who Experienced Unwanted Sexual Contact and Who Made a Restricted, Converted, or Unrestricted Report



- Of the 20% of women who made a restricted, converted, or unrestricted report to a military authority:
  - 28% would make the same decision of restricted report; 7% would not make the same decision of a restricted report
  - 34% would make the same decision of an unrestricted report; 11% would not make the same decision of an unrestricted report
  - 8% would make the same decision of a converted report; no, and I made a converted report is not reportable

### **Unwanted Sexual Contact Rate Prior to Entry Into the Military**

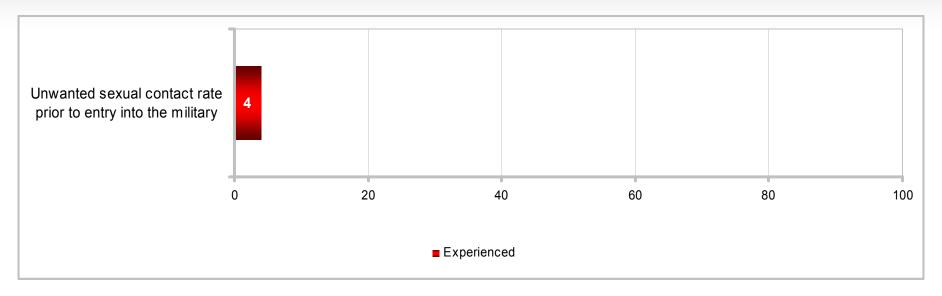
**Percent of All Reserve Component Women** 



 25% of women indicated they experienced unwanted sexual contact prior to entry into the military

### **Unwanted Sexual Contact Rate Prior to Entry Into the Military**

**Percent of All Reserve Component Men** 



 4% of men indicated they experienced unwanted sexual contact prior to entry into the military



### **Unwanted Sexual Contact Rate Prior to Entry Into the Military**

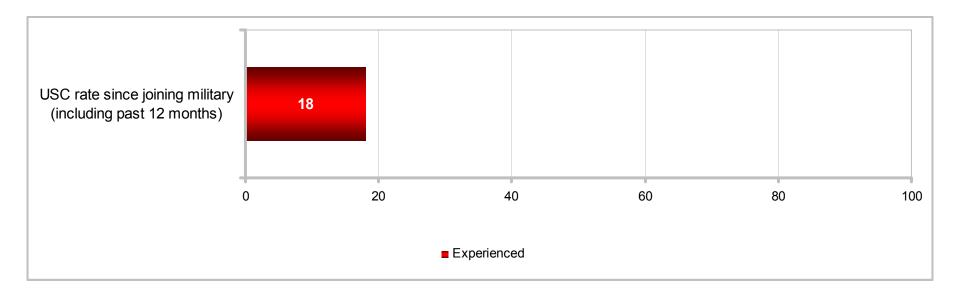
#### **Percent of All Reserve Component Members**

| DoD Reserve Women  KEY: Higher Response of Experienced Lower Response of Experienced Unwanted sexual contact rate prior to entry | Total Women | ARNG Women | USAR Women | USNR Women | USMCR Women | ANG Women | 9 USAFR Women | 51 – E4 Women | E5 – E9 Women | 01 - 03 Women | 04 – 06 Women |
|--|-------------|------------|------------|------------|-------------|-----------|---------------|---------------|---------------|---------------|---------------|
| into the military  |             |            |            |            |             |           |               |               |               |               |               |
| DoD Reserve Men  KEY:  Higher Response of Experienced  Lower Response of Experienced   | Total Men   | ARNG Men   | USAR Men   | USNR Men   | USMCR Men   | ANG Men   | USAFR Men     | E1 – E4 Men   | E5 – E9 Men   | 01 – 03 Men   | 04 – 06 Men   |
| Unwanted sexual contact rate prior to entry into the military  | 4           | 5          | 5          | 6          | 3           | 3         | 3             | 3             | 5             | 5             | 5             |

 Higher response of experienced led by O4 – O6 women and E5 – E9 women; lower response led by E1 – E4 women

### **Unwanted Sexual Contact Rate Since Joining the Military** (Including Past 12 Months)

**Percent of All Reserve Component Women** 

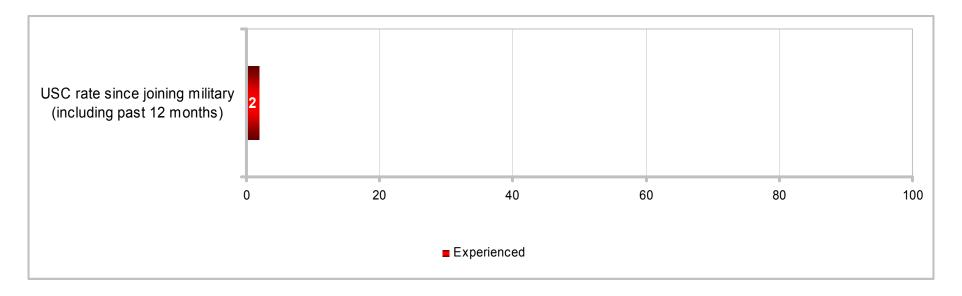


 18% of women indicated they experienced unwanted sexual contact since joining the military (including past 12 months)



# Unwanted Sexual Contact Rate Since Joining the Military (Including Past 12 Months)

**Percent of All Reserve Component Men** 



 2% of men indicated they experienced unwanted sexual contact since joining the military (including past 12 months)

HUMAN RELATIONS SURVEYS





**Percent of All Reserve Component Members** 

| DoD Reserve Women  KEY:  Higher Response of Experienced  Lower Response of Experienced | Total Women | ARNG Women | USAR Women | USNR Women | USMCR Women | ANG Women | USAFR Women | E1 – E4 Women | E5 – E9 Women | O1 – O3 Women | 04 – 06 Women |
|--|-------------|------------|------------|------------|-------------|-----------|-------------|---------------|---------------|---------------|---------------|
| USC rate since joining military (including past 12 months)                             | 18          | 17         | 19         | 18         | 18          | 16        | 17          | 12            | 23            | 18            | 22            |
| DoD Reserve Men  KEY:  Higher Response of Experienced  Lower Response of Experienced   | Total Men   | ARNG Men   | USAR Men   | USNR Men   | USMCR Men   | ANG Men   | USAFR Men   | E1 – E4 Men   | E5 – E9 Men   | O1 – O3 Men   | 04 – 06 Men   |
| USC rate since joining military (including past 12 months)                             | 2           | 2          | 2          | 3          | 2           | 1         | 1           | 1             | 3             | 2             | 2             |

 Higher response of experienced led by E5 – E9 women and O4 – O6 women; lower response led by E1 – E4 women

- 2.8% of women and 0.5% of men indicated experiencing USC the past 12 months
  - There are no statistically significant differences for women or men between 2012 and 2008

#### Of the 2.8% of women and 0.5% of men who experienced USC:

- 29% of women and 26% of men indicated experiencing unwanted sexual touching
  - There are no statistically significant differences for women or men between 2012 and 2008
- 32% of women and 11% of men indicated experiencing attempted sexual intercourse, anal or oral sex
  - There are no statistically significant differences for women or men between 2012 and 2008
- 27% of women indicated experiencing completed sexual intercourse, anal or oral sex (NR for men)
  - There are no statistically significant differences for women between 2012 and 2008
- 13% of women and 58% of men did not indicate what behaviors they experienced
  - For men, the 2012 percentage is significantly higher than 2008

- 52% of women and 23% of men indicated the situation occurred at a non-military location
- 49% of women and 57% of men indicated the situation occurred at a military installation
  - There are no statistically significant differences for women or men between 2012 and 2008

#### Of the 2.8% of women and 0.5% of men who experienced USC:

- 40% of women and 42% of men indicated the situation occurred during their work day/duty hours
- 36% of women and 25% of men indicated the situation occurred during Inactive Duty Training (IDT)/Drill weekends
- 13% of women and 26% of men indicated the situation occurred while they were deployed to a combat zone or to an area where they drew imminent danger pay or hostile fire pay

- 28% of women and 49% of men indicated the situation occurred while they were activated
  - There are no statistically significant differences for women or men between 2012 and 2008
- 16% of women and 26% of men indicated the situation occurred while they were deployed
  - There are no statistically significant differences for women or men between 2012 and 2008

- Of the 2.8% of women who experienced USC:
  - 29% indicated the situation involved multiple offenders
    - There are no statistically significant differences for women between 2012 and 2008
- Of the 2.8% of women who experienced USC:
  - 87% indicated the offender(s) were male only; 3% indicated the offender(s) were female only; and 9% indicated the offenders were both males and females
    - For women, the 2012 percentage who indicated the offenders were male only is significantly lower than 2008

- 49% of women and 51% of men indicated the offender was their military coworker(s)
  - There are no statistically significant differences for women or men between 2012 and 2008
- 37% of women and 18% of men indicated the offender was another military person(s) of higher rank/grade who was not in their chain of command
  - For women, the 2012 percentage is significantly lower than 2008
- 30% of women and 12% of men indicated the offender was someone in their military chain of command
  - There are no statistically significant differences for women or men between 2012 and 2008
- 24% of women and 23% of men indicated the offender was another military person(s)
  - There are no statistically significant differences for women or men between 2012 and 2008
- 16% of women and 15% of men indicated the offender was a person(s) in the local community
  - There are no statistically significant differences for women or men between 2012 and 2008
- 14% of women and 31% of men indicated the offender was their military subordinate(s)
  - There are no statistically significant differences for women or men between 2012 and 2008
- 9% of women and 5% of men indicated the offender was unknown
  - There are no statistically significant differences for women or men between 2012 and 2008
- 7% of women and 5% of men indicated the offender was a DoD/DHS civilian contractor(s)
  - There are no statistically significant differences for women or men between 2012 and 2008
- 6% of women and 9% of men indicated the offender was a DoD/DHS civilian employee(s)
  - There are no statistically significant differences for women or men between 2012 and 2008
- 4% of women and 5% of men indicated the offender was their spouse/significant other

# UNWANTED SEXUAL CONTACT (USC)

### **Summary of Findings**

#### Of the 2.8% of women and 0.5% of men who experienced USC:

- 2% of women and men indicated the offender used drugs to knock them out; 83% of women and 74% of men indicated the offender did not; and 15% of women and 25% of men were not sure
- 46% of women and 17% of men indicated they or the offender had been drinking alcohol before the incident
- -<1% of women and 2% of men indicated they or the offender had been using drugs before the incident

- 46% of women and 14% of men indicated the offender used some degree of physical force
  - There are no statistically significant differences for women or men between 2012 and 2008
- 17% of women and 11% of men indicated the offender threatened to ruin their reputation if they did not consent
  - There are no statistically significant differences for women or men between 2012 and 2008
- 9% of women and 16% of men indicated the offender threatened to physically harm them if they did not consent
  - There are no statistically significant differences for women or men between 2012 and 2008

## **UNWANTED SEXUAL CONTACT (USC)**

### **Summary of Findings**

#### Of the 2.8% of women and 0.5% of men who experienced USC:

— 39% of women and 14% of men indicated the offender sexually harassed them before/after the situation; 4% of women indicated the offender stalked them (NR for men); 22% of women and 15% of men indicated the offender both sexually harassed and stalked them; and 34% of women and 66% of men indicated the offender did not sexually harass nor stalked them

- 46% of women and 88% of men indicated that as a result of the situation they did not consider requesting a transfer; 28% of women and 7% of men indicated they did to a large extent
- 52% of women and 81% of men indicated that as a result of the situation they did not think about getting out of their Reserve component; 23% of women and 12% of men indicated they did to a large extent
- 49% of women and 88% of men indicated that as a result of the situation their work performance did not decrease; 16% of women indicated it did to a large extent (NR for men)



## **UNWANTED SEXUAL CONTACT (USC)**

### **Summary of Findings**

- Of the 2.8% of women who experienced USC:
  - 7% reported the situation to a civilian authority/organization; 10% reported to a military authority/organization; 10% reported to both; and 73% did not report
- Of the 20% of women who reported to a military authority:
  - 34% made only a restricted report; 46% only an unrestricted report; and 20% a converted report
- Of the 20% of women who reported to a military authority:
  - 22% reported within 24 hours; 14% within 2-3 days; 7% within 4-14 days; 14% within 15-30 days; and 42% after more than 30 days

# UNWANTED SEXUAL CONTACT (USC) Summary of Findings

#### Of the 20% of women who reported to a military authority:

- 62% satisfied with the quality of sexual assault advocacy services they received; 8% dissatisfied
- 46% satisfied with the reporting process overall; 34% dissatisfied
- 34% satisfied with the amount of time investigation process took/is taking; 39% dissatisfied
- 33% satisfied with how well they were/are kept informed about the progress of their case; 43% dissatisfied

#### Of the 20% of women who reported to a military authority:

- 61% were offered counseling services
- 50% were offered sexual assault advocacy services
- 48% were offered chaplain services
- 45% were offered legal services
- 38% were offered medical or forensic services

- Of the 20% of women who reported to a military authority, the reasons for reporting were:
  - 90% to stop the offender from hurting others
  - 88% to seek closure on the incident
  - 87% to stop the offender from hurting them again
  - 82% to discourage other potential offenders
  - 80% to seek help dealing with an emotional incident
  - 76% to seek justice
  - 67% to identify a fellow military member who is acting inappropriately
  - 54% to stop rumors by coming forward
  - 53% to seek mental health assistance
  - 44% to punish the offender
  - 30% to prevent the offender from continuing in the military
  - 28% to seek medical assistance
  - 20% for another reason

- Of the 80% of women and 93% of men who did not report to a military authority, the reasons for not reporting were:
  - 69% of women and 9% of men did not want anyone to know
    - There are no statistically significant differences for women or men between 2012 and 2008
  - 66% of women and 14% of men felt uncomfortable making a report
    - There are no statistically significant differences for women or men between 2012 and 2008
  - 59% of women and 13% of men were afraid of retaliation/reprisals from the person(s) who did it or from their friends
    - There are no statistically significant differences for women or men between 2012 and 2008
  - 57% of women and 13% of men thought they would be labeled a troublemaker
    - There are no statistically significant differences for women or men between 2012 and 2008
  - 50% of women and 21% of men did not think anything would be done
    - There are no statistically significant differences for women or men between 2012 and 2008
  - 48% of women and 21% of men did not think their report would be kept confidential
  - 47% of women thought it was not important enough to report (NR for men)
    - There are no statistically significant differences for women between 2012 and 2008
  - 46% of women and 12% of men heard about negative experiences other victims went through who reported their situation

- Of the 80% of women and 93% of men who did not report to a military authority, the reasons for not reporting were (continued):
  - 41% of women and 9% of men thought their performance evaluation or chance for promotion would suffer
    - There are no statistically significant differences for women or men between 2012 and 2008
  - 36% of women and 23% of men thought they would not be believed
    - There are no statistically significant differences for women or men between 2012 and 2008
  - 34% of women and 20% of men thought reporting would take too much time and effort
    - There are no statistically significant differences for women or men between 2012 and 2008
  - 29% of women and 17% of men were afraid of being assaulted again by the offender
  - 26% of women and 12% of men feared they or others would be punished for infractions/violations, such as underage drinking
    - There are no statistically significant differences for women or men between 2012 and 2008
  - 25% of women and 12% of men thought they might lose their security clearance/personnel reliability certification
  - 15% of women and 20% of men indicated another reason
    - There are no statistically significant differences for women or men between 2012 and 2008
  - 14% of women and 12% of men did not know how to report
    - There are no statistically significant differences for women or men between 2012 and 2008

- Of the 20% of women who made a restricted, converted, or unrestricted report to a military authority:
  - 28% would make the same decision of restricted report
  - 34% would make the same decision of an unrestricted report
  - 8% would make the same decision of a converted report
  - 7% would not make the same decision of a restricted report
  - 11% would not make the same decision of an unrestricted report

- 25% of women and 4% of men indicated they experienced unwanted sexual contact prior to entry into the military
  - Higher response of experienced led by O4 O6 women and E5 E9 women
  - Lower response of experienced led by E1 E4 women
- 18% of women and 2% of men indicated they experienced unwanted sexual contact since joining military (including past 12 months)
  - Higher response of experienced led by E5 E9 women and O4 O6 women
  - Lower response of experienced led by E1 E4 women



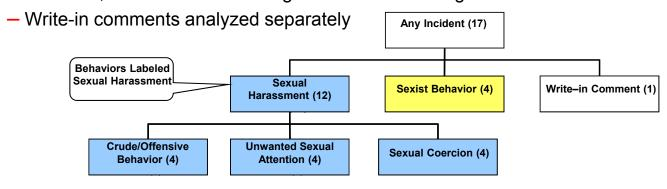
## **Contents**

|              |   | Slide |
|--------------|---|-------|
| •            | Introduction  | 3     |
| •            | Unwanted Sexual Contact   | 9     |
| $\checkmark$ | Unwanted Gender-Related Behaviors   | 106   |
|              | - Incident Rates for Components of Sexual Harassment  | 107   |
|              | - Sexual Harassment Incident Rate   | 113   |
|              | Sexist Behavior incident Rate   | 118   |
|              | - Location Where the One Situation Occurred   | 121   |
|              | - Characteristics of the Military Setting Where the One Situation Occurred                        | 125   |
|              | - Other Locations Where the One Situation Occurred  |       |
|              | - Status When the One Situation Occurred  | 136   |
|              | Multiple Offenders Involved in the One Situation  | 139   |
|              | Gender of Offender(s) in the One Situation  | 143   |
|              | Offender(s) in the One Situation  | 149   |
|              | Negative Actions as a Result of the Situation   | 162   |
|              | <ul> <li>Reporting the One Situation to a Civilian or Military Individual/Organization</li> </ul> | 169   |
|              | - Investigations and Actions Taken in the One Situation   | 177   |
|              | - Negative Actions in Response To Reporting the One Situation                                     |       |
|              | - Positive Actions in Response To Reporting the One Situation                                     | 183   |
|              | <ul> <li>Satisfaction With Aspects of the Reporting Process in the One Situation</li> </ul>       | 190   |
|              | Experiences of Professional and/or Social Retaliation for Reporting the One Situation             | 197   |
|              | - Reasons for Not Reporting the One Situation to a Military Authority                             | 205   |
|              | - Summary of Findings   |       |
| •            | Gender Discriminatory Behaviors and Sex Discrimination  | 239   |
| •            | Personnel Policies, Practices, and Training   | 253   |
| •            | Assessment of Progress  | 369   |

## Unwanted Gender-Related Behaviors: Sexual Harassment and Sexist Behavior Incident Rates

#### Definition and measure of sexual harassment and sexist behavior:

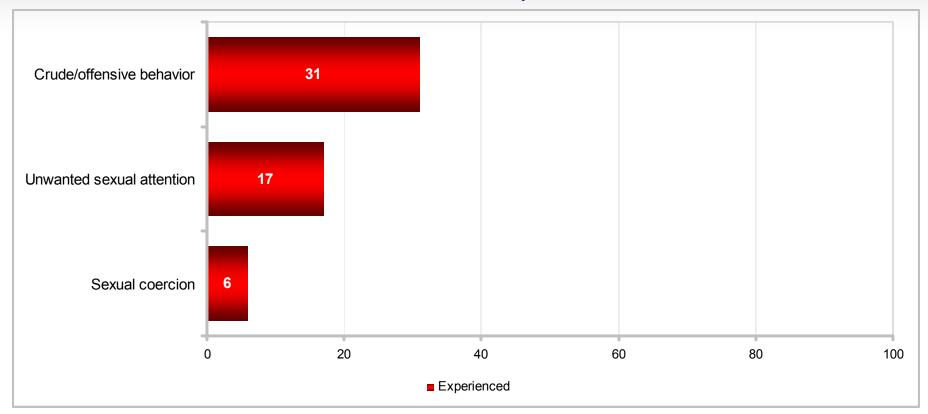
- DoD defines sexual harassment as "a form of sex discrimination that involves unwelcome sexual advances, requests for sexual favors, and other verbal or physical conduct of a sexual nature when:
  - Submission to such conduct is made either explicitly or implicitly a term or condition of a person's job, pay, or career, or
  - Submission to or rejection of such conduct by a person is used as a basis for career or employment decisions affecting that person, or
  - Such conduct has the purpose or effect of unreasonably interfering with an individual's work performance or creates an intimidating, hostile, or offensive working environment" (Department of Defense, 1995).
- The core measure of unwanted gender-related behaviors on the 2012 WGRR consists of 17 items
  - Sexual harassment measure has 12 items in a three-factor structure and a single "labeling" item
    - Crude/Offensive Behavior four items regarding offensive or embarrassing verbal/nonverbal behaviors of a sexual nature
    - Unwanted Sexual Attention four items regarding unwanted attempts to establish a sexual relationship
    - Sexual Coercion four items regarding classic *quid pro quo* instances of special treatment or favoritism conditioned on sexual cooperation
    - One "labeling" item that asks if the member considers any of the selected behaviors to be sexual harassment
  - Sexist behavior measure has four items that include verbal/nonverbal behaviors that convey insulting, offensive, and/or condescending attitudes based on gender of the Reserve component member





## **Incident Rates for Components of Sexual Harassment**

**Percent of All Reserve Component Women** 

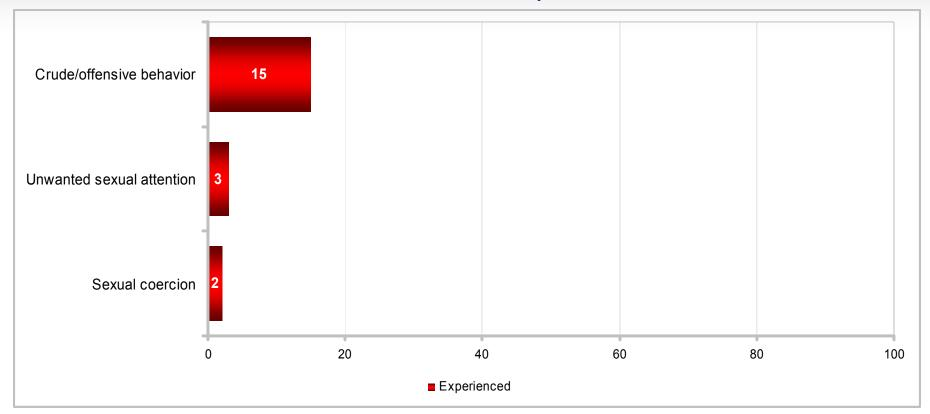


- 31% of women indicated experiencing crude/offensive behavior in the past 12 months
- 17% of women indicated experiencing unwanted sexual attention in the past 12 months
- 6% of women indicated experiencing sexual coercion in the past 12 months



## **Incident Rates for Components of Sexual Harassment**

**Percent of All Reserve Component Men** 



- 15% of men indicated experiencing crude/offensive behavior in the past 12 months
- 3% of men indicated experiencing unwanted sexual attention in the past 12 months
- 2% of men indicated experiencing sexual coercion in the past 12 months

HUMAN RELATIONS SURVEYS



## **Incident Rates for Components of Sexual Harassment**

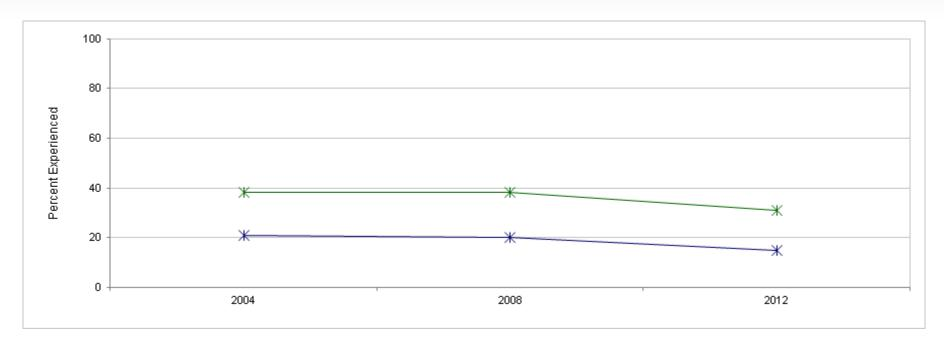
**Percent of All Reserve Component Members** 

| DoD Reserve Women  KEY:  Higher Response of Experienced  Lower Response of Experienced  Crude/offensive behavior | Total Women | 98 ARNG Women | รู USAR Women | USNR Women | S USMCR Women | ANG Women | USAFR Women | 6 E1 – E4 Women | 8 E5 – E9 Women | 33 O1 – O3 Women | 82 O4 - O6 Women |
|--|-------------|---------------|---------------|------------|---------------|-----------|-------------|-----------------|-----------------|------------------|------------------|
| Unwanted sexual attention  | 17          | 21            | 17            | 13         | 21            | 10        | 12          | 17              | 17              | 17               | 10               |
| Sexual coercion  | 6           | 8             | 7             | 4          | 8             | 3         | 3           | 7               | 6               | 5                | 2                |
| DoD Reserve Men  KEY:  Higher Response of Experienced  Lower Response of Experienced                             | Total Men   | ARNG Men      | USAR Men      | USNR Men   | USMCR Men     | ANG Men   | USAFR Men   | E1 – E4 Men     | E5 – E9 Men     | 01 – 03 Men      | 04 - 06 Men      |
| Crude/offensive behavior   | 15          | 17            | 15            | 16         | 18            | 12        | 11          | 14              | 16              | 20               | 13               |
| Unwanted sexual attention  | 3           | 3             | 2             | 3          | 4             | 1         | 2           | 3               | 3               | 3                | 1                |
| Sexual coercion  | 2           | 2             | 1             | 3          | 3             | 0         | 1           | 2               | 2               | 1                | 0                |

- Higher response of *crude/offensive behavior* led by ARNG women and O1 O3 men; lower response led by USAFR men, ANG men, USAFR women, USNR women, and ANG women
- Higher response of unwanted sexual attention led by ARNG women; lower response led by ANG women, O4 – O6 women, and USAFR women
- Higher response of sexual coercion led by ARNG women; lower response led by O4 O6 women, ANG women, USAFR women, and USNR women

## **Crude/Offensive Behavior Incident Rate**

Percent of All Reserve Component Members, by Gender



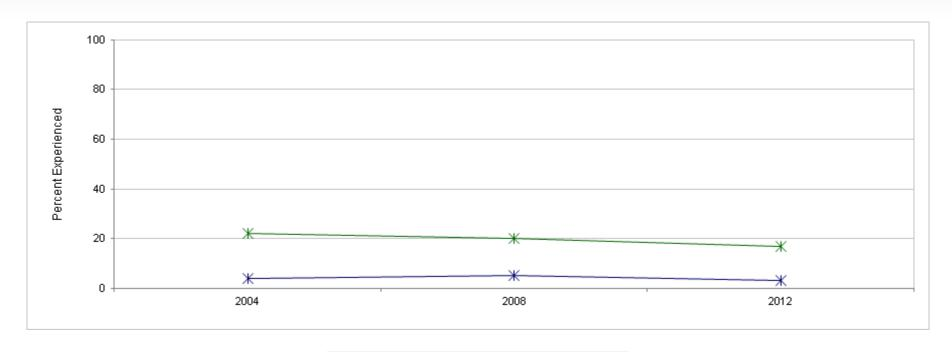
| Most recent HIGHER than Most recent LOWER than | 2004 | 2008 | 2012 |
|--|------|------|------|
| * Total Women                                  | 38   | 38   | 31   |
| * Total Men                                    | 21   | 20   | 15   |

• For both women and men, the 2012 percentages are significantly lower than 2004 and 2008



### **Unwanted Sexual Attention Incident Rate**

Percent of All Reserve Component Members, by Gender



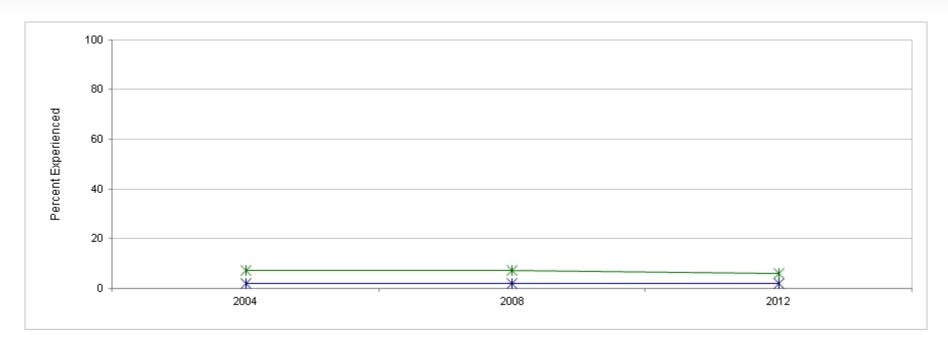
| Most recent HIGHER than Most recent LOWER than | 2004 | 2008 | 2012 |
|--|------|------|------|
| * Total Women                                  | 22   | 20   | 17   |
| * Total Men                                    | 4    | 5    | 3    |

• For women, the 2012 percentage is significantly lower than 2004; for men the 2012 percentage is significantly lower than 2008



## **Sexual Coercion Incident Rate**

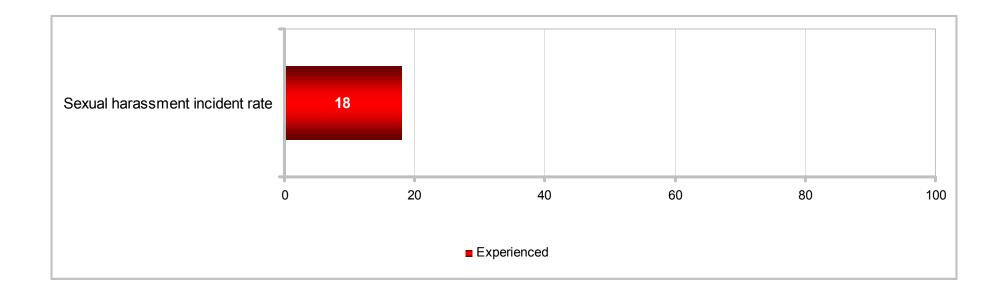
#### **Percent of All Reserve Component Members, by Gender**



| Most recent HIGHER than Most recent LOVVER than | 2004 | 2008 | 2012 |
|---|------|------|------|
| * Total Women                                   | 7    | 7    | 6    |
| * Total Men                                     | 2    | 2    | 2    |

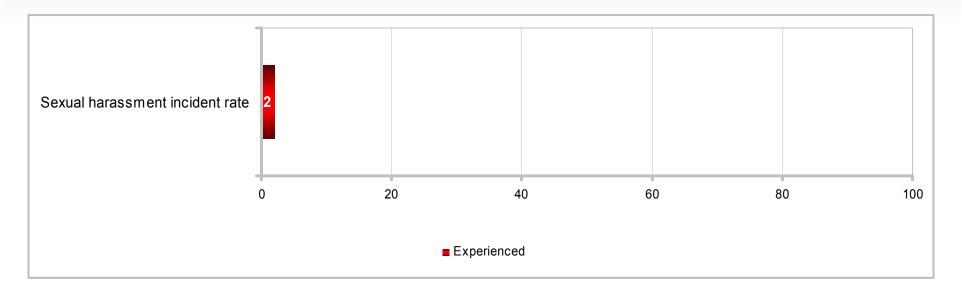
• There are no statistically significant differences for women or men between 2012 and 2008 or 2004

#### **Percent of All Reserve Component Women**



• 18% of women indicated experiencing sexual harassment in the past 12 months

#### **Percent of All Reserve Component Men**



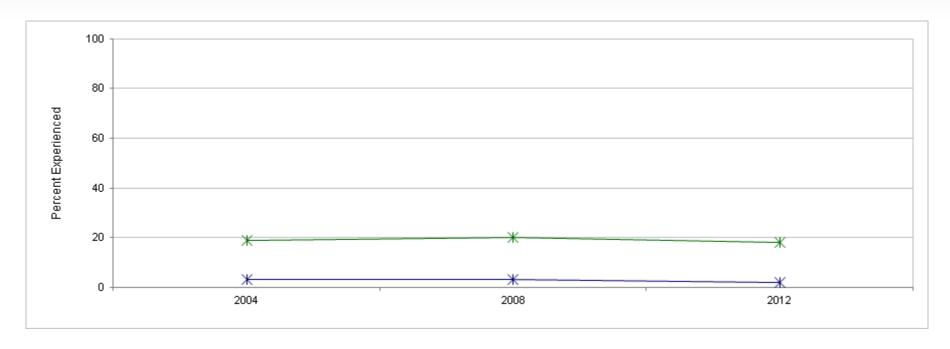
• 2% of men indicated experiencing sexual harassment in the past 12 months

#### **Percent of All Reserve Component Members**

| DoD Reserve Women  KEY:  Higher Response of Experienced  Lower Response of Experienced  Sexual harassment incident rate | 8 Total Women | 22 ARNG Women | USAR Women | USNR Women | USMCR Women | 2 ANG Women | USAFR Women | 8 E1 – E4 Women | 6 E5 – E9 Women | 6 O1 – O3 Women | 14 O4 – O6 Women |
|---|---------------|---------------|------------|------------|-------------|-------------|-------------|-----------------|-----------------|-----------------|------------------|
| DoD Reserve Men  KEY:  Higher Response of Experienced Lower Response of Experienced  Sexual harassment incident rate    | N Total Men   | ARNG Men      | v USAR Men | USNR Men   | w USMCR Men | ANG Men     | USAFR Men   | 2 E1 – E4 Men   | 2 E5 - E9 Men   | 2 O1 – O3 Men   | 1 O4 - O6 Men    |

Higher response of experienced led by ARNG women; lower response led by ANG women, USNR women, USAFR women, and O4 - O6 women

#### Percent of All Reserve Component Members, by Gender

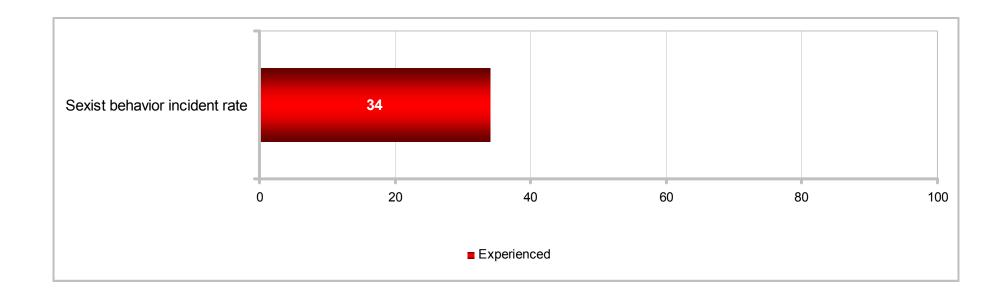


| Most recent HIGHER than Most recent LOWER than | 2004 | 2008 | 2012 |
|--|------|------|------|
| * Total Women                                  | 19   | 20   | 18   |
| * Total Men                                    | 3    | 3    | 2    |

• There are no statistically significant differences for women or men between 2012 and 2008 or 2004

WGRR 2012 Q56, Q57

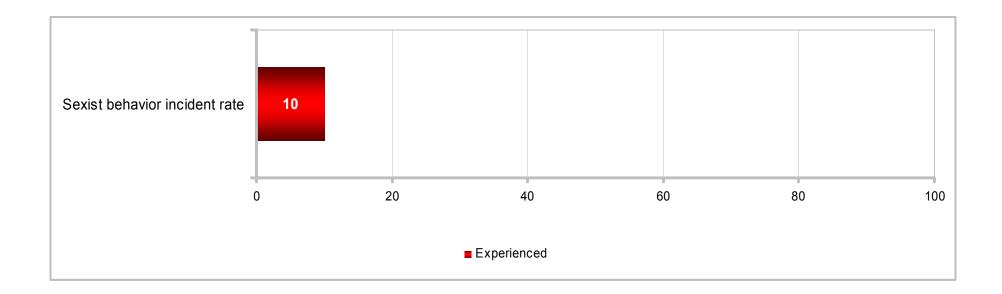
## **Sexist Behavior Incident Rate Percent of All Reserve Component Women**



• 34% of women indicated experiencing sexist behavior in the past 12 months

## **Sexist Behavior Incident Rate**

### **Percent of All Reserve Component Men**



• 10% of men indicated experiencing sexist behavior in the past 12 months



### **Sexist Behavior Incident Rate**

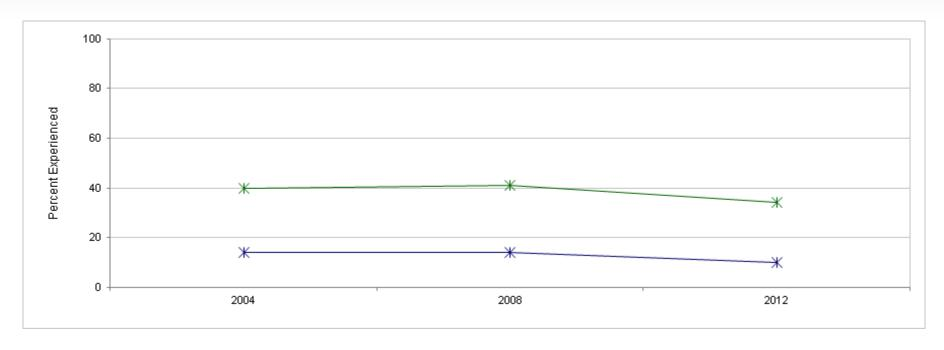
**Percent of All Reserve Component Members** 

 Higher response of experienced led by ARNG women and E5 – E9 men; lower response led by USAFR men, ANG men, E1 – E4 men, USAFR women, USNR women, and E1 – E4 women



## **Sexist Behavior Incident Rate**

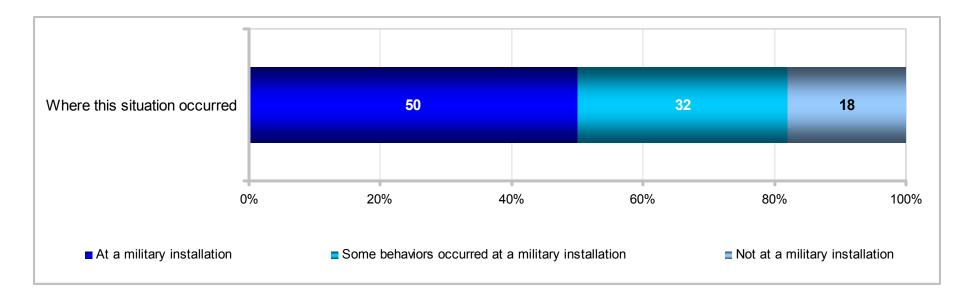
#### **Percent of All Reserve Component Members, by Gender**



| Most recent HIGHER than Most recent LOVVER than | 2004 | 2008 | 2012 |
|---|------|------|------|
| * Total Women                                   | 40   | 41   | 34   |
| * Total Men                                     | 14   | 14   | 10   |

• For both women and men, the 2012 percentages are significantly lower than 2004 and 2008

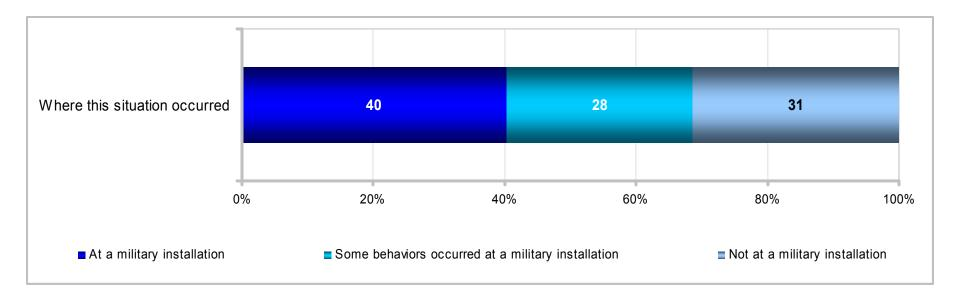
#### Percent of Reserve Component Women Who Experienced Unwanted Gender-Related Behavior



- Of the 41% of women who experienced UGR (crude/offensive behavior, unwanted sexual attention, sexual coercion, and/or sexist behavior):
  - 50% indicated the situation occurred at a military installation; 32% indicated some behaviors occurred at a military installation; 18% indicated the situation did not occur at a military installation



#### Percent of Reserve Component Men Who Experienced Unwanted Gender-Related Behavior



- Of the 18% of men who experienced UGR (crude/offensive behavior, unwanted sexual attention, sexual coercion, and/or sexist behavior):
  - 40% indicated the situation occurred at a military installation; 28% indicated some behaviors occurred at a military installation; 31% indicated the situation did not occur at a military installation

Percent of Reserve Component Women Who Experienced Unwanted Gender-Related Behavior

| DoD Reserve Women  KEY: Higher Response Lower Response |  | Total Women | ARNG Women | USAR Women | USNR Women | USMCR Women | ANG Women | USAFR Women | E1 – E4 Women | E5 – E9 Women | 01 – 03 Women | 04 - 06 Women |
|--|--|-------------|------------|------------|------------|-------------|-----------|-------------|---------------|---------------|---------------|---------------|
|  | At a military installation                         | 50          | 49         | 50         | 49         | 50          | 52        | 55          | 45            | 52            | 55            | 65            |
| Where this situation occurred                          | Some behaviors occurred at a military installation | 32          | 32         | 34         | 30         | 33          | 31        | 29          | 35            | 31            | 29            | 24            |
|  | Not at a military installation                     | 18          | 19         | 16         | 20         | 17          | 17        | 15          | 20            | 17            | 15            | 11            |

- Higher response of at a military installation led by O4 O6 women; lower response led by E1 E4 women
- Lower response of some behaviors occurred at a military installation led by O4 O6 women
- Lower response of not at a military installation led by O4 O6 women



#### Percent of Reserve Component Men Who Experienced Unwanted Gender-Related Behavior

| DoD Reserve Men  KEY:  Higher Response  Lower Response |  | Total Men | ARNG Men | USAR Men | USNR Men | USMCR Men | ANG Men | USAFR Men | E1 – E4 Men | E5 – E9 Men | 01 – 03 Men | 04 – 06 Men |
|--|--|-----------|----------|----------|----------|-----------|---------|-----------|-------------|-------------|-------------|-------------|
|  | At a military installation                         | 40        | 39       | 44       | 37       | 42        | 39      | 44        | 38          | 39          | 52          | 40          |
| Where this situation occurred                          | Some behaviors occurred at a military installation | 28        | 28       | 28       | 26       | 30        | 30      | 27        | 29          | 28          | 27          | 29          |
|  | Not at a military installation                     | 31        | 33       | 28       | 37       | 29        | 31      | 29        | 33          | 32          | 21          | 30          |

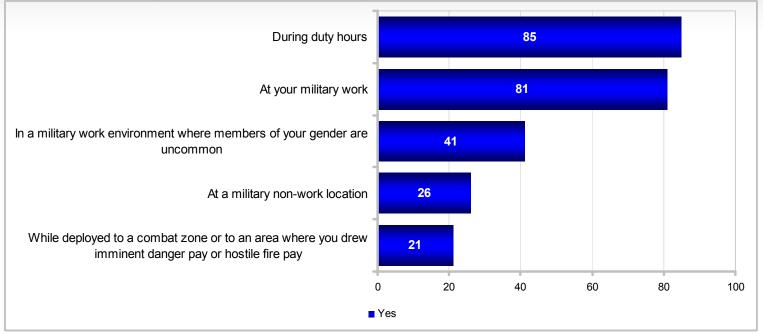
- Higher response of at a military installation led by O1 O3 men
- Lower response of not at a military installation led by O1 O3 men

HUMAN RELATIONS SURVEYS



## Characteristics of the Military Setting Where the One Situation Occurred

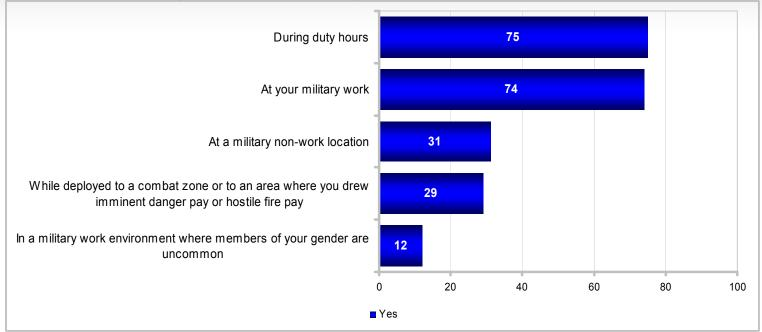
Percent of Reserve Component Women Who Experienced Unwanted Gender-Related Behavior On Base



- Of the 41% of women who experienced UGR (crude/offensive behavior, unwanted sexual attention, sexual coercion, and/or sexist behavior) on base:
  - 85% indicated the situation occurred during duty hours
  - 81% indicated the situation occurred at their military work
  - 41% indicated the situation occurred in a military work environment where members of their gender are uncommon
  - 26% indicated the situation occurred at a military non-work location
  - 21% indicated the situation occurred while deployed to a combat zone or to an area where they drew imminent danger pay
    or hostile fire pay

## Characteristics of the Military Setting Where the One Situation Occurred

Percent of Reserve Component Men Who Experienced Unwanted Gender-Related Behavior On Base



- Of the 18% of men who experienced UGR (crude/offensive behavior, unwanted sexual attention, sexual coercion, and/or sexist behavior):
  - 75% indicated the situation occurred during duty hours
  - 74% indicated the situation occurred at their military work
  - 31% indicated the situation occurred at a military non-work location
  - 29% indicated the situation occurred while deployed to a combat zone or to an area where they drew imminent danger pay
    or hostile fire pay
  - 12% indicated the situation occurred in a military work environment where members of their gender are uncommon



## Characteristics of the Military Setting Where the One Situation Occurred

Percent of Reserve Component Women Who Experienced Unwanted Gender-Related Behavior On Base

| DoD Reserve Women  KEY:  Higher Response of Yes  Lower Response of Yes                               | Total Women | ARNG Women | USAR Women | USNR Women | USMCR Women | ANG Women | USAFR Women | E1 – E4 Women | E5 – E9 Women | O1 – O3 Women | 04 - 06 Women |
|--|-------------|------------|------------|------------|-------------|-----------|-------------|---------------|---------------|---------------|---------------|
| During duty hours  | 85          | 85         | 86         | 80         | 82          | 86        | 86          | 81            | 88            | 85            | 90            |
| At your military work  | 81          | 80         | 81         | 75         | 86          | 84        | 80          | 77            | 83            | 77            | 86            |
| In a military work environment where members of your gender are uncommon                             | 41          | 43         | 37         | 40         | 51          | 47        | 41          | 42            | 42            | 42            | 38            |
| At a military non-work location  | 26          | 26         | 29         | 27         | 31          | 20        | 22          | 25            | 27            | 24            | 22            |
| While deployed to a combat zone or to an area where you drew imminent danger pay or hostile fire pay | 21          | 27         | 20         | 18         | 16          | 15        | 11          | 17            | 25            | 21            | 21            |

- Higher response of situation occurred during duty hours led by O4 O6 women and E5 E9 women; lower response led by E1 – E4 women
- Higher response of situation occurred while deployed to a combat zone led by ARNG women and E5
  - E9 women; lower response led by USAFR women, ANG women, and E1 E4 women



## Characteristics of the Military Setting Where the One Situation Occurred

Percent of Reserve Component Men Who Experienced Unwanted Gender-Related Behavior On Base

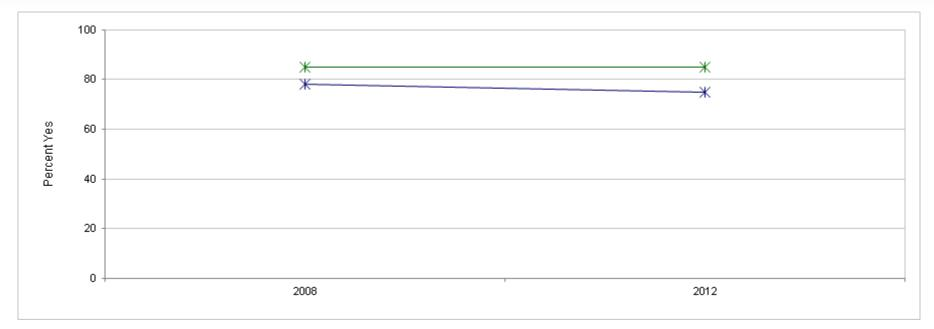
| DoD Reserve Men  KEY:  Higher Response of Yes  Lower Response of Yes                                 | Total Men | ARNG Men | USAR Men | USNR Men | USMCR Men | ANG Men | USAFR Men | E1 – E4 Men | E5 – E9 Men | O1 – O3 Men | 04 – 06 Men |
|--|-----------|----------|----------|----------|-----------|---------|-----------|-------------|-------------|-------------|-------------|
| During duty hours  | 75        | 78       | 69       | 83       | 55        | 79      | 85        | 69          | 77          | 85          | 78          |
| At your military work  | 74        | 78       | 64       | 80       | 59        | 76      | 80        | 71          | 74          | 80          | 71          |
| In a military work environment where members of your gender are uncommon                             | 12        | 13       | 9        | 15       | 14        | 13      | 13        | 13          | 12          | 13          | 9           |
| At a military non-work location  | 31        | 31       | 30       | 27       | 46        | 19      | 32        | 35          | 28          | 30          | 28          |
| While deployed to a combat zone or to an area where you drew imminent danger pay or hostile fire pay | 29        | 35       | 26       | 30       | 12        | 20      | 18        | 26          | 29          | 32          | 26          |

- Lower response of situation occurred at their military work led by USAR men
- Lower response of situation occurred at a military non-work location led by ANG men
- Higher response of situation occurred while deployed to a combat zone led by ARNG men; lower response led by USMCR men



## **One Situation Occurred During Duty Hours**

Percent of Reserve Component Members Who Experienced Unwanted Gender-Related Behavior On Base, by Gender



| Most recent HIGHER than Most recent LOVVER than | 2008 | 2012 |
|---|------|------|
| * Total Women                                   | 85   | 85   |
| * Total Men                                     | 78   | 75   |

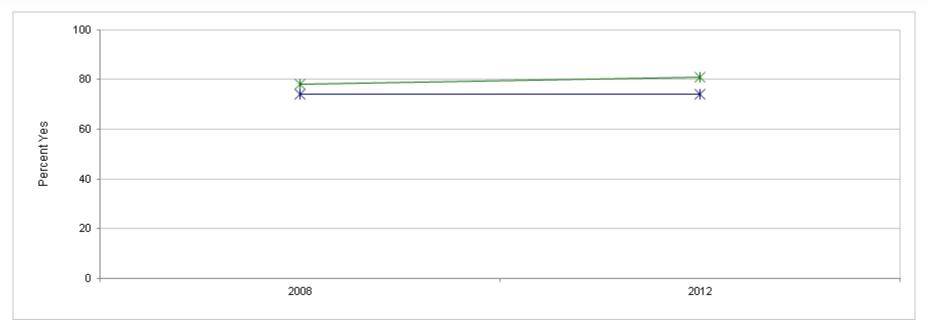
 There are no statistically significant differences for women or men between 2012 and 2008

WGRR 2012 Q60b



## One Situation Occurred at Your Military Work

Percent of Reserve Component Members Who Experienced Unwanted Gender-Related Behavior On Base, by Gender



| Most recent HIGHER than Most recent LOVVER than | 2008 | 2012 |
|---|------|------|
| * Total Women                                   | 78   | 81   |
| * Total Men                                     | 74   | 74   |

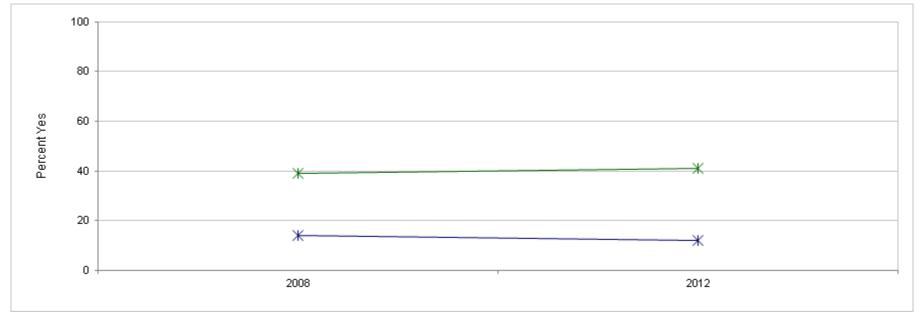
 There are no statistically significant differences for women or men between 2012 and 2008

WGRR 2012 Q60a



## One Situation Occurred in a Military Work Environment Where Members of Your Gender are Uncommon

Percent of Reserve Component Members Who Experienced Unwanted Gender-Related Behavior On Base, by Gender



| Most recent HIGHER than Most recent LOVVER than | 2008 | 2012 |
|---|------|------|
| * Total Women                                   | 39   | 41   |
| * Total Men                                     | 14   | 12   |

 There are no statistically significant differences for women or men between 2012 and 2008

WGRR 2012 Q60c

HUMAN RELATIONS SURVEYS



## One Situation Occurred at a Military non-work Location

Percent of Reserve Component Members Who Experienced Unwanted Gender-Related Behavior On Base, by Gender



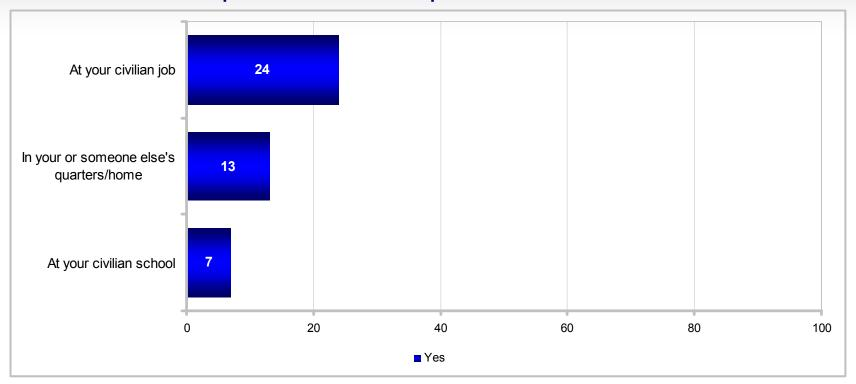
| Most recent HIGHER than Most recent LOWER than | 2008 | 2012 |
|--|------|------|
| * Total Women                                  | 26   | 26   |
| * Total Men                                    | 30   | 31   |

 There are no statistically significant differences for women or men between 2012 and 2008

WGRR 2012 Q60d



#### Percent of Reserve Component Women Who Experienced Unwanted Gender-Related Behavior

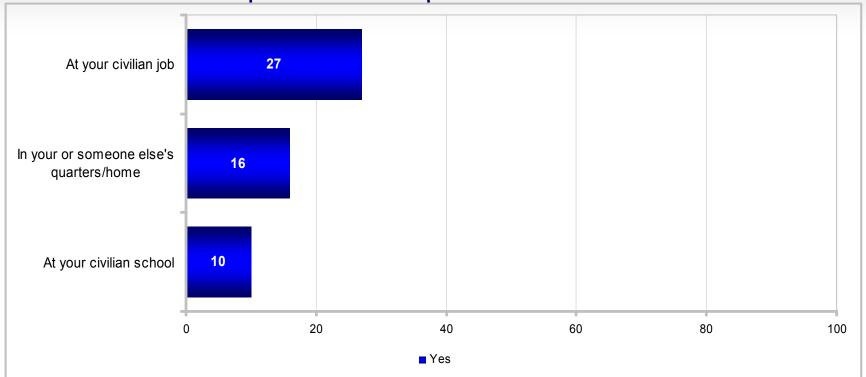


- Of the 41% of women who experienced UGR (crude/offensive behavior, unwanted sexual attention, sexual coercion, and/or sexist behavior):
  - 24% indicated the situation occurred at their civilian job
  - 13% indicated the situation occurred in their or someone else's quarters/home
  - 7% indicated the situation occurred at their civilian school





Percent of Reserve Component Men Who Experienced Unwanted Gender-Related Behavior



- Of the 18% of men who experienced UGR (crude/offensive behavior, unwanted sexual attention, sexual coercion, and/or sexist behavior):
  - 27% indicated the situation occurred at their civilian job
  - 16% indicated the situation occurred in their or someone else's quarters/home
  - 10% indicated the situation occurred at their civilian school



#### Other Locations Where the One Situation Occurred

Percent of Reserve Component Members Who Experienced Unwanted Gender-Related Behavior

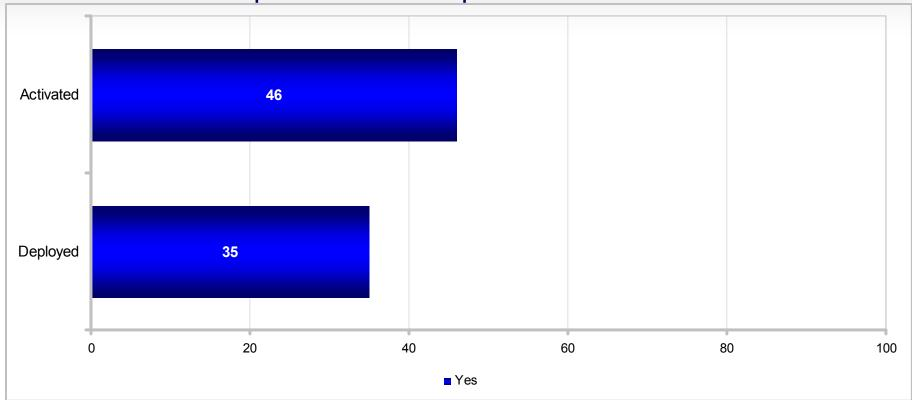
| DoD Reserve Women  KEY: Higher Response of Yes Lower Response of Yes | Total Women | ARNG Women | USAR Women | USNR Women | USMCR Women | ANG Women | USAFR Women | E1 – E4 Women | E5 – E9 Women | 01 – 03 Women | 04 – 06 Women |
|--|-------------|------------|------------|------------|-------------|-----------|-------------|---------------|---------------|---------------|---------------|
| At your civilian job   | 24          | 22         | 24         | 21         | 9           | 30        | 34          | 21            | 28            | 22            | 25            |
| In your or someone else's quarters/home                              | 13          | 14         | 16         | 13         | 12          | 6         | 11          | 16            | 14            | 8             | 7             |
| At your civilian school  | 7           | 9          | 5          | 7          | 4           | 5         | 5           | 11            | 5             | 4             | 1             |
| DoD Reserve Men  |             |            |            |            |             |           |             |               |               |               |               |

| DoD Reserve Men                         |           |          |          |          |         |         |         |           |           |           |           |
|---|-----------|----------|----------|----------|---------|---------|---------|-----------|-----------|-----------|-----------|
| KEY:                                    |           |          |          |          |         |         |         |           |           |           |           |
| Higher Response of Yes                  |           | _        | _        | _        | Men     |         | Men     | Men       | Men       | Men       | Men       |
| Lower Response of Yes                   | Total Men | ARNG Men | USAR Men | USNR Men | USMCR M | ANG Men | USAFR M | E1 – E4 M | E5 – E9 M | 01 - 03 M | 04 – 06 M |
| At your civilian job                    | 27        | 23       | 23       | 26       | 30      | 37      | 44      | 26        | 29        | 18        | 29        |
| In your or someone else's quarters/home | 16        | 18       | 12       | 15       | 34      | 7       | 5       | 20        | 16        | 11        | 2         |
| At your civilian school                 | 10        | 13       | 5        | 8        | 22      | 3       | 4       | 12        | 10        | 11        | 3         |

- Higher response of situation occurred at their civilian job led by USAFR men and USAFR women; lower response led by USMCR women
- Lower response of situation occurred in their or someone else's quarters/home led by O4 O6 men, USAFR men, ANG women, ANG men, O4 – O6 women, and O1 – O3 women
- Higher response of situation occurred at their civilian school led by E1 E4 women; lower response led by O4 O6 women, ANG men, and O4 O6 men

#### **Status When the One Situation Occurred**

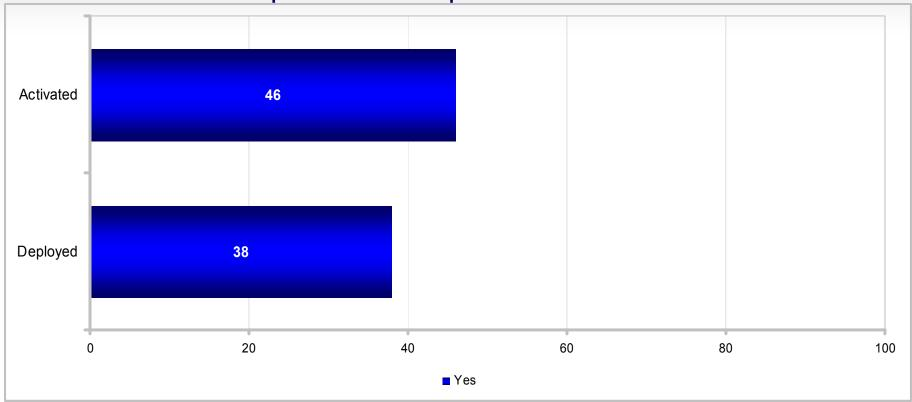
Percent of Reserve Component Women Who Experienced Unwanted Gender-Related Behavior



- Of the 41% of women who experienced UGR (crude/offensive behavior, unwanted sexual attention, sexual coercion, and/or sexist behavior):
  - 46% indicated the situation occurred while activated
  - 35% indicated the situation occurred while deployed

#### **Status When the One Situation Occurred**

Percent of Reserve Component Men Who Experienced Unwanted Gender-Related Behavior



- Of the 18% of men who experienced UGR (crude/offensive behavior, unwanted sexual attention, sexual coercion, and/or sexist behavior):
  - 46% indicated the situation occurred while activated
  - 38% indicated the situation occurred while deployed



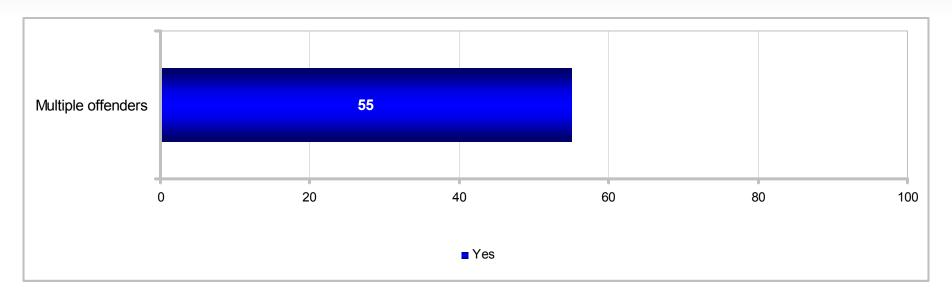
#### **Status When the One Situation Occurred**

Percent of Reserve Component Members Who Experienced Unwanted Gender-Related Behavior

| DoD Reserve Women  KEY: Higher Response of Yes Lower Response of Yes | 9 Total Women | 45 ARNG Women | USAR Women | USNR Women | G USMCR Women | ANG Women | & USAFR Women | 8 E1 – E4 Women | 5 E5 – E9 Women | \$ 01 – 03 Women | 45 O4 – O6 Women |
|--|---------------|---------------|------------|------------|---------------|-----------|---------------|-----------------|-----------------|------------------|------------------|
| Activated Deployed   | 35            | 39            | 36         | 35         | 25            | 29        | 24            | 29              | 40              | 33               | 36               |
| DoD Reserve Men  KEY:  Higher Response of Yes  Lower Response of Yes | Total Men     | ARNG Men      | USAR Men   | USNR Men   | USMCR Men     | ANG Men   | USAFR Men     | E1 – E4 Men     | E5 – E9 Men     | O1 – O3 Men      | 04 – 06 Men      |
| Activated  | 46            | 48            | 49         | 47         | 33            | 43        | 27            | 45              | 44              | 54               | 48               |
| Deployed   | 38            | 43            | 40         | 43         | 15            | 30        | 21            | 35              | 39              | 43               | 37               |

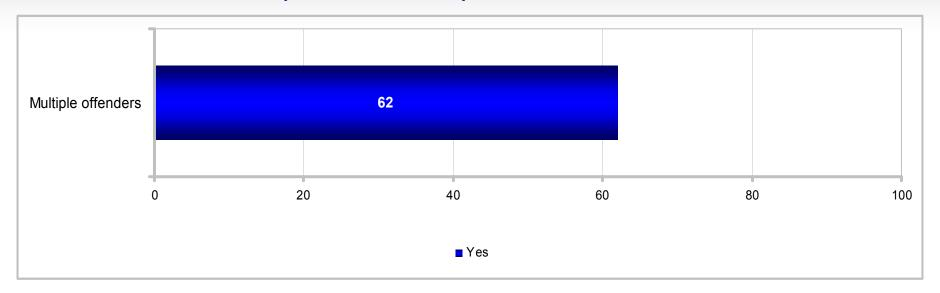
- Higher response of activated led by USAR women; lower response led by USAFR men and ANG women
- Higher response of deployed led by E5 E9 women; lower response led by USMCR men, USAFR men, USAFR women, and E1 – E4 women

Percent of Reserve Component Women Who Experienced Unwanted Gender-Related Behavior

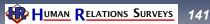


- Of the 41% of women who experienced UGR (crude/offensive behavior, unwanted sexual attention, sexual coercion, and/or sexist behavior):
  - 55% indicated the situation involved multiple offenders

#### Percent of Reserve Component Men Who Experienced Unwanted Gender-Related Behavior



- Of the 18% of men who experienced UGR (crude/offensive behavior, unwanted sexual attention, sexual coercion, and/or sexist behavior):
  - 62% indicated the situation involved multiple offenders



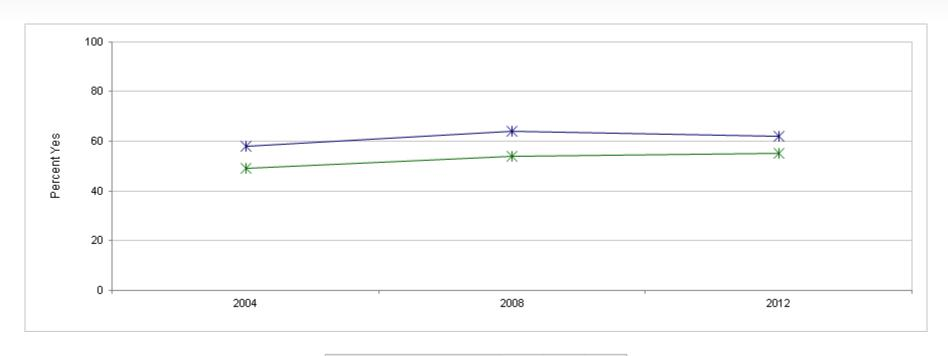
Percent of Reserve Component Members Who Experienced Unwanted Gender-Related Behavior

| DoD Reserve Women  KEY:  Higher Response of Yes  Lower Response of Yes | Total Women | ARNG Women | SAR Women | SNR Women | SMCR Women | NG Women | USAFR Women | – E4 Women | - E9 Women | - O3 Women | 1 – 06 Women |
|--|-------------|------------|-----------|-----------|------------|----------|-------------|------------|------------|------------|--------------|
|  | P           | AR         | US        | ns        | ns         | ¥        | ns          | 핃          | E5         | 5          | 9            |
| Multiple offenders   | 55          | 57         | 54        | 51        | 54         | 57       | 53          | 56         | 56         | 49         | 53           |

| DoD Reserve Men        |           |          |          |          |         |         |         |           |           |           |           |
|------------------------|-----------|----------|----------|----------|---------|---------|---------|-----------|-----------|-----------|-----------|
| KEY:                   |           |          |          |          |         |         |         |           |           | _         |           |
| Higher Response of Yes | اءا       | <u>_</u> | <u>_</u> | <u>_</u> | Men     |         | Men     | Men       | Men       | Men       | Men       |
| Lower Response of Yes  | Total Men | ARNG Men | USAR Men | USNR Men | USMCR N | ANG Men | USAFR M | E1 – E4 M | E5 – E9 M | 01 - 03 N | 04 – 06 N |
| Multiple offenders     | 62        | 64       | 53       | 64       | 63      | 74      | 62      | 62        | 63        | 66        | 49        |

 There are no statistically significant differences for women or men by Reserve component or by paygrade

Percent of Reserve Component Members Who Experienced Unwanted Gender-Related Behavior, by Gender

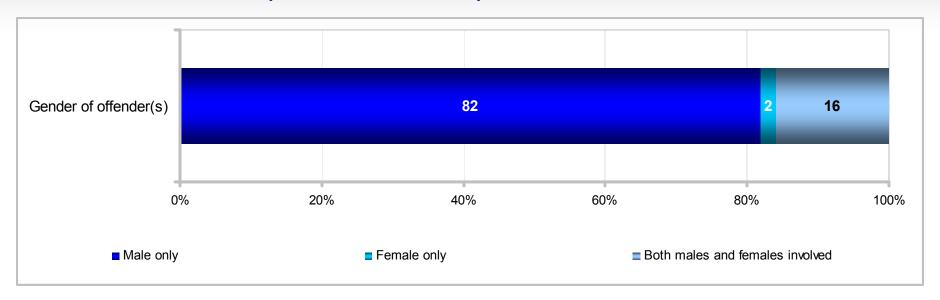


| Most recent HIGHER than Most recent LOWER than | 2004 | 2008 | 2012 |
|--|------|------|------|
| * Total Women                                  | 49   | 54   | 55   |
| * Total Men                                    | 58   | 64   | 62   |

 For women, the 2012 percentage is significantly higher than 2004; there are no statistically significant differences for men

# Gender of Offender(s) in the One Situation

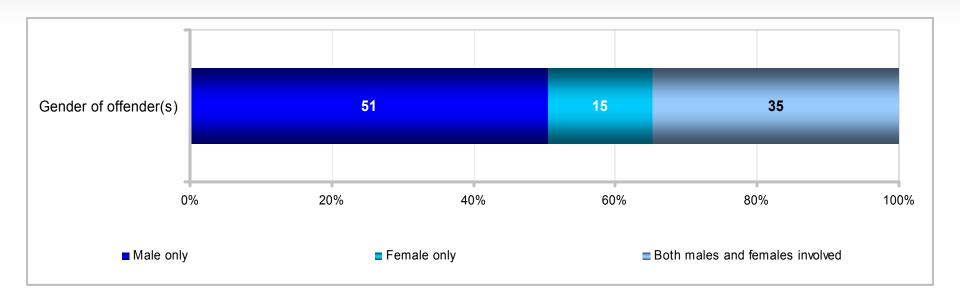
#### Percent of Reserve Component Women Who Experienced Unwanted Gender-Related Behavior



- Of the 41% of women who experienced UGR (crude/offensive behavior, unwanted sexual attention, sexual coercion, and/or sexist behavior):
  - 82% indicated the offender(s) was male only; 2% indicated the offender(s) was female only; and 16% indicated both males and females were involved

# Gender of Offender(s) in the One Situation

#### Percent of Reserve Component Men Who Experienced Unwanted Gender-Related Behavior



- Of the 18% of men who experienced UGR (crude/offensive behavior, unwanted sexual attention, sexual coercion, and/or sexist behavior):
  - 51% indicated the offender(s) was male only; 15% indicated the offender(s) was female only; and 35% indicated both males and females were involved



# Gender of Offender(s) in the One Situation

#### Percent of Reserve Component Members Who Experienced Unwanted Gender-Related Behavior

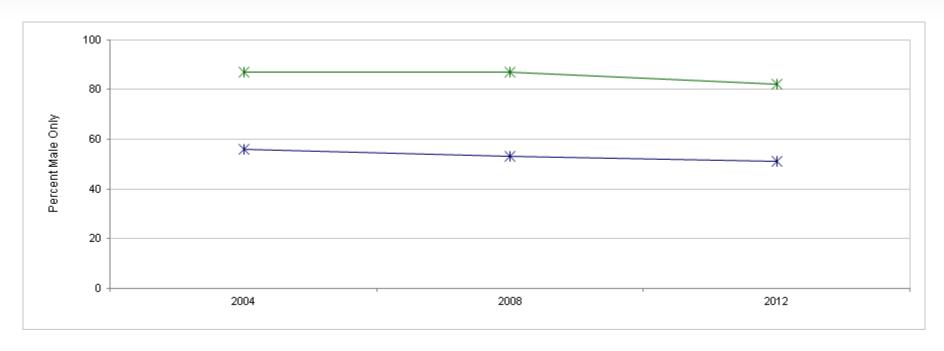
| DoD Reserve \ KEY: Higher Resp | onse                            | Total Women | ARNG Women | USAR Women | USNR Women | USMCR Women | ANG Women | USAFR Women | E1 – E4 Women | E5 – E9 Women | O1 – O3 Women | 04 – 06 Women |
|--------------------------------|---------------------------------|-------------|------------|------------|------------|-------------|-----------|-------------|---------------|---------------|---------------|---------------|
|                                | Male only                       | 82          | 83         | 82         | 79         | 87          | 84        | 82          | 80            | 82            | 88            | 88            |
| Gender of offender(s)          | Female only                     | 2           | 2          | 1          | 2          | 2           | 2         | 2           | 2             | 2             | 1             | 2             |
|                                | Both males and females involved | 16          | 15         | 17         | 19         | 11          | 14        | 16          | 18            | 16            | 11            | 10            |
| DoD Reserve                    | e Men                           |             |            |            |            |             |           |             |               |               |               |               |
| KEY:<br>Higher Resp            | oneo                            |             |            |            |            | _           |           | _           | _             | _             | _             | _             |
| Lower Resp                     |                                 | Total Men   | ARNG Men   | USAR Men   | USNR Men   | USMCR Men   | ANG Men   | USAFR Men   | – E4 Men      | – E9 Men      | - 03 Men      | – 06 Men      |
|                                |                                 | To          | AR         | US         | ns         | ns          | A         | US          | 핃             | E5            | 2             | 9             |
|                                | Male only                       | 51          | 53         | 43         | 50         | 56          | 55        | 52          | 53            | 50            | 45            | 56            |
| Gender of offender(s)          | Female only                     | 15          | 16         | 18         | 9          | 3           | 10        | 20          | 13            | 16            | 16            | 13            |
|                                | Both males and females involved | 35          | 31         | 39         | 41         | 42          | 35        | 28          | 33            | 35            | 39            | 30            |

- Higher response of male only led by O4 O6 women and O1 O3 women
- Lower response of female only led by USMCR men
- Lower response of both males and females involved led by O4 O6 women and O1 O3 women



#### **Male Offender Only in the One Situation**

Percent of Reserve Component Members Who Experienced Unwanted Gender-Related Behavior, by Gender



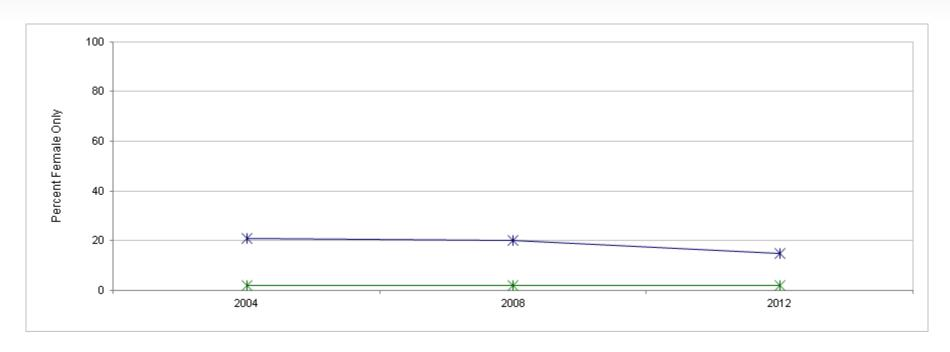
| Most recent HIGHER than Most recent LOVVER than | 2004 | 2008 | 2012 |
|---|------|------|------|
| * Total Women                                   | 87   | 87   | 82   |
| * Total Men                                     | 56   | 53   | 51   |

• For women, the 2012 percentage is significantly lower than 2004; there are no statistically significant differences for men



# Female Offender Only in the One Situation

Percent of Reserve Component Members Who Experienced Unwanted Gender-Related Behavior, by Gender

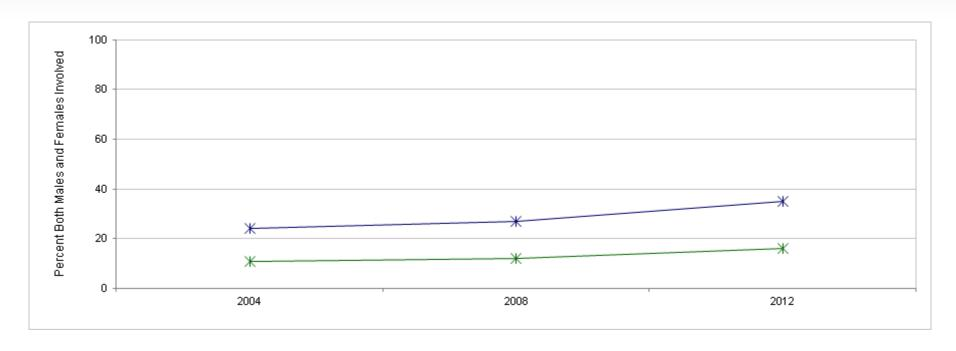


| Most recent HIGHER than Most recent LOVVER than | 2004 | 2008 | 2012 |
|---|------|------|------|
| * Total Women                                   | 2    | 2    | 2    |
| * Total Men                                     | 21   | 20   | 15   |

 There are no statistically significant differences for women or men between 2012 and 2008 or 2004

#### **Both Male and Female Offenders in the One Situation**

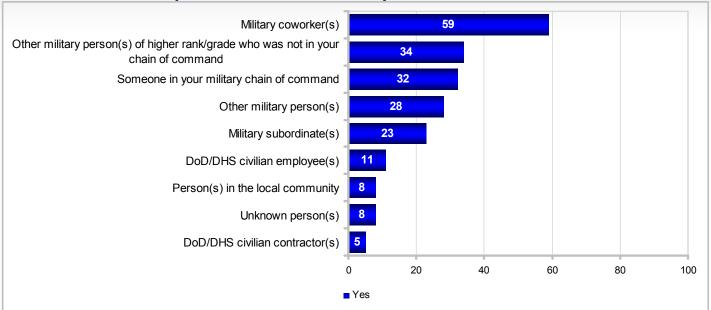
Percent of Reserve Component Members Who Experienced Unwanted Gender-Related Behavior, by Gender



| Most recent HIGHER than Most recent LOVVER than | 2004 | 2008 | 2012 |
|---|------|------|------|
| * Total Women                                   | 11   | 12   | 16   |
| * Total Men                                     | 24   | 27   | 35   |

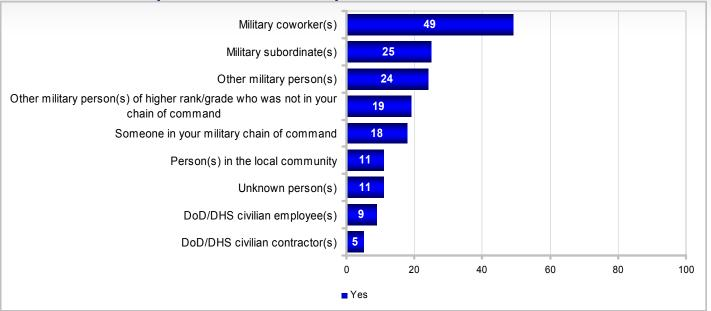
For women and men, the 2012 percentages are significantly higher than 2004

#### Percent of Reserve Component Women Who Experienced Unwanted Gender-Related Behavior



- Of the 41% of women who experienced UGR (crude/offensive behavior, unwanted sexual attention, sexual coercion, and/or sexist behavior):
  - 59% indicated the offender(s) was a military coworker(s)
  - 34% indicated the offender(s) was another military person(s) of higher rank/grade who was not in their chain of command
  - 32% indicated the offender(s) was someone in their military chain of command
  - 28% indicated the offender(s) was another military person(s)
  - 23% indicated the offender(s) was a military subordinate(s)
  - 11% indicated the offender(s) was a DoD/DHS civilian employee(s)
  - 8% indicated the offender(s) was a person(s) in the local community
  - 8% indicated the offender(s) was an unknown person(s)
  - 5% indicated the offender(s) was a DoD/DHS civilian contractor(s)

#### Percent of Reserve Component Men Who Experienced Unwanted Gender-Related Behavior



- Of the 18% of men who experienced UGR (crude/offensive behavior, unwanted sexual attention, sexual coercion, and/or sexist behavior):
  - 49% indicated the offender(s) was a military coworker(s)
  - 25% indicated the offender(s) was a military subordinate(s)
  - 24% indicated the offender(s) was another military person(s)
  - 19% indicated the offender(s) was another military person(s) of higher rank/grade who was not in their chain of command
  - 18% indicated the offender(s) was someone in their military chain of command
  - 11% indicated the offender(s) was a person(s) in the local community
  - 11% indicated the offender(s) was an unknown person(s)
  - 9% indicated the offender(s) was a DoD/DHS civilian employee(s)
  - 5% indicated the offender(s) was a DoD/DHS civilian contractor(s)

#### Percent of Reserve Component Women Who Experienced Unwanted Gender-Related Behavior

| DoD Reserve Women  KEY:  Higher Response of Yes  Lower Response of Yes                    | Total Women | ARNG Women | USAR Women | USNR Women | USMCR Women | ANG Women | USAFR Women | E1 – E4 Women | E5 – E9 Women | O1 – O3 Women | 04 – 06 Women |
|---|-------------|------------|------------|------------|-------------|-----------|-------------|---------------|---------------|---------------|---------------|
| Military coworker(s)  | 59          | 60         | 58         | 56         | 49          | 60        | 62          | 58            | 61            | 59            | 53            |
| Other military person(s) of higher rank/<br>grade who was not in your chain of<br>command | 34          | 36         | 33         | 29         | 35          | 37        | 35          | 38            | 33            | 30            | 25            |
| Someone in your military chain of command   | 32          | 32         | 36         | 31         | 30          | 26        | 27          | 31            | 31            | 32            | 34            |
| Other military person(s)  | 28          | 28         | 28         | 25         | 29          | 32        | 29          | 26            | 32            | 26            | 26            |
| Military subordinate(s)   | 23          | 23         | 24         | 22         | 24          | 21        | 20          | 17            | 26            | 30            | 28            |
| DoD/DHS civilian employee(s)  | 11          | 7          | 10         | 12         | 6           | 18        | 18          | 8             | 13            | 6             | 15            |
| Person(s) in the local community  | 8           | 8          | 8          | 7          | 4           | 8         | 12          | 10            | 8             | 4             | 6             |
| Unknown person(s)   | 8           | 9          | 7          | 3          | 9           | 8         | 8           | 9             | 8             | 5             | 5             |
| DoD/DHS civilian contractor(s)  | 5           | 4          | 6          | 3          | 3           | 3         | 5           | 3             | 5             | 4             | 6             |

- Higher response of offender(s) was another military person(s) of higher rank/grade who was not in their chain of command led by E1 – E4 women; lower response led by O4 – O6 women
- Lower response of offender(s) was someone in their military chain of command led by ANG women
- Higher response of offender(s) was another military person(s) led by E5 E9 women
- Higher response of offender(s) was a military subordinate(s) led by O1 O3 women; lower response of led by E1 E4 women
- Higher response of offender(s) was a DoD/DHS civilian employee(s) led by USAFR women, ANG women, and E5 E9 women; lower response led by O1 – O3 women, ARNG women, and E1 – E4 women
- Lower response of offender(s) was a person(s) in the local community led by O1 O3 women
- Lower response of offender(s) was an unknown person led by USNR women



#### Percent of Reserve Component Men Who Experienced Unwanted Gender-Related Behavior

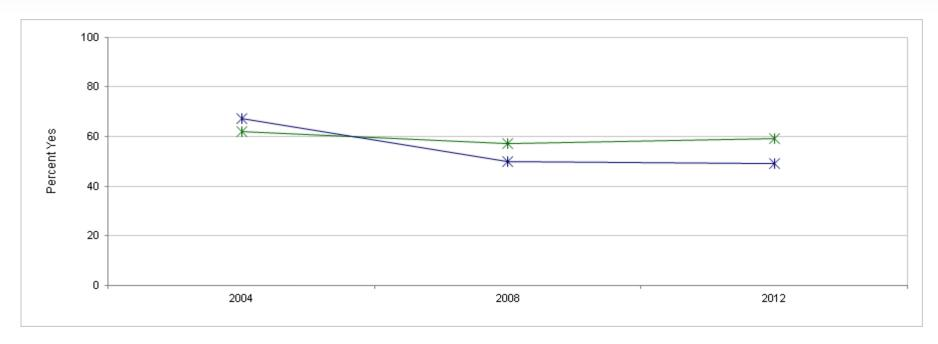
| DoD Reserve Men  KEY:  Higher Response of Yes  Lower Response of Yes                      | Total Men | ARNG Men | USAR Men | USNR Men | USMCR Men | ANG Men | USAFR Men | E1 – E4 Men | E5 – E9 Men | O1 – O3 Men | 04 – 06 Men |
|---|-----------|----------|----------|----------|-----------|---------|-----------|-------------|-------------|-------------|-------------|
| Military coworker(s)  | 49        | 49       | 47       | 49       | 44        | 59      | 47        | 50          | 48          | 52          | 47          |
| Other military person(s) of higher rank/<br>grade who was not in your chain of<br>command | 19        | 21       | 18       | 21       | 11        | 19      | 19        | 23          | 19          | 11          | 12          |
| Someone in your military chain of command   | 18        | 19       | 14       | 27       | 14        | 16      | 20        | 18          | 20          | 13          | 12          |
| Other military person(s)  | 24        | 25       | 24       | 31       | 16        | 21      | 26        | 21          | 27          | 26          | 23          |
| Military subordinate(s)   | 25        | 26       | 23       | 28       | 19        | 22      | 29        | 14          | 29          | 38          | 36          |
| DoD/DHS civilian employee(s)  | 9         | 7        | 9        | 10       | 7         | 14      | 30        | 6           | 11          | 6           | 14          |
| Person(s) in the local community  | 11        | 11       | 9        | 10       | 20        | 10      | 11        | 11          | 11          | 8           | 8           |
| Unknown person(s)   | 11        | 11       | 8        | 11       | 15        | 11      | 12        | 11          | 12          | 5           | 10          |
| DoD/DHS civilian contractor(s)  | 5         | 4        | 4        | 5        | 8         | 6       | 7         | 3           | 5           | 4           | 8           |

- Lower response of offender(s) was another military person(s) of higher rank/grade who was not in your chain of command led by O1 – O3 men
- Higher response of offender(s) was a military subordinate(s) led by O1 O3 men, O4 O6 men, and E5 E9 men; lower response led by E1 E4 men
- Higher response of offender(s) was a DoD/DHS civilian employee(s) led by USAFR men; lower response led by ARNG men
- Lower response of offender(s) was an unknown person(s) led by O1 O3 men



#### **Offender Was Military Coworker**

Percent of Reserve Component Members Who Experienced Unwanted Gender-Related Behavior, by Gender



| Most recent HIGHER than Most recent LOVVER than | 2004 | 2008 | 2012 |
|---|------|------|------|
| * Total Women                                   | 62   | 57   | 59   |
| * Total Men                                     | 67   | 50   | 49   |

• For men, the 2012 percentage is significantly lower than 2004; there are no statistically significant differences for women

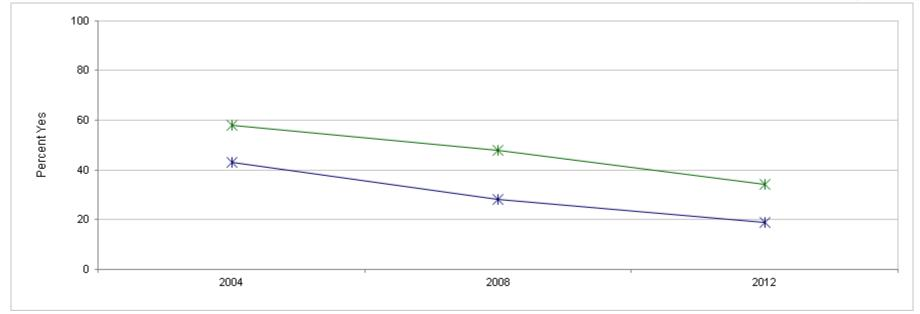
WGRR 2012 Q64c

HUMAN RELATIONS SURVEYS



# Offender Was Other Military Person of Higher Rank/Grade Who Was Not in Your Chain of Command

Percent of Reserve Component Members Who Experienced Unwanted Gender-Related Behavior, by Gender

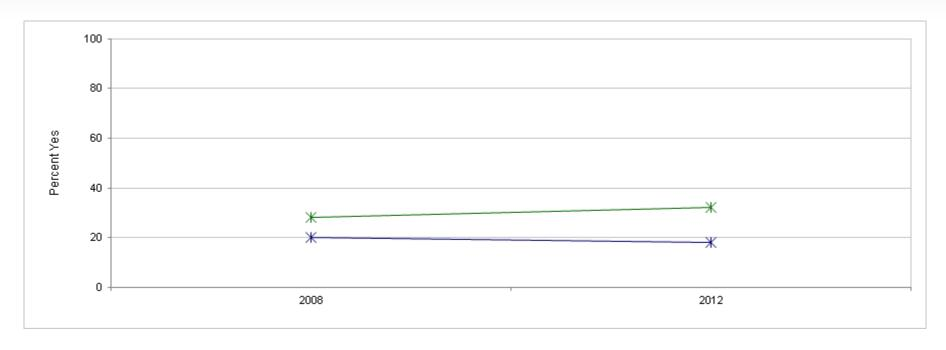


| Most recent HIGHER than Most recent LOVVER than | 2004 | 2008 | 2012 |
|---|------|------|------|
| * Total Women                                   | 58   | 48   | 34   |
| * Total Men                                     | 43   | 28   | 19   |

For women and men, the 2012 percentages are significantly lower than 2004 and 2008

# Offender Was Someone in Your Military Chain of Command

Percent of Reserve Component Members Who Experienced Unwanted Gender-Related Behavior, by Gender



| Most recent HIGHER than Most recent LOVVER than | 2008 | 2012 |
|---|------|------|
| * Total Women                                   | 28   | 32   |
| * Total Men                                     | 20   | 18   |

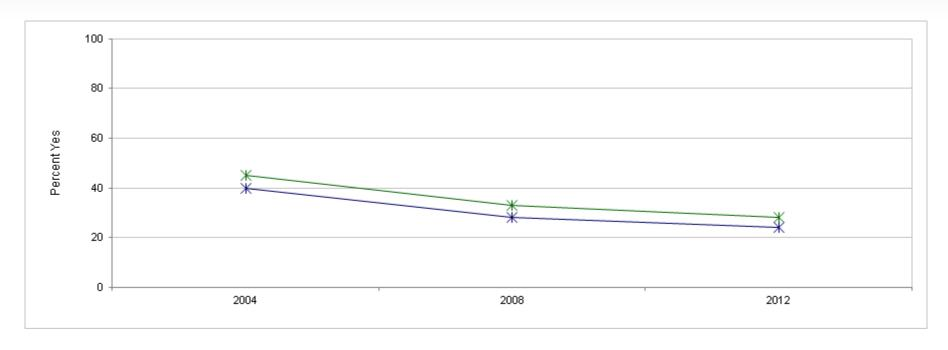
• There are no statistically significant differences for women or men between 2012 and 2008

WGRR 2012 Q64a



#### **Offender Was Other Military Person**

Percent of Reserve Component Members Who Experienced Unwanted Gender-Related Behavior, by Gender



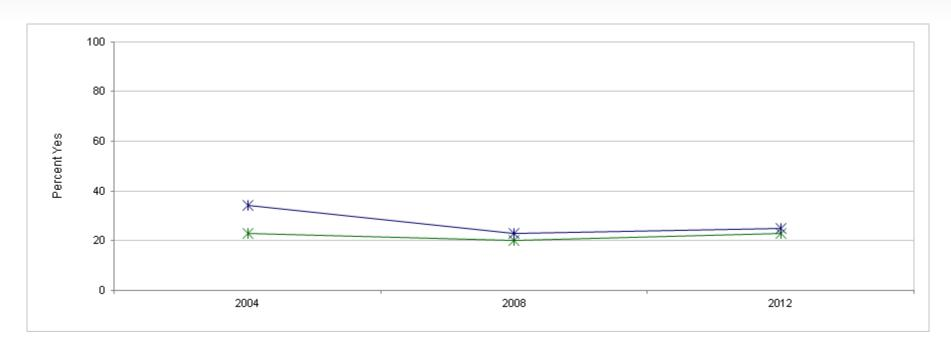
| Most recent HIGHER than Most recent LOWER than | 2004 | 2008 | 2012 |
|--|------|------|------|
| * Total Women                                  | 45   | 33   | 28   |
| * Total Men                                    | 40   | 28   | 24   |

• For women and men, the 2012 percentages are significantly lower than 2004



#### **Offender Was Military Subordinate**

Percent of Reserve Component Members Who Experienced Unwanted Gender-Related Behavior, by Gender



| Most recent HIGHER than Most recent LOWER than | 2004 | 2008 | 2012 |
|--|------|------|------|
| * Total Women                                  | 23   | 20   | 23   |
| * Total Men                                    | 34   | 23   | 25   |

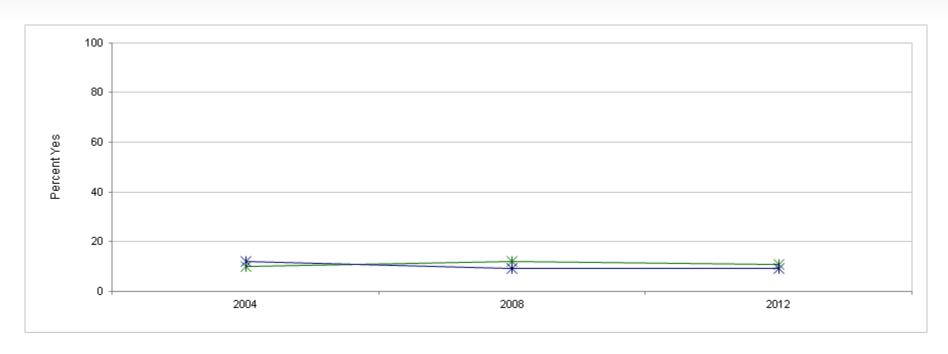
• For men, the 2012 percentage is significantly lower than 2004; there are no statistically significant differences for women

WGRR 2012 Q64d



# Offender Was DoD/DHS Civilian Employee

Percent of Reserve Component Members Who Experienced Unwanted Gender-Related Behavior, by Gender



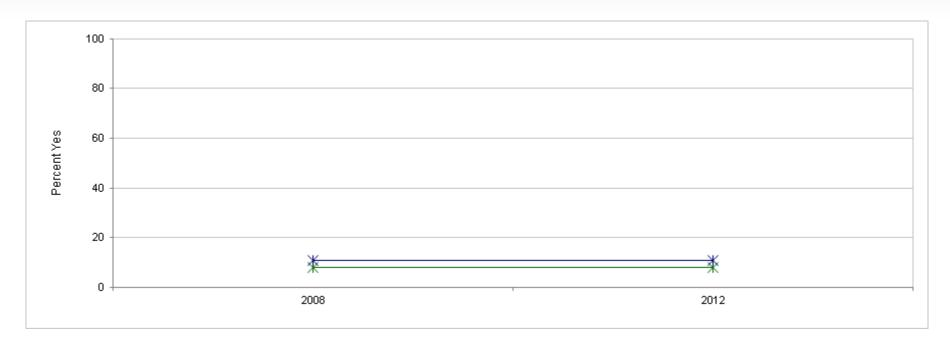
| Most recent HIGHER than Most recent LOVVER than | 2004 | 2008 | 2012 |
|---|------|------|------|
| * Total Women                                   | 10   | 12   | 11   |
| * Total Men                                     | 12   | 9    | 9    |

 There are no statistically significant differences for women or men between 2012 and 2008 or 2004

WGRR 2012 Q64f

# Offender Was Person in the Local Community

Percent of Reserve Component Members Who Experienced Unwanted Gender-Related Behavior, by Gender



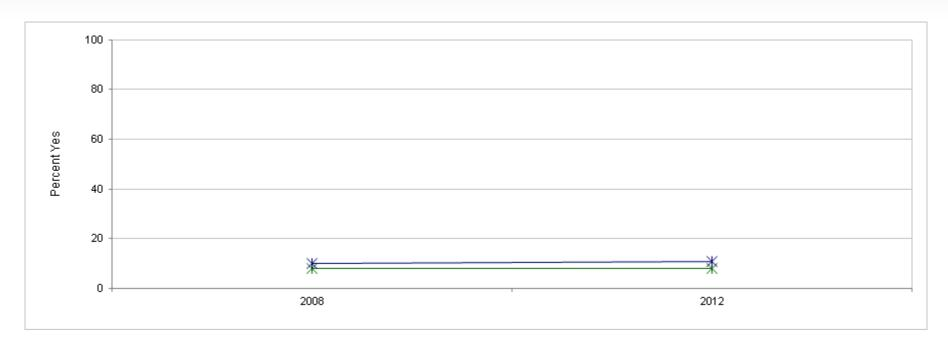
| Most recent HIGHER than Most recent LOVVER than | 2008 | 2012 |
|---|------|------|
| * Total Women                                   | 8    | 8    |
| * Total Men                                     | 11   | 11   |

 There are no statistically significant differences for women or men between 2012 and 2008

WGRR 2012 Q64h

#### Offender Was Unknown Person

Percent of Reserve Component Members Who Experienced Unwanted Gender-Related Behavior, by Gender



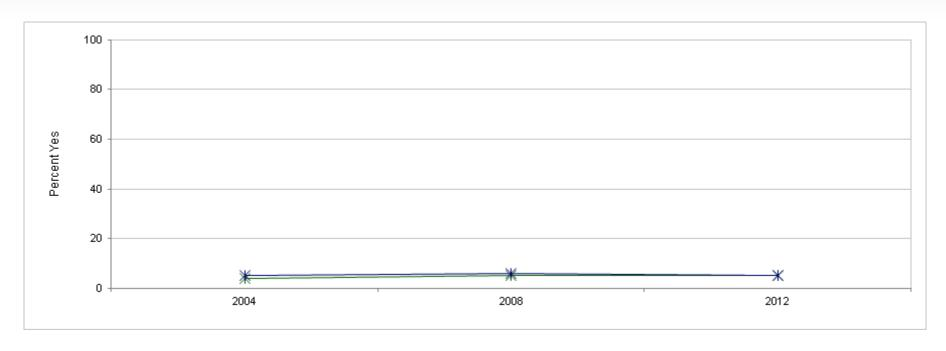
| Most recent HIGHER than Most recent LOVVER than | 2008 | 2012 |
|---|------|------|
| * Total Women                                   | 8    | 8    |
| * Total Men                                     | 10   | 11   |

 There are no statistically significant differences for women or men between 2012 and 2008

WGRR 2012 Q64i

# Offender Was DoD/DHS Civilian Contractor(s)

Percent of Reserve Component Members Who Experienced Unwanted Gender-Related Behavior, by Gender

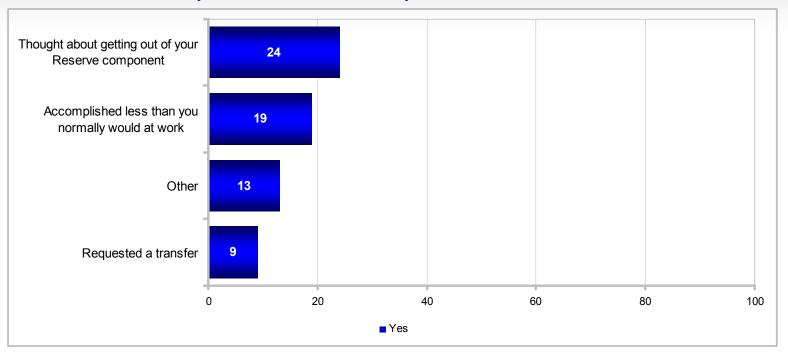


| Most recent HIGHER than Most recent LOVVER than | 2004 | 2008 | 2012 |
|---|------|------|------|
| * Total Women                                   | 4    | 5    | 5    |
| * Total Men                                     | 5    | 6    | 5    |

• There are no statistically significant differences for women or men between 2012 and 2008 or 2004

WGRR 2012 Q64g

#### Percent of Reserve Component Women Who Experienced Unwanted Gender-Related Behavior

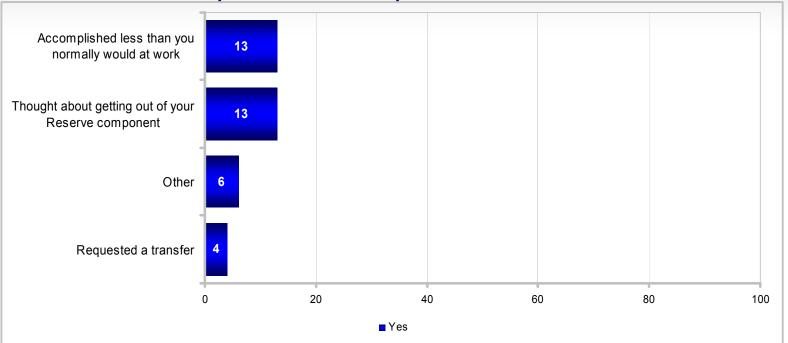


- Of the 41% of women who experienced UGR (crude/offensive behavior, unwanted sexual attention, sexual coercion, and/or sexist behavior):
  - 24% indicated that as a result of the situation they thought about getting out of their Reserve component
  - 19% indicated that as a result of the situation they accomplished less than they normally would at work
  - 13% indicated that as a result of the situation they experienced another negative action
  - 9% indicated that as a result of the situation they requested a transfer



# **Negative Actions as a Result of the One Situation**

Percent of Reserve Component Men Who Experienced Unwanted Gender-Related Behavior



- Of the 18% of men who experienced UGR (crude/offensive behavior, unwanted sexual attention, sexual coercion, and/or sexist behavior):
  - 13% of men indicated that as a result of the situation they accomplished less than they normally would at work
  - 13% of men indicated that as a result of the situation they thought about getting out of their Reserve component
  - 6% of men indicated that as a result of the situation, they experienced another negative action
  - 4% of men indicated that as a result of the situation, they requested a transfer

#### **Negative Actions as a Result of the One Situation**

#### Percent of Reserve Component Members Who Experienced Unwanted Gender-Related Behavior

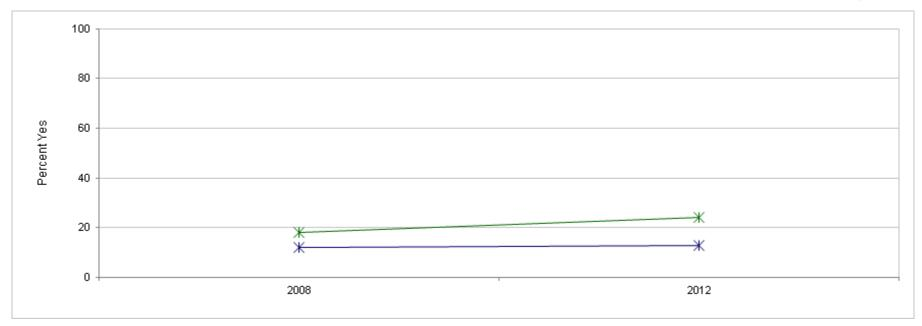
| DoD Reserve Women  KEY:  Higher Response of Yes  Lower Response of Yes | Total Women | ARNG Women | USAR Women | USNR Women | USMCR Women | ANG Women | USAFR Women | E1 – E4 Women | E5 – E9 Women | O1 – O3 Women | 04 – 06 Women |
|--|-------------|------------|------------|------------|-------------|-----------|-------------|---------------|---------------|---------------|---------------|
| Thought about getting out of your Reserve component                    | 24          | 25         | 30         | 16         | 23          | 17        | 21          | 28            | 23            | 21            | 20            |
| Accomplished less than you normally would at work                      | 19          | 18         | 23         | 18         | 23          | 14        | 22          | 18            | 20            | 17            | 22            |
| Other  | 13          | 13         | 13         | 17         | 13          | 10        | 12          | 12            | 14            | 10            | 15            |
| Requested a transfer   | 9           | 8          | 14         | 4          | 8           | 5         | 7           | 9             | 10            | 5             | 8             |
| DoD Reserve Men  KEY:  Higher Response of Yes  Lower Response of Yes   | Total Men   | ARNG Men   | USAR Men   | USNR Men   | USMCR Men   | ANG Men   | USAFR Men   | E1 – E4 Men   | E5 – E9 Men   | O1 – O3 Men   | 04 – 06 Men   |
| Thought about getting out of your Reserve component                    | 13          | 13         | 13         | 13         | 18          | 10        | 11          | 16            | 13            | 9             | 6             |
| Accomplished less than you normally would at work                      | 13          | 12         | 13         | 16         | 18          | 11        | 9           | 16            | 12            | 9             | 7             |
| Other  | 6           | 5          | 6          | 9          | 7           | 5         | 9           | 7             | 6             | 5             | 4             |
| Requested a transfer   | 4           | 5          | 4          | 6          | 3           | 1         | 4           | 4             | 4             | 4             | 2             |

- Higher response of thought about getting out of their Reserve component led by USAR women; lower response led by O4 O6
  men, USNR women, and ANG women
- Lower response of accomplished less than they normally would at work led by ANG women
- Higher response of requested a transfer led by USAR women; lower response led by ANG men, USNR women, ANG women, and O1 – O3 women



# Thought About Getting Out of Your Reserve Component as a Result of the One Situation

Percent of Reserve Component Members Who Experienced Unwanted Gender-Related Behavior, by Gender



| Most recent HIGHER than Most recent LOVVER than | 2008 | 2012 |
|---|------|------|
| * Total Women                                   | 18   | 24   |
| * Total Men                                     | 12   | 13   |

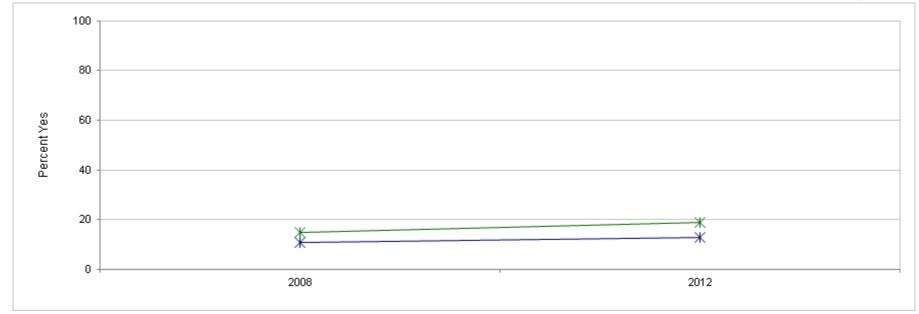
• For women, the 2012 percentage is significantly higher than 2008; there are no statistically significant differences for men

WGRR 2012 Q65b



# Accomplished Less Than You Normally Would at Work as a Result of the One Situation

Percent of Reserve Component Members Who Experienced Unwanted Gender-Related Behavior, by Gender



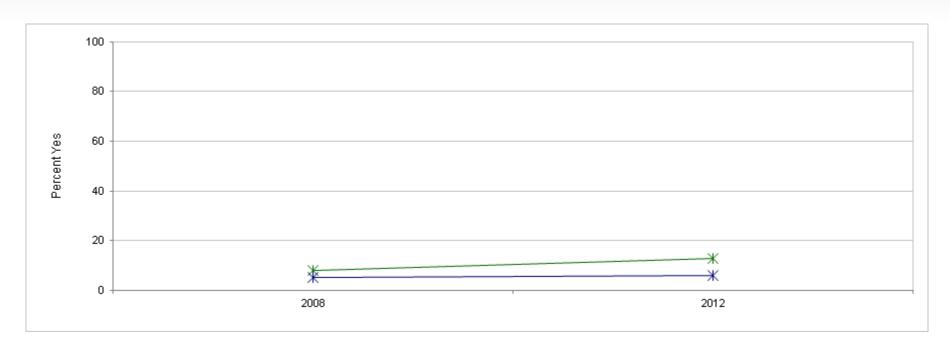
| Most recent HIGHER than Most recent LOVVER than | 2008 | 2012 |
|---|------|------|
| * Total Women                                   | 15   | 19   |
| * Total Men                                     | 11   | 13   |

 There are no statistically significant differences for women or men between 2012 and 2008

WGRR 2012 Q65c

# **Experienced Other Negative Action as a Result of the One Situation**

Percent of Reserve Component Members Who Experienced Unwanted Gender-Related Behavior, by Gender



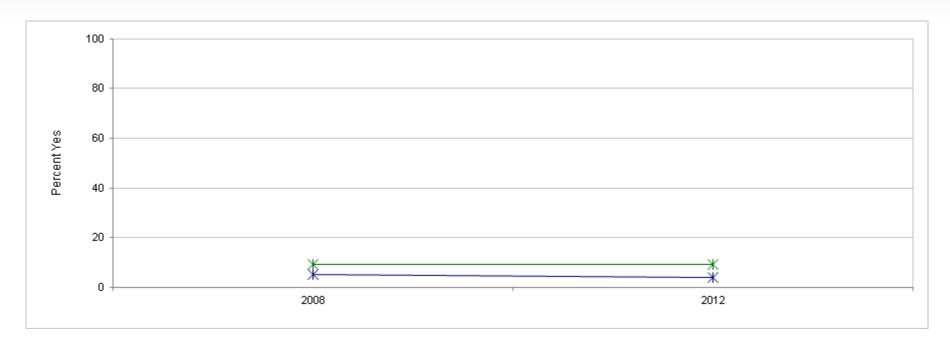
| Most recent HIGHER than Most recent LOVVER than | 2008 | 2012 |
|---|------|------|
| * Total Women                                   | 8    | 13   |
| * Total Men                                     | 5    | 6    |

 For women, the 2012 percentage is significantly higher than 2008; there are no statistically significant differences for men

WGRR 2012 Q65d

# Requested a Transfer as a Result of the One Situation

Percent of Reserve Component Members Who Experienced Unwanted Gender-Related Behavior, by Gender



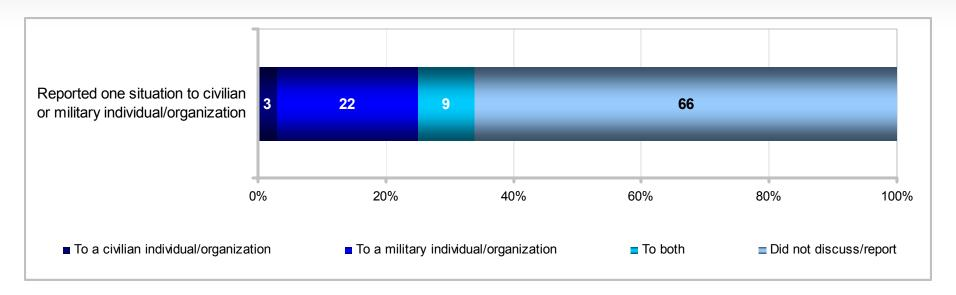
| Most recent HIGHER than Most recent LOVVER than | 2008 | 2012 |
|---|------|------|
| * Total Women                                   | 9    | 9    |
| * Total Men                                     | 5    | 4    |

 There are no statistically significant differences for women or men between 2012 and 2008

WGRR 2012 Q65a

# Reported the One Situation to a Civilian or Military Individual/Organization

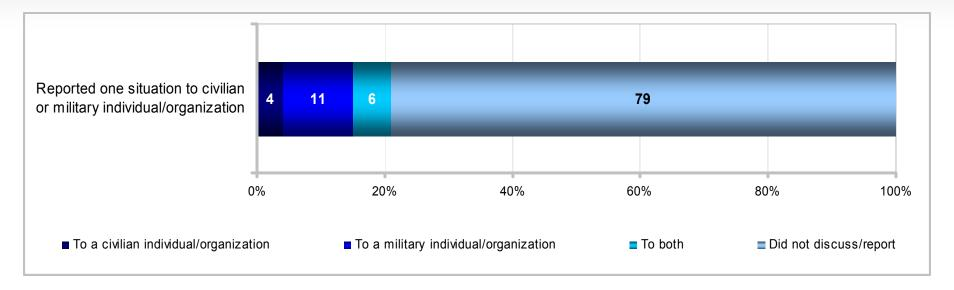
Percent of Reserve Component Women Who Experienced Unwanted Gender-Related Behavior



- Of the 41% of women who experienced UGR (crude/offensive behavior, unwanted sexual attention, sexual coercion, and/or sexist behavior):
  - 3% reported to a civilian individual/organization; 22% reported to a military individual/organization; 9% reported to both;
     and 66% did not discuss/report

# Reported the One Situation to a Civilian or Military Individual/Organization

Percent of Reserve Component Men Who Experienced Unwanted Gender-Related Behavior



- Of the 18% of men who experienced UGR (crude/offensive behavior, unwanted sexual attention, sexual coercion, and/or sexist behavior):
  - 4% reported to a civilian individual/organization; 11% reported to a military individual/organization; 6% reported to both;
     and 79% did not discuss/report

## Reported the One Situation to a Civilian or Military Individual/Organization

Percent of Reserve Component Women Who Experienced Unwanted Gender-Related Behavior

| DoD Reser<br>KE<br>Higher R<br>Lower R | Y:<br>esponse                          | Total Women | ARNG Women | USAR Women | USNR Women | USMCR Women | ANG Women | USAFR Women | E1 – E4 Women | E5 – E9 Women | O1 – O3 Women | 04 – 06 Women |
|--|--|-------------|------------|------------|------------|-------------|-----------|-------------|---------------|---------------|---------------|---------------|
|  | To a civilian individual/ organization | 3           | 2          | 3          | 3          | 2           | 5         | 3           | 3             | 3             | 4             | 2             |
| Reported one situation to civilian or  | To a military individual/ organization | 22          | 25         | 23         | 21         | 21          | 15        | 19          | 24            | 22            | 19            | 17            |
| military individual/<br>organization   | To both                                | 9           | 7          | 10         | 7          | 5           | 11        | 11          | 7             | 11            | 5             | 9             |
|  | Did not discuss/<br>report             | 66          | 65         | 64         | 70         | 71          | 69        | 67          | 66            | 64            | 72            | 73            |

- Lower response of to a military individual/organization led by ANG women
- Higher response of to both led by E5 E9 women; lower response led by O1 O3 women



## Reported the One Situation to a Civilian or Military Individual/Organization

Percent of Reserve Component Men Who Experienced Unwanted Gender-Related Behavior

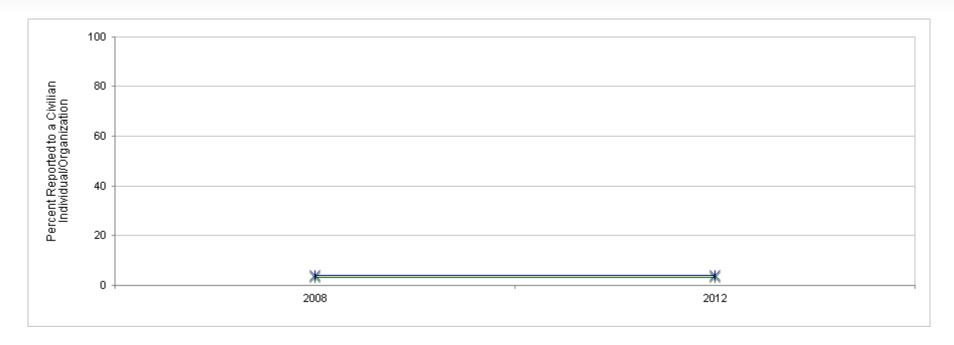
| <u>DoD Res</u><br>KE<br>Higher R<br>Lower R | : <b>Y</b> :                           | Total Men | ARNG Men | USAR Men | USNR Men | USMCR Men | ANG Men | USAFR Men | E1 – E4 Men | E5 – E9 Men | 01 – 03 Men | 04 – 06 Men |
|---|--|-----------|----------|----------|----------|-----------|---------|-----------|-------------|-------------|-------------|-------------|
|   | To a civilian individual/ organization | 4         | 4        | 3        | 2        | 9         | 5       | 3         | 6           | 3           | 2           | 2           |
| Reported one situation to civilian or       | To a military individual/ organization | 11        | 12       | 10       | 14       | 2         | 10      | 7         | 8           | 14          | 6           | 8           |
| military individual/<br>organization        | To both                                | 6         | 6        | 6        | 10       | 3         | 3       | 10        | 5           | 6           | 8           | 8           |
|   | Did not discuss/<br>report             | 79        | 78       | 80       | 74       | 85        | 83      | 80        | 81          | 77          | 83          | 83          |

 Higher response of to a military individual/organization led by E5 – E9 men; lower response led by **USMCR** men



## Reported One Situation to a Civilian Individual/Organization

Percent of Reserve Component Members Who Experienced Unwanted Gender-Related Behavior, by Gender

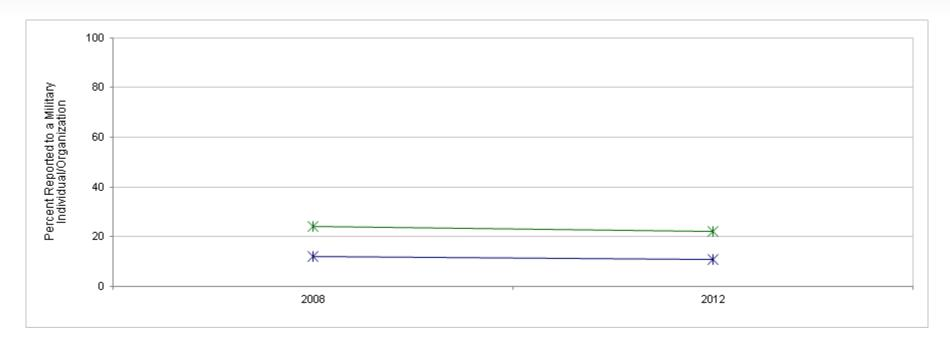


| Most recent HIGHER than Most recent LOVVER than | 2008 | 2012 |
|---|------|------|
| * Total Women                                   | 3    | 3    |
| * Total Men                                     | 4    | 4    |



## Reported One Situation to a Military Individual/Organization

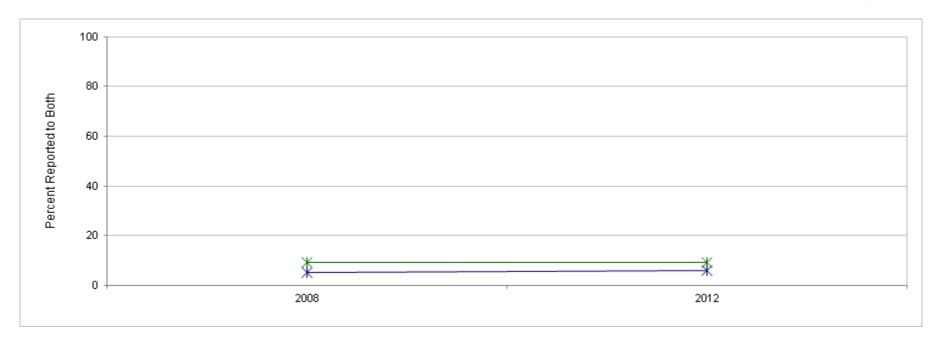
Percent of Reserve Component Members Who Experienced Unwanted Gender-Related Behavior, by Gender



| Most recent HIGHER than Most recent LOVVER than | 2008 | 2012 |
|---|------|------|
| * Total Women                                   | 24   | 22   |
| * Total Men                                     | 12   | 11   |

# Reported One Situation to Both Civilian and Military Individual/Organization

Percent of Reserve Component Members Who Experienced Unwanted Gender-Related Behavior, by Gender



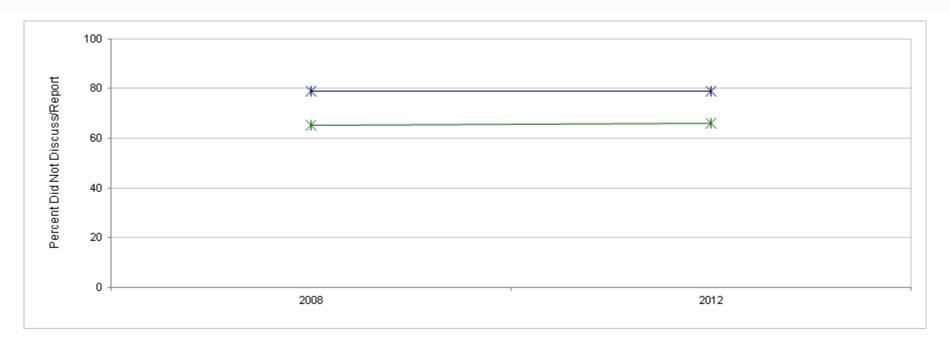
| Most recent HIGHER than Most recent LOVVER than | 2008 | 2012 |
|---|------|------|
| * Total Women                                   | 9    | 9    |
| * Total Men                                     | 5    | 6    |

 There are no statistically significant differences for women or men between 2012 and 2008

WGRR 2012 Q66, Q67

## Did Not Report One Situation to Civilian or Military Individual/Organization

Percent of Reserve Component Members Who Experienced Unwanted Gender-Related Behavior, by Gender

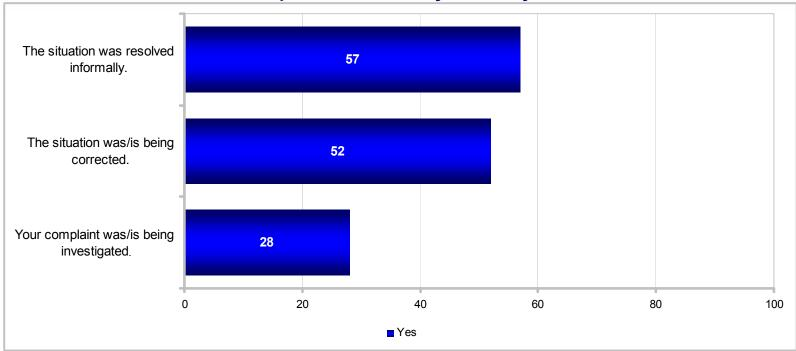


| Most recent HIGHER than Most recent LOVVER than | 2008 | 2012 |
|---|------|------|
| * Total Women                                   | 65   | 66   |
| * Total Men                                     | 79   | 79   |



#### **Investigations and Actions Taken in the One Situation**

Percent of Reserve Component Women Who Experienced Unwanted Gender-Related Behavior and Reported to a Military Authority



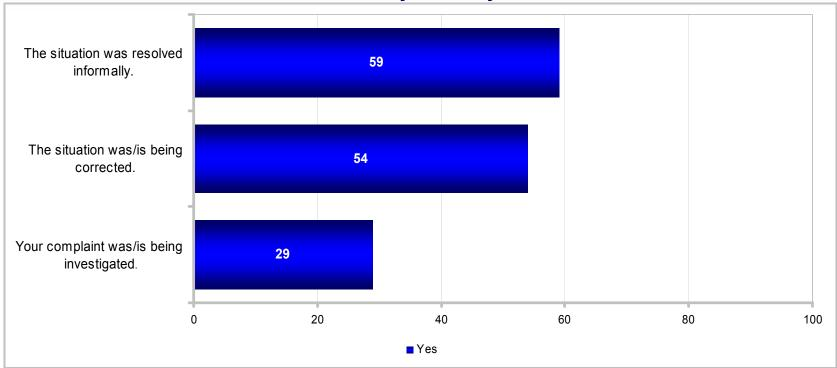
#### Of the 31% of women who reported to a military authority:

- 57% indicated the situation was resolved informally
- 52% indicated the situation was/is being corrected
- 28% indicated their complaint was/is being investigated



#### **Investigations and Actions Taken in the One Situation**

Percent of Reserve Component Men Who Experienced Unwanted Gender-Related Behavior and Reported to a Military Authority



#### Of the 17% of men who reported to a military authority:

- 59% indicated the situation was resolved informally
- 54% indicated the situation was/is being corrected
- 29% indicated their complaint was/is being investigated



#### **Investigations and Actions Taken in the One Situation**

Percent of Reserve Component Members Who Experienced Unwanted Gender-Related Behavior and Reported to a Military Authority

| DoD Reserve Women  KEY:  Higher Response of Yes  Lower Response of Yes  The situation was resolved informally. | 25 Total Women | 8 ARNG Women | 2 USAR Women | USNR Women | 8 USMCR Women | ANG Women | 9 USAFR Women | G E1 – E4 Women | 2 E5 – E9 Women | 25 O1 – O3 Women | 42 O4 - O6 Women |
|--|----------------|--------------|--------------|------------|---------------|-----------|---------------|-----------------|-----------------|------------------|------------------|
| The situation was/is being corrected.  | 52             | 58           | 48           | 38         | 42            | 52        | 57            | 56              | 51              | 59               | 27               |
| Your complaint was/is being investigated.  | 28             | 24           | 32           | 27         | 27            | 26        | 32            | 29              | 28              | 28               | 22               |
| DoD Reserve Men  KEY:  Higher Response of Yes  Lower Response of Yes   | Total Men      | ARNG Men     | USAR Men     | USNR Men   | USMCR Men     | ANG Men   | USAFR Men     | E1 – E4 Men     | E5 – E9 Men     | O1 – O3 Men      | 04 – 06 Men      |

59

54

29

57

53

28

61

56

 Higher response of situation was/is being corrected led by USMCR men; lower response led by O4 – O6 women

NR

93

NR

57

NR

13

NR

NR

62

56

52

NR

NR

79

NR

NR NR

NR

42

20

WGRR 2012 Q68a,b,e

The situation was resolved informally.

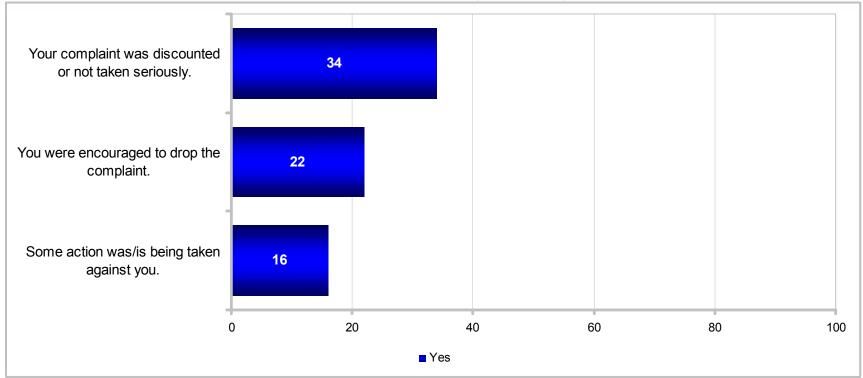
The situation was/is being corrected.

Your complaint was/is being investigated.



#### **Negative Actions in Response To Reporting the One Situation**

Percent of Reserve Component Women Who Experienced Unwanted Gender-Related Behavior and Reported to a Military Authority



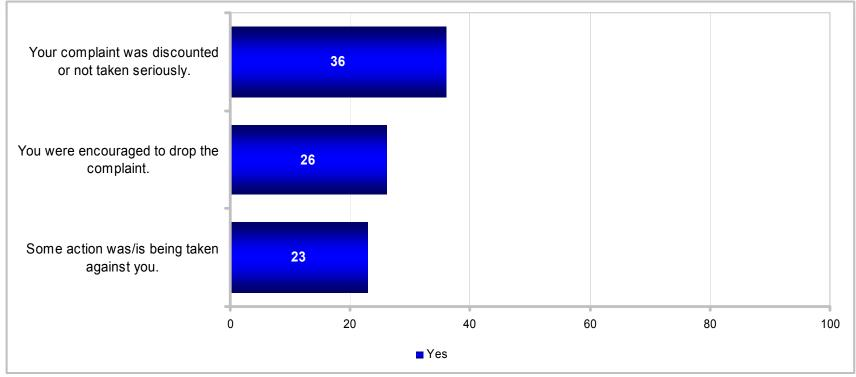
#### Of the 31% of women who reported to a military authority:

- 34% indicated their complaint was discounted or not taken seriously
- 22% indicated they were encouraged to drop the complaint
- 16% indicated some action was/is being taken against them



#### **Negative Actions in Response To Reporting the One Situation**

Percent of Reserve Component Men Who Experienced Unwanted Gender-Related Behavior and Reported to a Military Authority



#### Of the 17% of men who reported to a military authority:

- 36% indicated their complaint was discounted or not taken seriously
- 26% indicated they were encouraged to drop the complaint
- 23% indicated some action was/is being taken against them



## **Negative Actions in Response To Reporting the One Situation**

Percent of Reserve Component Members Who Experienced Unwanted Gender-Related Behavior and **Reported to a Military Authority** 

| DoD Reserve Women  KEY:  Higher Response of Yes  Lower Response of Yes | Total Women | ARNG Women | USAR Women | USNR Women | USMCR Women | ANG Women | USAFR Women | E1 – E4 Women | E5 – E9 Women | O1 – O3 Women | 04 – 06 Women |
|--|-------------|------------|------------|------------|-------------|-----------|-------------|---------------|---------------|---------------|---------------|
| Your complaint was discounted or not taken seriously.                  | 34          | 28         | 37         | 37         | 45          | 34        | 41          | 27            | 38            | 32            | 46            |
| You were encouraged to drop the complaint.                             | 22          | 18         | 25         | 22         | 31          | 18        | 31          | 18            | 24            | 22            | 34            |
| Some action was/is being taken against you.                            | 16          | 14         | 19         | 11         | 26          | 12        | 15          | 15            | 15            | 13            | 24            |

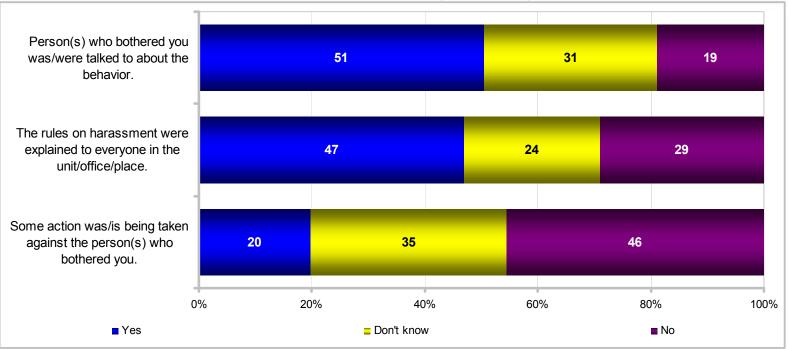
| DoD Reserve Men  KEY:  Higher Response of Yes  Lower Response of Yes | Total Men | ARNG Men | USAR Men | USNR Men | USMCR Men | ANG Men | USAFR Men | E1 – E4 Men | E5 – E9 Men | 01 – 03 Men | 04 – 06 Men |
|--|-----------|----------|----------|----------|-----------|---------|-----------|-------------|-------------|-------------|-------------|
| Your complaint was discounted or not taken seriously.                | 36        | 38       | 35       | 34       | NR        | 20      | NR        | 42          | 34          | NR          | 26          |
| You were encouraged to drop the complaint.                           | 26        | 24       | 21       | NR       | NR        | 9       | NR        | 40          | 23          | NR          | NR          |
| Some action was/is being taken against you.                          | 23        | 22       | 22       | 26       | NR        | 9       | NR        | 39          | 18          | NR          | NR          |

- Lower response of complaint was discounted or not taken seriously led by E1 E4 women
- Lower response of encouraged to drop the complaint led by ANG men



#### Positive Actions in Response To Reporting the One Situation

Percent of Reserve Component Women Who Experienced Unwanted Gender-Related Behavior and Reported to a Military Authority



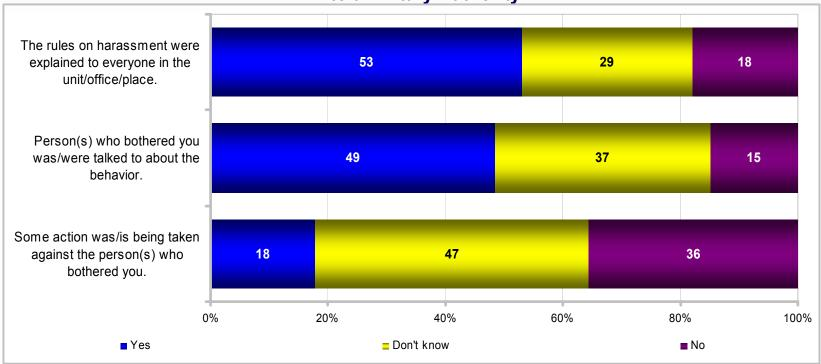
#### Of the 31% of women who reported to a military authority:

- 51% indicated yes, the person(s) who bothered them was/were talked to about the behavior; 31% indicated don't know; and 19% indicated no
- 47% indicated yes, the rules on harassment were explained to everyone in the unit/office/place; 24% indicated don't know; and 29% indicated no
- 20% indicated yes, some action was/is being taken against the person(s) who bothered them; 35% indicated don't know; and 46% indicated no



#### Positive Actions in Response To Reporting the One Situation

Percent of Reserve Component Men Who Experienced Unwanted Gender-Related Behavior and Reported to a Military Authority



#### Of the 17% of men who reported to a military authority:

- 53% indicated yes, the rules on harassment were explained to everyone in the unit/office/place; 29% indicated don't know; and 18% indicated no
- 49% indicated yes, the person(s) who bothered them was/were talked to about the behavior; 37% indicated don't know; and 15% indicated no
- 18% indicated yes, some action was/is being taken against the person(s) who bothered them; 47% indicated don't know; and 36% indicated no

HUMAN RELATIONS SURVEYS



#### Positive Actions in Response To Reporting the One Situation

Percent of Reserve Component Women Who Experienced Unwanted Gender-Related Behavior and Reported to a Military Authority

| DoD Reserve V<br>KEY:<br>Higher Resp<br>Lower Resp | onse       | Total Women | ARNG Women | USAR Women | USNR Women | USMCR Women | ANG Women | USAFR Women | E1 – E4 Women | E5 – E9 Women | O1 – O3 Women | 04 – 06 Women |
|--|------------|-------------|------------|------------|------------|-------------|-----------|-------------|---------------|---------------|---------------|---------------|
| Person(s) who bothered                             | Yes        | 51          | 58         | 46         | 51         | 28          | 44        | 42          | 55            | 49            | 47            | 34            |
| you was/were talked to                             | Don't know | 31          | 24         | 37         | 29         | 37          | 32        | 37          | 24            | 34            | 30            | 47            |
| about the behavior.                                | No         | 19          | 18         | 18         | 20         | 35          | 24        | 20          | 21            | 17            | 23            | 19            |
| The rules on harassment                            | Yes        | 47          | 54         | 47         | 43         | 25          | 35        | 36          | 54            | 45            | 38            | 31            |
| were explained to everyone in the unit/            | Don't know | 24          | 21         | 25         | 23         | 31          | 31        | 23          | 22            | 24            | 23            | 28            |
| office/place.                                      | No         | 29          | 25         | 28         | 33         | 44          | 35        | 41          | 23            | 31            | 39            | 41            |
| Some action was/is being                           | Yes        | 20          | 23         | 21         | 19         | NR          | 10        | 13          | 26            | 16            | 18            | 9             |
| taken against the person(s) who bothered           | Don't know | 35          | 34         | 37         | 31         | 47          | 42        | 23          | 34            | 35            | 32            | 35            |
| you.   | No         | 46          | 43         | 42         | 49         | 53          | 48        | 64          | 40            | 49            | 50            | 56            |

- Higher response of yes the person(s) who bothered them was/were talked to about the behavior led by ARNG women; lower response led by O4 O6 women
- Higher response of don't know if the person(s) who bothered them was/were talked to about the behavior led by O4 O6 women; lower response led by ARNG
  women and E1 E4 women
- Higher response of yes the rules on harassment were explained to everyone in the unit/office/place led by E1 E4 women and ARNG women; lower response
  led by O4 O6 women
- Higher response of yes some action was/is being taken against the person(s) who bothered them led by E1 E4 women; lower response led by O4 O6 women and ANG women
- Higher response of no some action was/is being taken against the person(s) who bothered them led by USAFR women



#### Positive Actions in Response To Reporting the One Situation

Percent of Reserve Component Men Who Experienced Unwanted Gender-Related Behavior and Reported to a Military Authority

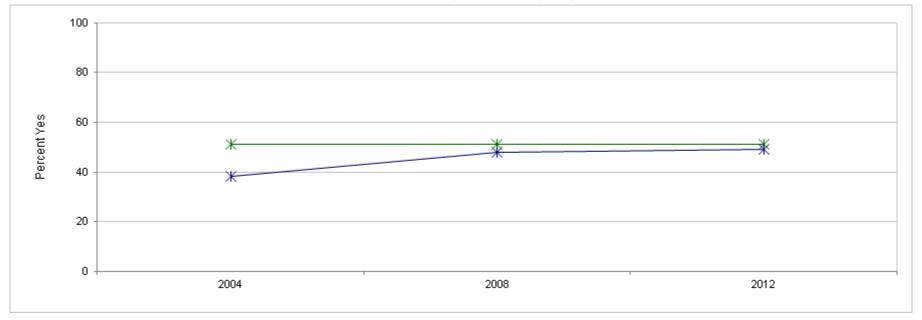
| DoD Reserve<br>KEY:<br>Higher Resp<br>Lower Rosp | onse       | Total Men | ARNG Men | USAR Men | USNR Men | USMCR Men | ANG Men | USAFR Men | E1 – E4 Men | E5 – E9 Men | 01 – 03 Men | 04 – 06 Men |
|--|------------|-----------|----------|----------|----------|-----------|---------|-----------|-------------|-------------|-------------|-------------|
| Person(s) who bothered                           | Yes        | 49        | 45       | 48       | NR       | NR        | NR      | NR        | 45          | 51          | 28          | NR          |
| you was/were talked to                           | Don't know | 37        | 39       | 38       | 29       | NR        | 32      | NR        | 34          | 39          | NR          | 18          |
| about the behavior.                              | No         | 15        | 16       | 14       | 15       | NR        | 13      | NR        | 21          | 10          | NR          | 21          |
| The rules on harassment                          | Yes        | 53        | 52       | 48       | 65       | NR        | NR      | NR        | 64          | 54          | 19          | NR          |
| were explained to everyone in the unit/          | Don't know | 29        | 28       | 31       | 21       | NR        | 29      | NR        | 23          | 29          | NR          | NR          |
| office/place.                                    | No         | 18        | 20       | 21       | 14       | NR        | 15      | 9         | 14          | 17          | 30          | NR          |
| Some action was/is being                         | Yes        | 18        | 20       | 10       | 19       | NR        | 23      | NR        | 25          | 15          | 11          | 16          |
| taken against the person(s) who bothered         | Don't know | 47        | 47       | 56       | 27       | NR        | NR      | NR        | 49          | 45          | NR          | NR          |
| you.   | No         | 36        | 33       | 34       | NR       | NR        | 25      | NR        | 26          | 40          | NR          | NR          |

Lower response of yes the rules on harassment were explained to everyone in the unit/office/place led by O1 – O3 men



## Positive Actions: Person(s) Who Bothered You Was/Were Talked to About the Behavior

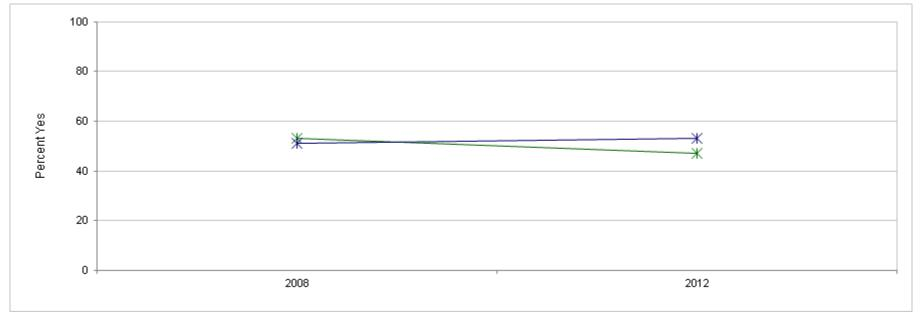
Percent of Reserve Component Members Who Experienced Unwanted Gender-Related Behavior and Reported to a Military Authority, by Gender



| Most recent HIGHER than Most recent LOWER than | 2004 | 2008 | 2012 |
|--|------|------|------|
| * Total Women                                  | 51   | 51   | 51   |
| * Total Men                                    | 38   | 48   | 49   |

# Positive Actions: The Rules on Harassment Were Explained to Everyone in the Unit/Office/Place

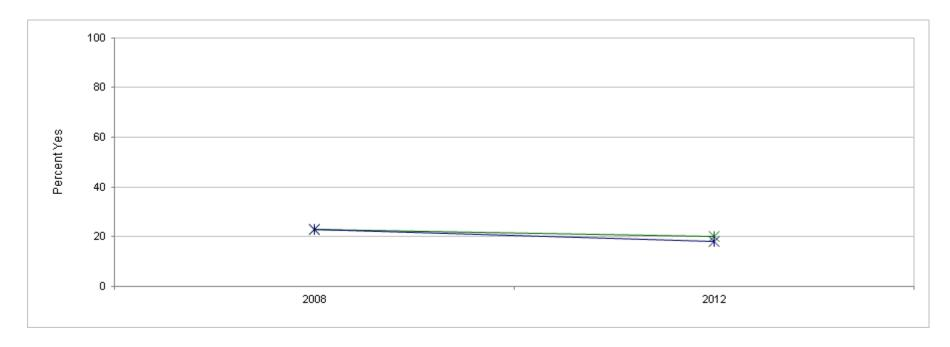
Percent of Reserve Component Members Who Experienced Unwanted Gender-Related Behavior and Reported to a Military Authority, by Gender



| Most recent HIGHER than Most recent LOVVER than | 2008 | 2012 |
|---|------|------|
| * Total Women                                   | 53   | 47   |
| * Total Men                                     | 51   | 53   |

# Positive Actions: Some Action Was/Is Being Taken Against the Person Who Bothered You

Percent of Reserve Component Members Who Experienced Unwanted Gender-Related Behavior and Reported to a Military Authority, by Gender

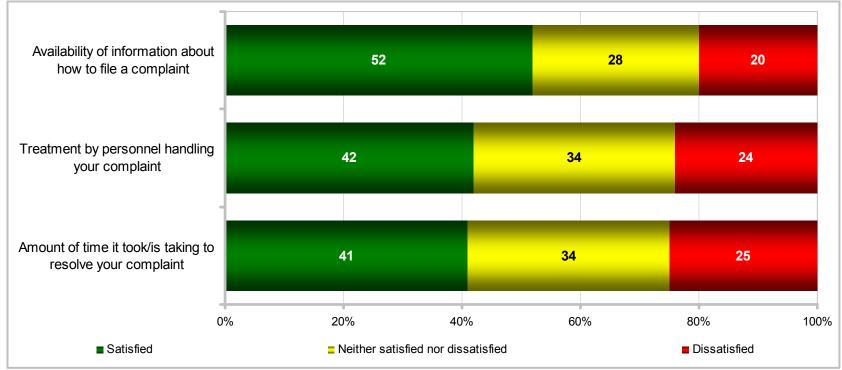


| Most recent HIGHER than Most recent LOVVER than | 2008 | 2012 |
|---|------|------|
| * Total Women                                   | 23   | 20   |
| * Total Men                                     | 23   | 18   |

 There are no statistically significant differences for women or men between 2012 and 2008

WGRR 2012 Q69c

Percent of Reserve Component Women Who Experienced Unwanted Gender-Related Behavior and Reported to a Military Authority

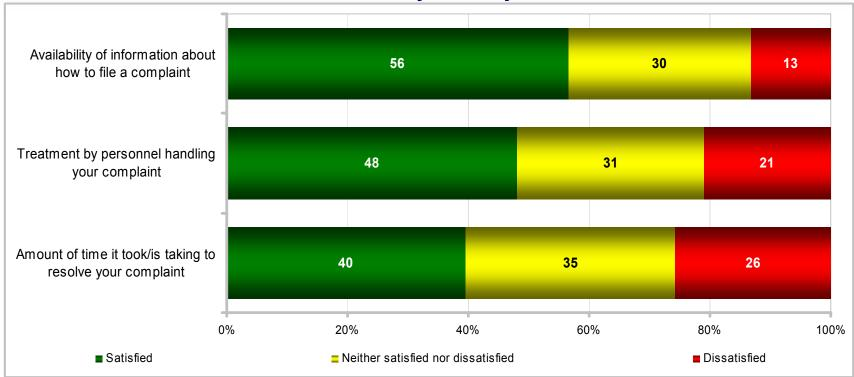


#### Of the 31% of women who reported to a military authority:

- 52% were satisfied with the availability of information about how to file a complaint; 20% were dissatisfied
- 42% were satisfied with the treatment by personnel handling their complaint; 24% were dissatisfied
- 41% were satisfied with the amount of time it took/is taking to resolve their complaint; 25% were dissatisfied



Percent of Reserve Component Men Who Experienced Unwanted Gender-Related Behavior and Reported to a Military Authority



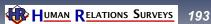
#### Of the 17% of men who reported to a military authority:

- 56% were satisfied with the availability of information about how to file a complaint; 13% were dissatisfied
- 48% were satisfied with the treatment by personnel handling their complaint; 21% were dissatisfied
- 40% were satisfied with the amount of time it took/is taking to resolve their complaint; 26% were dissatisfied

Percent of Reserve Component Women Who Experienced Unwanted Gender-Related Behavior and **Reported to a Military Authority** 

| DoD Reserve MEY: Higher Response of              | of Satisfied | Total Women | ARNG Women | USAR Women | USNR Women | USMCR Women | ANG Women | USAFR Women | E1 – E4 Women | E5 – E9 Women | O1 – O3 Women | 04 – 06 Women |
|--|--------------|-------------|------------|------------|------------|-------------|-----------|-------------|---------------|---------------|---------------|---------------|
| Availability of information about how to file a  | Satisfied    | 52          | 59         | 42         | 53         | 31          | 51        | 56          | 51            | 52            | 62            | 44            |
| complaint  | Dissatisfied | 20          | 21         | 23         | 13         | 23          | 19        | 13          | 23            | 19            | 10            | 25            |
| Treatment by personnel                           | Satisfied    | 42          | 46         | 39         | 35         | NR          | 45        | 41          | 47            | 40            | 47            | 27            |
| handling your complaint                          | Dissatisfied | 24          | 23         | 25         | 15         | 23          | 24        | 23          | 23            | 25            | 16            | 31            |
| Amount of time it took/is taking to resolve your | Satisfied    | 41          | 48         | 37         | 34         | 26          | 37        | 33          | 48            | 38            | 42            | 17            |
| complaint  | Dissatisfied | 25          | 24         | 28         | 16         | 28          | 24        | 24          | 23            | 26            | 20            | 35            |

- Higher response of satisfied with the availability of information about how to file a complaint led by **ARNG** women
- Higher response of satisfied with the amount of time it took/is taking to resolve their complaint led by ARNG women



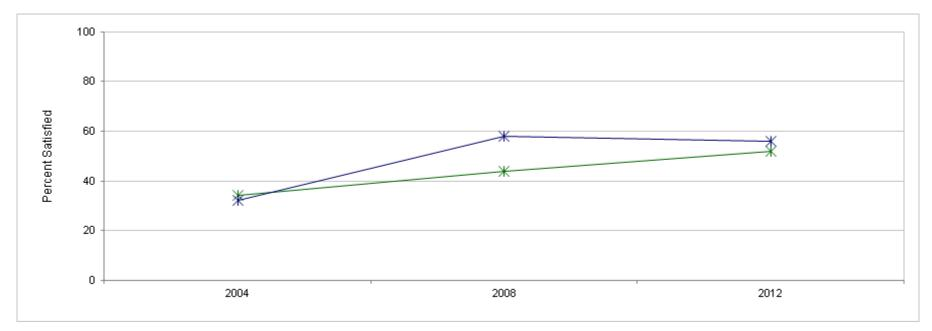
Percent of Reserve Component Men Who Experienced Unwanted Gender-Related Behavior and Reported to a Military Authority

| <u>DoD Reserve</u><br>KEY:<br>Higher Response of<br>Higher Response of | of Satisfied | Total Men | ARNG Men | USAR Men | USNR Men | USMCR Men | ANG Men | USAFR Men | E1 – E4 Men | E5 – E9 Men | O1 – O3 Men | 04 – 06 Men |
|--|--------------|-----------|----------|----------|----------|-----------|---------|-----------|-------------|-------------|-------------|-------------|
| Availability of information about how to file a                        | Satisfied    | 56        | 56       | 61       | NR       | NR        | 62      | NR        | 69          | 52          | NR          | NR          |
| complaint  | Dissatisfied | 13        | 15       | 14       | 17       | NR        | NR      | NR        | 9           | 15          | NR          | NR          |
| Treatment by personnel   | Satisfied    | 48        | 48       | 56       | 38       | NR        | NR      | NR        | 56          | 46          | NR          | NR          |
| handling your complaint  | Dissatisfied | 21        | 22       | 18       | 23       | NR        | 12      | NR        | 16          | 22          | NR          | 20          |
| Amount of time it took/is taking to resolve your                       | Satisfied    | 40        | 42       | 39       | 32       | NR        | NR      | NR        | 44          | 36          | NR          | NR          |
| complaint Dissatisfied   |              | 26        | 25       | 30       | 35       | NR        | 7       | NR        | 26          | 27          | NR          | 20          |

 There are no statistically significant differences for men by Reserve component or by paygrade

# Satisfied With the Availability of Information About How To File a Complaint

Percent of Reserve Component Members Who Experienced Unwanted Gender-Related Behavior and Reported to a Military Authority, by Gender

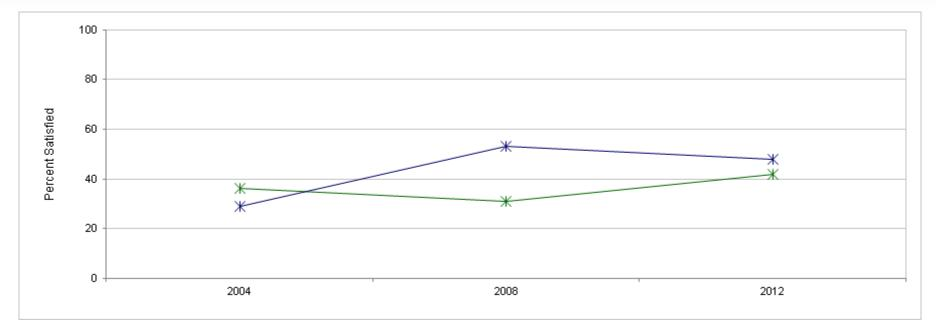


| Most recent HIGHER than Most recent LOWER than | 2004 | 2008 | 2012 |
|--|------|------|------|
| * Total Women                                  | 34   | 44   | 52   |
| * Total Men                                    | 32   | 58   | 56   |

For women and men, the 2012 percentages are significantly higher than 2004

## Satisfied With the Treatment by Personnel Handling Your Complaint

Percent of Reserve Component Members Who Experienced Unwanted Gender-Related Behavior and Reported to a Military Authority, by Gender



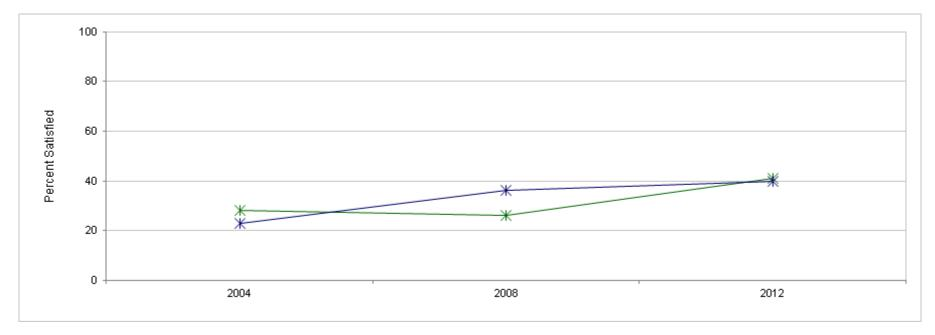
| Most recent HIGHER than Most recent LOVVER than | 2004 | 2008 | 2012 |
|---|------|------|------|
| * Total Women                                   | 36   | 31   | 42   |
| * Total Men                                     | 29   | 53   | 48   |

 For men, the 2012 percentage is significantly higher than 2004; there are no statistically significant differences for women



# Satisfied With the Amount of Time it Took/Is Taking To Resolve Your Complaint

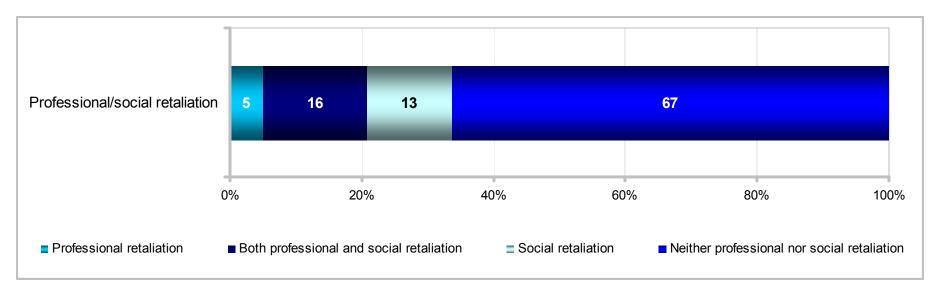
Percent of Reserve Component Members Who Experienced Unwanted Gender-Related Behavior and Reported to a Military Authority, by Gender



| Most recent HIGHER than Most recent LOVVER than | 2004 | 2008 | 2012 |
|---|------|------|------|
| * Total Women                                   | 28   | 26   | 41   |
| * Total Men                                     | 23   | 36   | 40   |

For women and men, the 2012 percentages are significantly higher than 2004

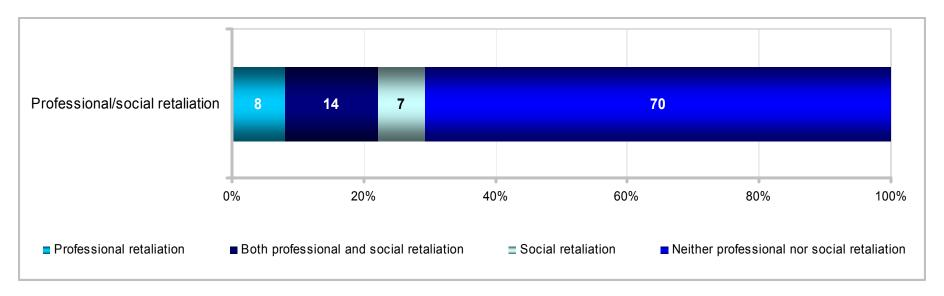
Percent of Reserve Component Women Who Experienced Unwanted Gender-Related Behavior and Reported to a Military Authority



#### Of the 31% of women who reported to a military authority:

5% experienced professional retaliation only; 16% experienced both professional and social retaliation;
 13% experienced social retaliation only; and 67% experienced neither professional nor social retaliation

Percent of Reserve Component Men Who Experienced Unwanted Gender-Related Behavior and Reported to a Military Authority



#### Of the 17% of men who reported to a military authority:

8% experienced professional retaliation only; 14% experienced both professional and social retaliation;
 7% experienced social retaliation only; and 70% experienced neither professional nor social retaliation

Percent of Reserve Component Women Who Experienced Unwanted Gender-Related Behavior and Reported to a Military Authority

| KE<br>Higher R                 | rve Women<br>EY:<br>Response                                 | Total Women | ARNG Women | USAR Women | USNR Women | USMCR Women | ANG Women | USAFR Women | E1 – E4 Women | E5 – E9 Women | O1 – O3 Women | 04 – 06 Women |
|--------------------------------|--|-------------|------------|------------|------------|-------------|-----------|-------------|---------------|---------------|---------------|---------------|
|                                | Professional retaliation                                     | 5           | 5          | 5          | 3          | NR          | 4         | 5           | 3             | 4             | 6             | 7             |
| Professional/social            | Both professional Professional/social and social retaliation |             | 15         | 15         | 12         | 28          | 14        | 23          | 14            | 16            | 20            | 26            |
| retaliation Social retaliation |  | 13          | 13         | 14         | 4          | 9           | 13        | 16          | 10            | 16            | 11            | 11            |
|                                | Neither professional nor social retaliation                  | 67          | 67         | 66         | 81         | 63          | 70        | 56          | 73            | 64            | 64            | 56            |

- Lower response of social retaliation led by USNR women
- Higher response of neither professional nor social retaliation led by USNR women

Percent of Reserve Component Men Who Experienced Unwanted Gender-Related Behavior and Reported to a Military Authority

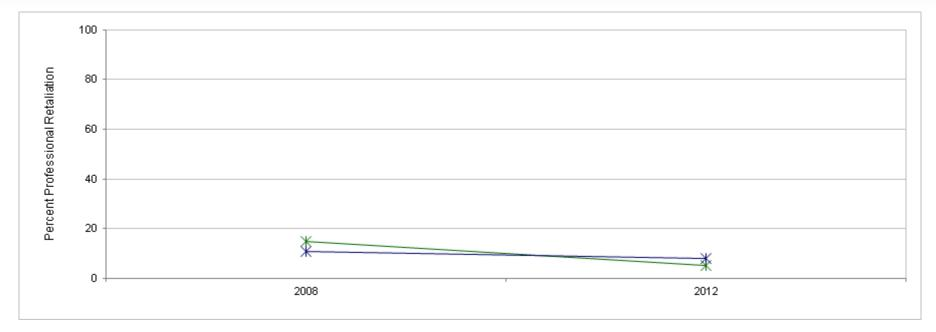
| KE<br>Higher R                 | erve Men<br>EY:<br>esponse                  | Total Men | ARNG Men | USAR Men | USNR Men | USMCR Men | ANG Men | USAFR Men | E1 – E4 Men | E5 – E9 Men | 01 – 03 Men | 04 – 06 Men |
|--------------------------------|---|-----------|----------|----------|----------|-----------|---------|-----------|-------------|-------------|-------------|-------------|
|                                | Professional retaliation                    | 8         | 10       | 7        | 3        | NR        | NR      | NR        | 15          | 7           | NR          | NR          |
| Professional/social            | Both professional and social retaliation    | 14        | 16       | 13       | 17       | NR        | 13      | 4         | 21          | 11          | NR          | NR          |
| retaliation Social retaliation |   | 7         | 8        | 13       | NR       | NR        | NR      | NR        | 12          | 5           | 9           | NR          |
|                                | Neither professional nor social retaliation | 70        | 66       | 67       | 79       | NR        | 77      | 96        | 53          | 77          | NR          | NR          |

Higher response of neither professional nor social retaliation led by USAFR men



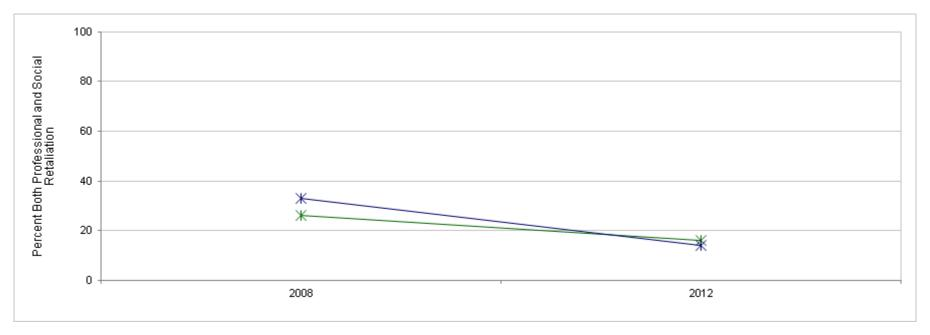
## **Experienced Professional Retaliation for Reporting the One Situation**

Percent of Reserve Component Members Who Experienced Unwanted Gender-Related Behavior and Reported to a Military Authority, by Gender



|   | Most recent HIGHER than Most recent LOVVER than | 2008 | 2012 |
|---|---|------|------|
| * | Total Women                                     | 15   | 5    |
| * | Total Men                                       | 11   | 8    |

Percent of Reserve Component Members Who Experienced Unwanted Gender-Related Behavior and Reported to a Military Authority, by Gender

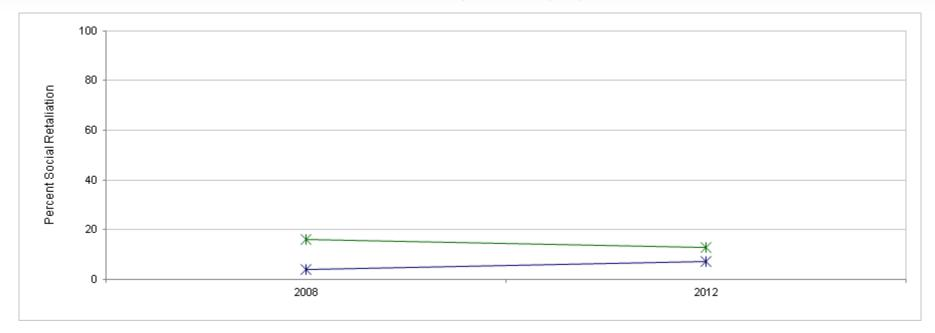


| Most recent HIGHER than  Most recent LOWER than | 2008 | 2012 |
|---|------|------|
| * Total Women                                   | 26   | 16   |
| * Total Men                                     | 33   | 14   |



#### **Experienced Social Retaliation for Reporting the One Situation**

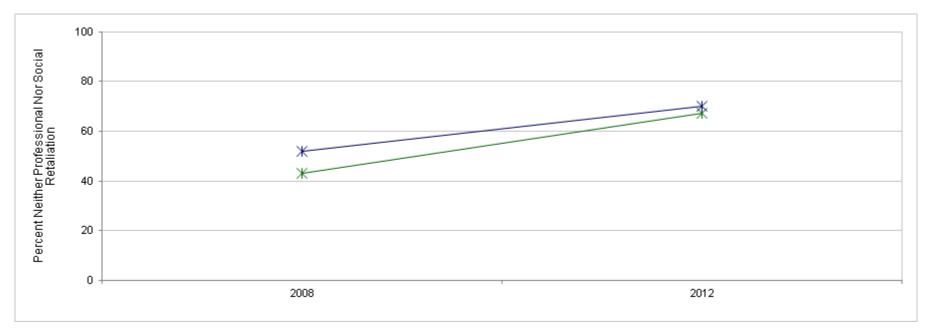
Percent of Reserve Component Members Who Experienced Unwanted Gender-Related Behavior and Reported to a Military Authority, by Gender



| Most recent HIGHER than Most recent LOVVER than | 2008 | 2012 |
|---|------|------|
| * Total Women                                   | 16   | 13   |
| * Total Men                                     | 4    | 7    |



Percent of Reserve Component Members Who Experienced Unwanted Gender-Related Behavior and Reported to a Military Authority, by Gender



| Most recent HIGHER than Most recent LOVVER than | 2008 | 2012 |
|---|------|------|
| * Total Women                                   | 43   | 67   |
| * Total Men                                     | 52   | 70   |

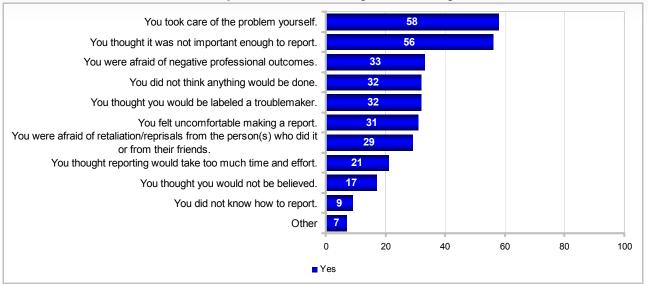
 For women, the 2012 percentage is significantly higher than 2008; there are no statistically significant differences for men

WGRR 2012 Q71



## Reasons for Not Reporting the One Situation to a Military Authority

Percent of Reserve Component Women Who Experienced Unwanted Gender-Related Behavior and Did Not Report to a Military Authority

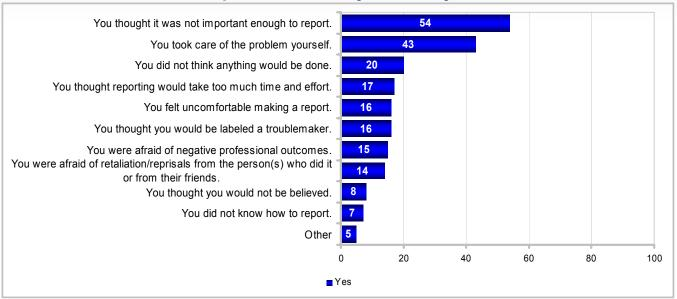


- Of the 69% of women who did not report to a military authority, the reasons for not reporting were:
  - 58% took care of the problem themselves
  - 56% thought it was not important enough to report
  - 33% were afraid of negative professional outcomes
  - 32% did not think anything would be done
  - 32% thought they would be labeled a troublemaker
  - 31% felt uncomfortable making a report
  - 29% were afraid of retaliation/reprisals from the person(s) who did it or from their friends
  - 21% thought reporting would take too much time and effort
  - 17% thought they would not be believed
  - 9% did not know how to report
  - 7% for another reason



#### Reasons for Not Reporting the One Situation to a Military Authority

Percent of Reserve Component Men Who Experienced Unwanted Gender-Related Behavior and Did Not Report to a Military Authority



#### Of the 83% of men who did not report to a military authority, the reasons for not reporting were:

- 54% thought it was not important enough to report
- 43% took care of the problem themselves
- 20% did not think anything would be done
- 17% thought reporting would take too much time and effort
- 16% uncomfortable making a report
- 16% thought they would be labeled a troublemaker
- 15% were afraid of negative professional outcomes
- 14% were afraid of retaliation/reprisals from the person(s) who did it or from their friends
- 8% thought they would not be believed
- 7% did not know how to report
- 5% for another reason



#### Reasons for Not Reporting the One Situation to a Military Authority

Percent of Reserve Component Women Who Experienced Unwanted Gender-Related Behavior and Did Not Report to a Military Authority

| DoD Reserve Women  KEY:  Higher Response of Yes  Lower Response of Yes                        | Total Women | ARNG Women | USAR Women | USNR Women | USMCR Women | ANG Women | USAFR Women | E1 – E4 Women | E5 – E9 Women | O1 – O3 Women | 04 – 06 Women |
|---|-------------|------------|------------|------------|-------------|-----------|-------------|---------------|---------------|---------------|---------------|
| You took care of the problem yourself.  | 58          | 59         | 58         | 55         | 55          | 55        | 60          | 54            | 62            | 56            | 63            |
| You thought it was not important enough to report.  | 56          | 57         | 54         | 57         | 57          | 61        | 56          | 59            | 52            | 60            | 64            |
| You were afraid of negative professional outcomes.  | 33          | 30         | 36         | 37         | 25          | 33        | 27          | 32            | 33            | 33            | 35            |
| You did not think anything would be done.   | 32          | 32         | 38         | 29         | 9           | 29        | 24          | 34            | 31            | 34            | 30            |
| You thought you would be labeled a troublemaker.  | 32          | 29         | 37         | 33         | 20          | 32        | 29          | 31            | 32            | 37            | 33            |
| You felt uncomfortable making a report.   | 31          | 29         | 35         | 32         | 23          | 31        | 29          | 35            | 28            | 32            | 32            |
| You were afraid of retaliation/reprisals from the person(s) who did it or from their friends. | 29          | 28         | 32         | 27         | 14          | 29        | 25          | 30            | 28            | 28            | 25            |
| You thought reporting would take too much time and effort.                                    | 21          | 21         | 23         | 18         | 23          | 17        | 21          | 22            | 19            | 23            | 23            |
| You thought you would not be believed.  | 17          | 14         | 24         | 15         | 7           | 15        | 9           | 18            | 17            | 15            | 11            |
| You did not know how to report.   | 9           | 8          | 10         | 14         | 1           | 5         | 7           | 10            | 8             | 11            | 3             |
| Other   | 7           | 7          | 9          | 5          | 6           | 7         | 4           | 7             | 7             | 6             | 8             |

- Lower response of thought it was not important enough to report led by E5 E9 women
- Higher response of did not think anything would be done led by USAR women; lower response led by USMCR women
- Lower response of afraid of retaliation/reprisals from the person(s) who did it or from their friends led by USMCR women
- Higher response of thought they would not be believed led by USAR women; lower response led by USAFR women and O4 O6 women
- Lower response of did not know how to report led by USMCR women and O4 O6 women
- Lower response of other led by USAFR women



#### Reasons for Not Reporting the One Situation to a Military Authority

Percent of Reserve Component Men Who Experienced Unwanted Gender-Related Behavior and Did Not Report to a Military Authority

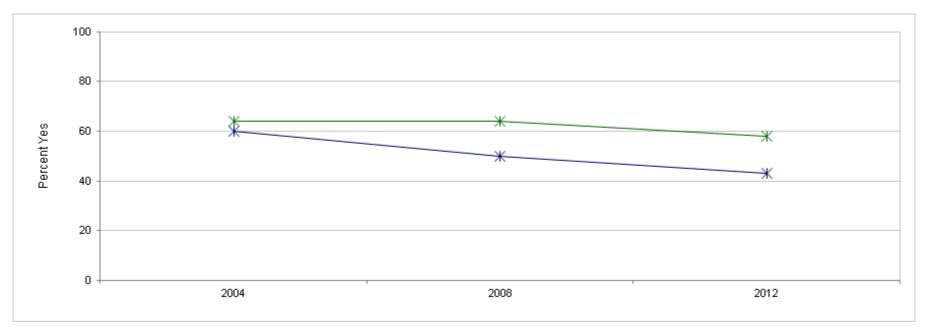
| DoD Reserve Men  KEY:  Higher Response of Yes  Lower Response of Yes                          | Total Men | ARNG Men | USAR Men | USNR Men | USMCR Men | ANG Men | USAFR Men | E1 – E4 Men | E5 – E9 Men | 01 – 03 Men | 04 – 06 Men |
|---|-----------|----------|----------|----------|-----------|---------|-----------|-------------|-------------|-------------|-------------|
| You took care of the problem yourself.  | 43        | 46       | 41       | 38       | 39        | 46      | 39        | 35          | 47          | 47          | 51          |
| You thought it was not important enough to report.  | 54        | 52       | 53       | 48       | 53        | 61      | 63        | 54          | 50          | 64          | 67          |
| You were afraid of negative professional outcomes.  | 15        | 14       | 16       | 10       | 20        | 21      | 9         | 19          | 13          | 15          | 13          |
| You did not think anything would be done.   | 20        | 20       | 21       | 9        | 27        | 22      | 18        | 26          | 18          | 12          | 14          |
| You thought you would be labeled a troublemaker.  | 16        | 16       | 16       | 10       | 15        | 21      | 7         | 19          | 14          | 12          | 12          |
| You felt uncomfortable making a report.   | 16        | 13       | 21       | 13       | 21        | 24      | 10        | 18          | 16          | 13          | 13          |
| You were afraid of retaliation/reprisals from the person(s) who did it or from their friends. | 14        | 14       | 17       | 8        | 14        | 18      | 11        | 17          | 13          | 16          | 10          |
| You thought reporting would take too much time and effort.                                    | 17        | 15       | 15       | 18       | 23        | 24      | 12        | 22          | 13          | 14          | 14          |
| You thought you would not be believed.  | 8         | 9        | 10       | 3        | 7         | 6       | 3         | 9           | 9           | 2           | 5           |
| You did not know how to report.   | 7         | 6        | 8        | 4        | 8         | 10      | 5         | 7           | 7           | 6           | 3           |
| Other   | 5         | 6        | 5        | 2        | 4         | 3       | 6         | 6           | 5           | 1           | 6           |

- Lower response of took care of the problem themselves led by E1 E4 men
- Higher response of thought it was not important enough to report led by O4 O6 men
- Lower response of did not think anything would be done led by USNR men
- Lower response of thought they would be labeled a troublemaker led by USAFR men
- Lower response of thought they would not be believed led by O1 O3 men
- Lower response of other led by O1 O3 men



### Reasons for Not Reporting to a Military Authority: You Took Care of the Problem Yourself

Percent of Reserve Component Members Who Experienced Unwanted Gender-Related Behavior and Did Not Report to a Military Authority, by Gender



| Most recent HIGHER than Most recent LOWER than | 2004 | 2008 | 2012 |
|--|------|------|------|
| * Total Women                                  | 64   | 64   | 58   |
| * Total Men                                    | 60   | 50   | 43   |

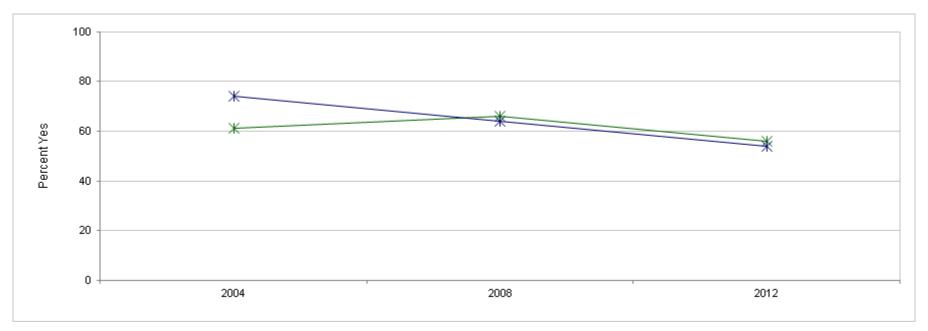
For women and men, the 2012 percentages are significantly lower than 2004

WGRR 2012 Q72d



### Reasons for Not Reporting to a Military Authority: You Thought it Was Not Important Enough To Report

Percent of Reserve Component Members Who Experienced Unwanted Gender-Related Behavior and Did Not Report to a Military Authority, by Gender



| Most recent HIGHER than Most recent LOWER than | 2004 | 2008 | 2012 |
|--|------|------|------|
| * Total Women                                  | 61   | 66   | 56   |
| * Total Men                                    | 74   | 64   | 54   |

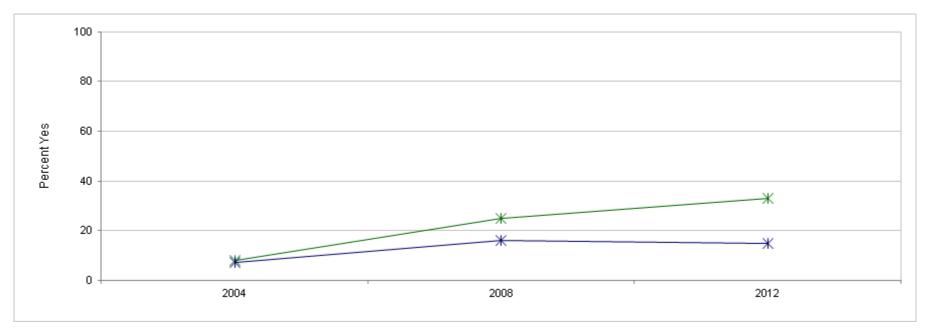
• For women, the 2012 percentage is significantly lower than 2008; for men, the 2012 percentage is significantly lower than 2008 and 2004

WGRR 2012 Q72a



### Reasons for Not Reporting to a Military Authority: You Were Afraid of Negative Professional Outcomes

Percent of Reserve Component Members Who Experienced Unwanted Gender-Related Behavior and Did Not Report to a Military Authority, by Gender

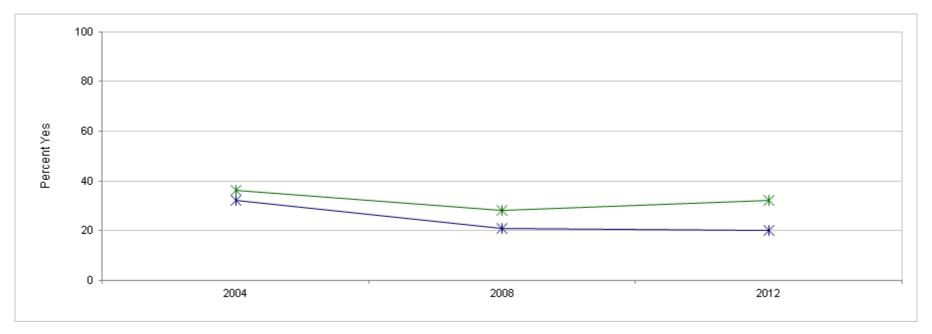


| Most recent HIGHER than Most recent LOWER than | 2004 | 2008 | 2012 |
|--|------|------|------|
| * Total Women                                  | 8    | 25   | 33   |
| * Total Men                                    | 7    | 16   | 15   |

For women and men, the 2012 percentages are significantly higher than 2004

### Reasons for Not Reporting to a Military Authority: You Did Not Think Anything Would Be Done

Percent of Reserve Component Members Who Experienced Unwanted Gender-Related Behavior and Did Not Report to a Military Authority, by Gender

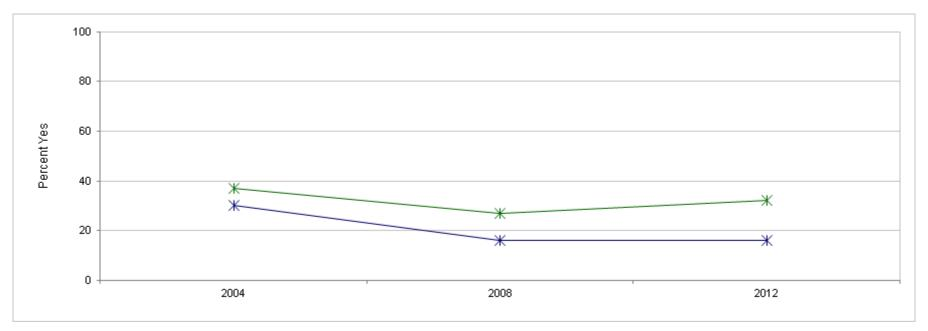


| Most recent HIGHER than Most recent LOWER than | 2004 | 2008 | 2012 |
|--|------|------|------|
| ★ Total Women                                  | 36   | 28   | 32   |
| * Total Men                                    | 32   | 21   | 20   |

 For men, the 2012 percentage is significantly lower than 2004; there are no statistically significant differences for women

### Reasons for Not Reporting to a Military Authority: You Thought You Would Be Labeled a Troublemaker

Percent of Reserve Component Members Who Experienced Unwanted Gender-Related Behavior and Did Not Report to a Military Authority, by Gender



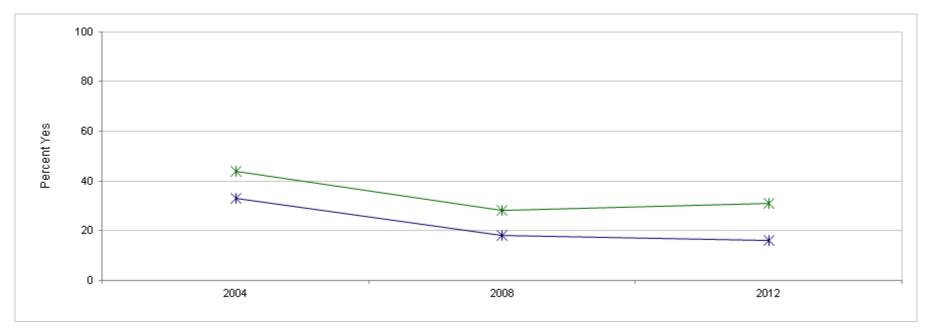
| Most recent HIGHER than Most recent LOWER than | 2004 | 2008 | 2012 |
|--|------|------|------|
| * Total Women                                  | 37   | 27   | 32   |
| * Total Men                                    | 30   | 16   | 16   |

 For men, the 2012 percentage is significantly lower than 2004; there are no statistically significant differences for women



### Reasons for Not Reporting to a Military Authority: You Felt Uncomfortable Making a Report

Percent of Reserve Component Members Who Experienced Unwanted Gender-Related Behavior and Did Not Report to a Military Authority, by Gender



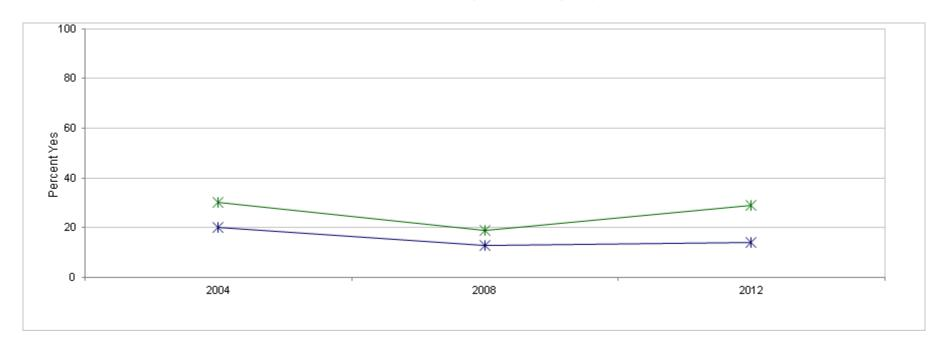
| Most recent HIGHER than Most recent LOWER than | 2004 | 2008 | 2012 |
|--|------|------|------|
| ★ Total Women                                  | 44   | 28   | 31   |
| * Total Men                                    | 33   | 18   | 16   |

For women and men, the 2012 percentages are significantly lower than 2004



### Reasons for Not Reporting to a Military Authority: You Were Afraid of Retaliation/Reprisals From the Person(s) Who Did it or From Their Friends

Percent of Reserve Component Members Who Experienced Unwanted Gender-Related Behavior and Did Not Report to a Military Authority, by Gender



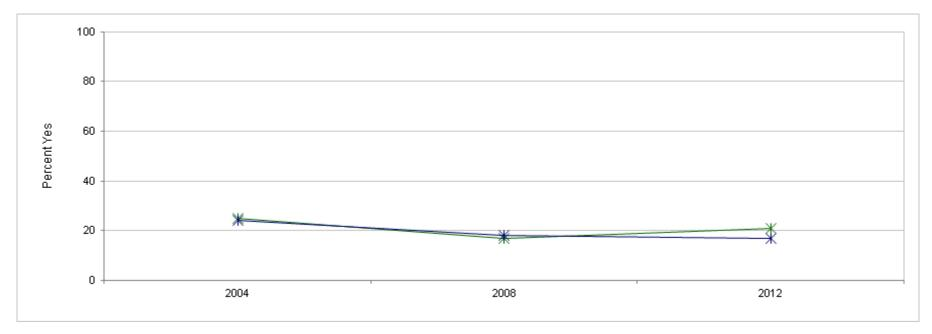
| Most recent HIGHER than Most recent LOWER than | 2004 | 2008 | 2012 |
|--|------|------|------|
| * Total Women                                  | 30   | 19   | 29   |
| * Total Men                                    | 20   | 13   | 14   |

 For women, the 2012 percentage is significantly higher than 2008; there are no statistically significant differences for men

WGRR 2012 Q72h

### Reasons for Not Reporting to a Military Authority: You Thought Reporting Would Take too Much Time and Effort

Percent of Reserve Component Members Who Experienced Unwanted Gender-Related Behavior and Did Not Report to a Military Authority, by Gender



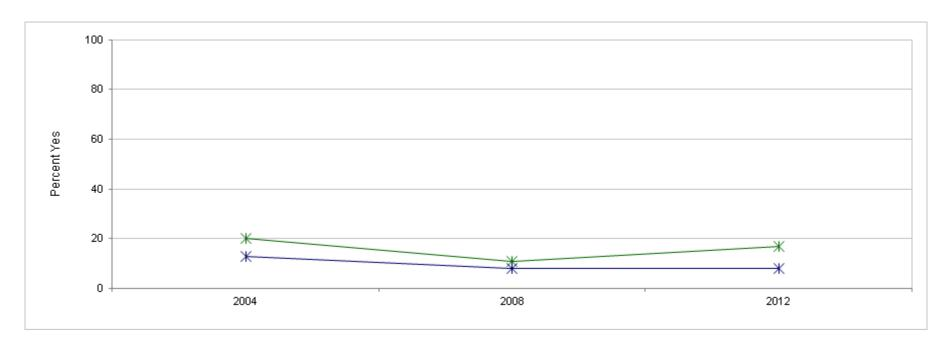
| Most recent HIGHER than Most recent LOWER than | 2004 | 2008 | 2012 |
|--|------|------|------|
| * Total Women                                  | 25   | 17   | 21   |
| * Total Men                                    | 24   | 18   | 17   |

For women and men, the 2012 percentages are significantly lower than 2004



### Reasons for Not Reporting to a Military Authority: You Thought You Would Not Be Believed

Percent of Reserve Component Members Who Experienced Unwanted Gender-Related Behavior and Did Not Report to a Military Authority, by Gender



|   | Most recent HIGHER than Most recent LOWER than | 2004 | 2008 | 2012 |
|---|--|------|------|------|
| * | Total Women                                    | 20   | 11   | 17   |
| * | Total Men                                      | 13   | 8    | 8    |

• For women, the 2012 percentage is significantly higher than 2008; for men, the 2012 percentage is significantly lower than 2004

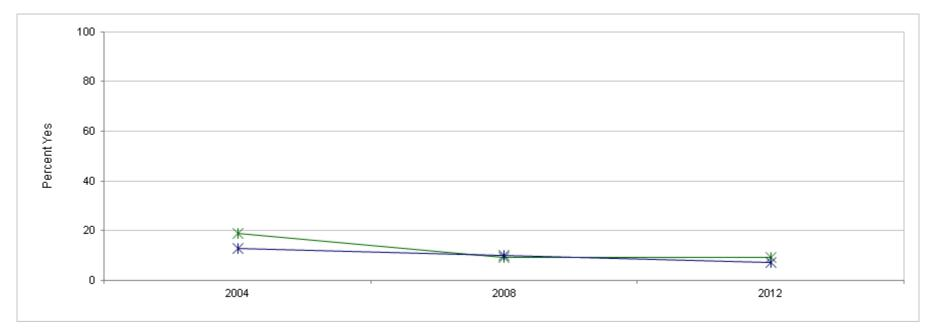
WGRR 2012 Q72f





### Reasons for Not Reporting to a Military Authority: You Did Not Know How To Report

Percent of Reserve Component Members Who Experienced Unwanted Gender-Related Behavior and Did Not Report to a Military Authority, by Gender



| Most recent HIGHER than Most recent LOVVER than | 2004 | 2008 | 2012 |
|---|------|------|------|
| * Total Women                                   | 19   | 9    | 9    |
| * Total Men                                     | 13   | 10   | 7    |

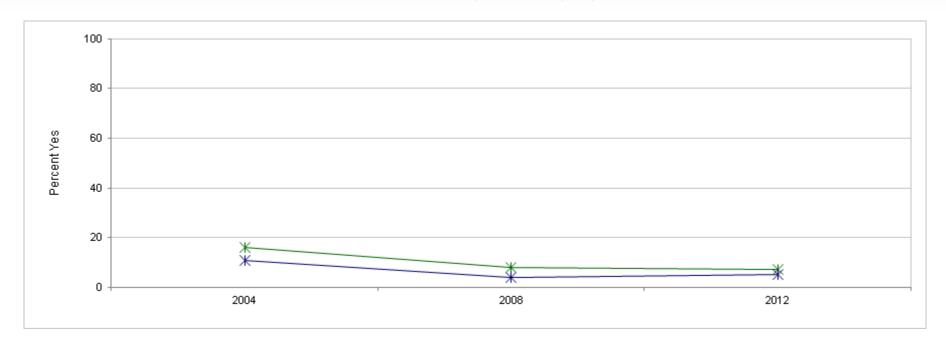
For women and men, the 2012 percentages are significantly lower than 2004

WGRR 2012 Q72b



#### Reasons for Not Reporting to a Military Authority: Other

Percent of Reserve Component Members Who Experienced Unwanted Gender-Related Behavior and Did Not Report to a Military Authority, by Gender



| Most recent HIGHER than Most recent LOVVER than | 2004 | 2008 | 2012 |
|---|------|------|------|
| * Total Women                                   | 16   | 8    | 7    |
| * Total Men                                     | 11   | 4    | 5    |

• For women and men, the 2012 percentages are significantly lower than 2004

- 31% of women and 15% of men indicated experiencing crude/offensive behavior in the past 12 months
  - Higher response of experienced led by ARNG women and O1 O3 men
  - Lower response of experienced led by USAFR men, ANG men, USAFR women, USNR women, and ANG women
  - For both women and men, the 2012 percentages are significantly lower than 2004 and 2008
- 17% of women and 3% of men indicated experiencing unwanted sexual attention in the past 12 months
  - Higher response of experienced led by ARNG women
  - Lower response of experienced led by ANG women, O4 O6 women, and USAFR women
  - For women, the 2012 percentage is significantly lower than 2004; for men the 2012 percentage is lower than 2008
- 6% of women and 2% of men indicated experiencing sexual coercion in the past 12 months
  - Higher response of experienced led by ARNG women
  - Lower response of experienced led by O4 O6 women, ANG women, USAFR women, and USNR women
  - There are no statistically significant differences for women or men between 2012 and 2008 or 2004

- 18% of women and 2% of men indicated experiencing sexual harassment in the past 12 months
  - Higher response of experienced led by ARNG women
  - Lower response of experienced led by ANG women, USNR women, USAFR women, and O4 O6 women
  - There are no statistically significant differences for women or men between 2012 and 2008 or 2004
- 34% of women and 10% of men indicated experiencing sexist behavior in the past 12 months
  - Higher response of experienced led by ARNG women and E5 E9 men
  - Lower response of experienced led by USAFR men, ANG men, E1 E4 men, USAFR women, USNR women, and E1 E4 women
  - For both women and men, the 2012 percentages are significantly lower than 2004 and 2008

<sup>\*</sup>The percentage who experienced Unwanted Gender-Related (UGR) behavior (i.e., crude/offensive, behavior, unwanted sexual attention, sexual coercion, and sexist behavior) is 41% for women and 18% for men.

#### Of the 41% of women and 18% of men who experienced UGR:

- 50% of women and 40% of men indicated the situation occurred at a military installation; 32% of women and 28% of men indicated some behaviors occurred at a military installation; 18% of women and 31% of men indicated the situation did not occur at a military installation
  - Higher response of at a military installation led by O4 O6 women and O1 O3 men
  - Lower response of at a military installation led by E1 E4 women
  - Lower response of some behaviors occurred at a military installation led by O4 O6 women
  - Lower response of not at a military installation led by O1 O3 men and O4 O6 women

#### Of the 41% of women and 18% of men who experienced UGR:

- 85% of women and 75% of men indicated the situation occurred during duty hours
  - Higher response led by O4 O6 women and E5 E9 women
  - Lower response led by E1 E4 women
  - There are no statistically significant differences for women or men between 2012 and 2008
- 81% of women and 74% of men indicated the situation occurred at their military work
  - Lower response led by USAR men
  - There are no statistically significant differences for women or men between 2012 and 2008
- 41% of women and 12% of men indicated the situation occurred in a military work environment where members of their gender are uncommon
  - There are no statistically significant differences for women or men between 2012 and 2008
- 26% of women and 31% of men indicated the situation occurred at a military non-work location
  - Lower response led by ANG men
  - There are no statistically significant differences for women or men between 2012 and 2008
- 21% of women and 29% of men indicated the situation occurred while deployed to a combat zone or to an area where they drew imminent danger pay or hostile fire pay
  - Higher response led by ARNG men, ARNG women, and E5 E9 women
  - Lower response led by USAFR women, USMCR men, ANG women, and E1 E4 women

- Of the 41% of women and 18% of men who experienced UGR:
  - 24% of women and 27% of men indicated the situation occurred at their civilian job
    - Higher response led by USAFR men and USAFR women
    - Lower response led by USMCR women
  - 13% of women and 16% of men indicated the situation occurred in their or someone else's quarters/home
    - Lower response led by O4 O6 men, USAFR men, ANG women, ANG men, O4 O6 women, and O1 O3 women
  - 7% of women and 10% of men indicated the situation occurred at their civilian school
    - Higher response led by E1 E4 women
    - Lower response led by O4 O6 women, ANG men, and O4 O6 men

- Of the 41% of women and 18% of men who experienced UGR:
  - 46% of women and men indicated the situation occurred while activated
    - Higher response led by USAR women
    - Lower response led by USAFR men and ANG women
  - 35% of women and 38% of men indicated the situation occurred while deployed
    - Higher response led by E5 E9 women
    - Lower response led by USMCR men, USAFR men, USAFR women, and E1 E4 women

- Of the 41% of women and 18% of men who experienced UGR:
  - 55% of women and 62% of men indicated the situation involved multiple offenders
    - For women, the 2012 percentages are significantly higher than 2004
- Of the 41% of women and 18% of men who experienced UGR:
  - 82% of women and 51% of men indicated the offender(s) was male only; 2% of women and 15% of men indicated the offender(s) was female only; and 16% of women and 35% of men indicated both males and females were involved
    - Higher response of male only led by O1 O3 women and O4 O6 women
    - Lower response of female only led by USMCR men
    - Lower response of both males and females involved led by O4 O6 women and O1 O3 women
    - For women, the 2012 percentage who indicated male only is significantly lower than 2004; for women and men, the
       2012 percentages who indicated males and females involved are significantly higher than 2004



#### Of the 41% of women and 18% of men who experienced UGR:

- 59% of women and 49% of men indicated the offender(s) was a military coworker(s)
  - For men, the 2012 percentage is significantly lower than 2004
- 34% of women and 19% of men indicated the offender(s) was another military person(s) of higher rank/grade who was not in their chain of command
  - Higher response led by E1 E4 women
  - Lower response led by O1 O3 men and O4 O6 women
  - For women and men, the 2012 percentages are significantly lower than 2004, 2008
- 32% of women and 18% of men indicated the offender(s) was someone in their military chain of command
  - Lower response led by ANG women
  - There are no statistically significant differences for women or men between 2012 and 2008
- 28% of women and 24% of men indicated the offender(s) was another military person(s)
  - Higher response led by E5 E9 women
  - For women and men, the 2012 percentages are significantly lower than 2004
- 23% of women and 25% of men indicated the offender(s) was a military subordinate(s)
  - Higher response led by O1 O3 men, O4 O6 men, O1 O3 women, and E5 E9 men
  - Lower response led by E1 E4 men and E1 E4 women
  - For men, the 2012 percentage is significantly lower than 2004

- Of the 41% of women and 18% of men who experienced UGR (continued):
  - 11% of women and 9% of men indicated the offender(s) was a DoD/DHS civilian employee(s)
    - Higher response led by USAFR men, USAFR women, ANG women, and E5 E9 women
    - Lower response led by O1 O3 women, ARNG men, ARNG women, and E1 E4 women
    - There are no statistically significant differences for women or men between 2012 and 2008
  - 8% of women and 11% of men indicated the offender(s) was a person(s) in the local community
    - Lower response led by O1 O3 women
    - There are no statistically significant differences for women or men between 2012 and 2008
  - 8% of women and 11% of men indicated the offender(s) was unknown
    - Lower response led by USNR women and O1 O3 men
    - There are no statistically significant differences for women or men between 2012 and 2008
  - 5% of women and men indicated the offender(s) was a DoD/DHS civilian contractor(s)
    - There are no statistically significant differences for women or men between 2012 and 2008 or 2004

- Of the 41% of women and 18% of men who experienced UGR:
  - 24% of women and 13% of men indicated that as a result of the situation they thought about getting out of their Reserve component
    - Higher response led by USAR women
    - Lower response led by O4 O6 men, USNR women, and ANG women
    - For women, the 2012 percentage is significantly higher than 2008
  - 19% of women and 13% of men indicated that as a result of the situation they accomplished less than they normally would at work
    - Lower response led by ANG women
    - There are no statistically significant differences for women or men between 2012 and 2008
  - 13% of women and 6% of men indicated that as a result of the situation they experienced another negative action
    - For women, the 2012 percentage is significantly higher than 2008
  - 9% of women and 4% of men indicated that as a result of the situation they requested a transfer
    - Higher response led by USAR women
    - Lower response led by ANG men, USNR women, ANG women, and O1 O3 women
    - There are no statistically significant differences for women or men between 2012 and 2008

#### Of the 41% of women and 18% of men who experienced UGR:

- 3% of women and 4% of men reported to a civilian individual/organization; 22% of women and 11% of men reported to a military individual/organization; 9% of women and 6% of men reported to both; and 66% of women and 79% of men did not discuss/report
  - Higher response of to a military individual/organization led by E5 E9 men
  - Lower response of to a military individual/organization led by ANG women and USMCR men
  - Higher response of to both led by E5 E9 women
  - Lower response of to both led by O1 O3 women
  - There are no statistically significant differences for women or men between 2012 and 2008

- Of the 31% of women and 17% of men who reported to a military authority:
  - 57% of women and 59% of men indicated the situation was resolved informally
  - 52% of women and 54% of men indicated the situation was/is being corrected
    - Higher response led by USMCR men
    - Lower response led by O4 O6 women
  - 28% of women and 29% of men indicated their complaint was/is being investigated



- Of the 31% of women and 17% of men who reported to a military authority:
  - 34% of women and 36% of men indicated their complaint was discounted or not taken seriously
    - Lower response led by E1 E4 women
  - 22% of women and 26% of men indicated they were encouraged to drop the complaint
    - Lower response led by ANG men
  - 16% of women and 23% of men indicated some action was/is being taken against them

- Of the 31% of women and 17% of men who reported to a military authority:
  - 51% of women and 49% of men indicated yes, the person(s) who bothered them was/were talked to about the behavior; 31% of women and 37% of men indicated don't know; and 19% of women and 15% of men indicated no
    - Higher response of yes led by ARNG women
    - Lower response of yes led by O4 O6 women
    - Higher response of don't know led by O4 O6 women
    - Lower response of don't know led by ARNG women and E1 E4 women
    - There are no statistically significant differences for women or men between 2012 and 2008 or 2004
  - 47% of women and 53% of men indicated yes, the rules on harassment were explained to everyone in the unit/office/place; 24% of women and 29% of men indicated don't know; and 29% of women and 18% of men indicated no
    - Higher response of yes led by E1 E4 women and ARNG women
    - Lower response of yes led by O4 O6 women and O1 O3 men
    - There are no statistically significant differences for women or men between 2012 and 2008
  - 20% of women and 18% of men indicated yes, some action was/is being taken against the person(s) who bothered them; 35% of women and 47% of men indicated don't know; and 46% of women and 36% of men indicated no
    - Higher response of yes led by E1 E4 women
    - Lower response of yes led by O4 O6 women and ANG women
    - Higher response of no led by USAFR women
    - There are no statistically significant differences for women or men between 2012 and 2008

- Of the 31% of women and 17% of men who reported to a military authority:
  - 52% of women and 56% of men were satisfied with the availability of information about how to file a complaint; 20% of women and 13% of men were dissatisfied
    - Higher response of satisfied led by ARNG women
    - For women and men, the 2012 percentages are significantly higher than 2004
  - 42% of women and 48% of men were satisfied with the treatment by personnel handling their complaint; 24% of women and 21% of men were dissatisfied
    - For men, the 2012 percentage is significantly higher than 2004
  - 41% of women and 40% of men were satisfied with the amount of time it took/is taking to resolve their complaint; 25% of women and 26% of men were dissatisfied
    - Higher response of satisfied led by ARNG women
    - For women and men, the 2012 percentages are significantly higher than 2004

- Of the 31% of women and 17% of men who reported to a military authority:
  - 5% of women and 8% of men experienced professional retaliation only; 16% of women and 14% of men experienced both professional and social retaliation; 13% of women and 7% of men experienced social retaliation only; and 67% of women and 70% of men experienced neither professional nor social retaliation
    - Lower response of social retaliation only USNR women
    - Higher response of neither professional nor social retaliation led by USAFR men and USNR women
    - For women, the 2012 percentage for experienced neither professional nor social retaliation is significantly higher than 2008

- Of the 69% of women and 83% of men who did not report to a military authority:
  - 58% of women and 43% of men did not report because they took care of the problem themselves
    - Lower response led by E1 E4 men
    - For women and men, the 2012 percentages are significantly lower than 2004
  - 56% of women and 54% of men did not report because they thought it was not important enough to report
    - Higher response led by O4 O6 men
    - Lower response led by E5 E9 women
    - For women, the 2012 percentage is significantly lower than 2004; for men, the 2012 percentage is significantly lower than 2008 and 2004
  - 33% of women and 15% of men did not report because they were afraid of negative professional outcomes
    - For women and men, the 2012 percentages are significantly higher than 2004
  - 32% of women and 20% of men did not report because they did not think anything would be done
    - Higher response led by USAR women
    - Lower response led by USNR men and USMCR women
    - For men, the 2012 percentage is significantly lower than 2004
  - 32% of women and 16% of men did not report because they thought they would be labeled a troublemaker
    - Lower response led by USAFR men
    - For men, the 2012 percentage is significantly lower than 2004

- Of the 69% of women and 83% of men who did not report to a military authority (continued):
  - 31% of women and 16% of men did not report because they felt uncomfortable making a report
    - For women and men, the 2012 percentages are significantly lower than 2004
  - 29% of women and 14% of men did not report because they were afraid of retaliation/reprisals from the person(s) who did it or from their friends
    - Lower response led by USMCR women
    - For women, the 2012 percentage is significantly higher than 2008
  - 21% of women and 17% of men did not report because they thought reporting would take too much time and effort
    - For women and men, the 2012 percentages are significantly lower than 2004
  - 17% of women and 8% of men did not report because they thought they would not be believed
    - Higher response led by USAR women
    - Lower response led by O1 O3 men, USAFR women, and O4 O6 women
    - For women, the 2012 percentage is significantly higher than 2008; for men, the 2012 percentage is significantly lower than 2004
  - 9% of women and 7% of men did not report because they did not know how to report
    - Lower response led by USMCR women and O4 O6 women
    - For women and men, the 2012 percentages are significantly lower than 2004
  - 7% of women and 5% of men did not report because of another reason
    - Lower response led by O1 O3 men and USAFR women
    - For women and men, the 2012 percentages are significantly lower than 2004

#### **Contents**

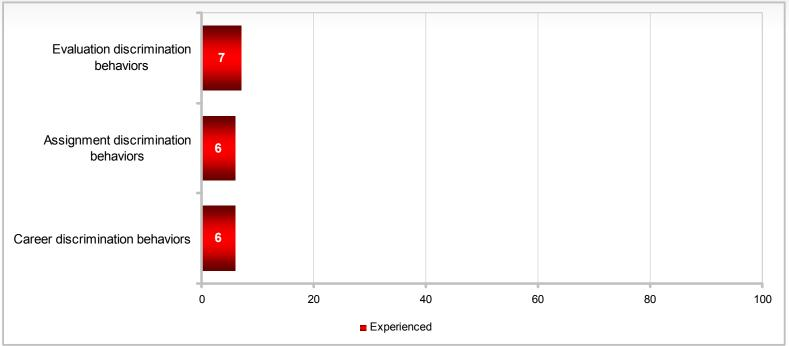
|   |  | Slide |
|---|--|-------|
| • | Introduction   | 3     |
| • | Unwanted Sexual Contact  | 9     |
| • | Unwanted Gender-Related Behaviors                                  | 106   |
| ✓ | Gender Discriminatory Behaviors and Sex Discrimination             | 239   |
|   | - Evaluation, Assignment, and Career Discrimination Incident Rates | 240   |
|   | - Sex Discrimination Incident Rates                                | 246   |
|   | - Summary Slides   | 250   |
| • | Personnel Policies, Practices, and Training                        |       |
| • | Assessment of Progress   |       |

#### **Gender Discriminatory Behaviors and Sex Discrimination**

- Definition and measure of gender discriminatory behaviors and sex discrimination:
- Gender discriminatory behaviors:
  - Evaluation discrimination behaviors four survey items (Q54a-d) to assess the member's belief that gender was a
    factor in others' judgments about their military performance (e.g., evaluations or awards)
  - Career discrimination behaviors four survey items (Q54h-k) are used to assess the member's belief that gender was a factor in their access to military resources and mentoring that aid in military career development (e.g., professional networks)
  - Assignment discrimination behaviors four survey items (Q54e,f,g,l) are used to assess the member's belief that gender was a factor in their perceptions that they did not get the military assignments they wanted or ones that used their skills or facilitated military career advancement
  - For each behavior, members were asked to indicate whether they had experienced the behavior in the 12 months
    preceding the survey and whether they believed their gender was a factor
- Sex discrimination is defined as treating individuals differently in their employment specifically because
  of their sex (e.g., unfair or unequal access to professional development resources and opportunities due
  to a Reserve component member's gender). It is illegal to create artificial barriers to career
  advancement because of an individual's sex.
  - Members who had experienced evaluation, career, and/or assignment discrimination behaviors in the 12 months
    preceding the survey were asked whether they considered at least some of the behaviors to be sex discrimination.
    If the member considered the behavior to be sex discrimination, then they are included in the sex discrimination
    incident rate.



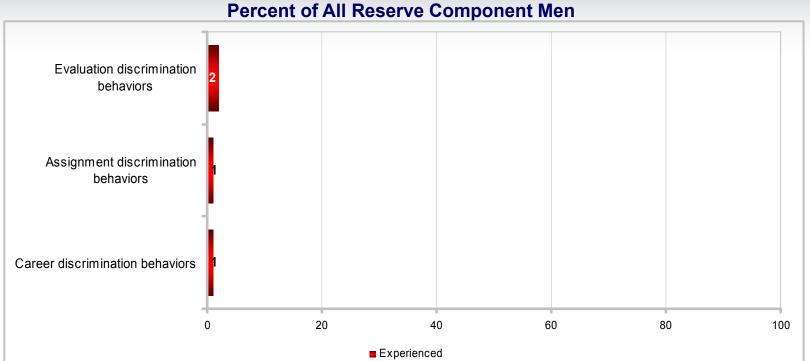
#### **Evaluation, Assignment, and Career Discrimination Incident Rates**Percent of All Reserve Component Women



- 7% of women indicated experiencing evaluation discrimination behaviors in the past 12 months
- 6% of women indicated experiencing assignment discrimination behaviors in the past
   12 months
- 6% of women indicated experiencing career discrimination behaviors in the past 12 months



#### **Evaluation, Assignment, and Career Discrimination Incident Rates**



- 2% indicated experiencing evaluation discrimination behaviors in the past 12 months
- 1% indicated experiencing assignment discrimination behaviors in the past 12 months
- 1% indicated experiencing career discrimination behaviors in the past 12 months



#### **Evaluation, Assignment, and Career Discrimination Incident Rates**

**Percent of All Reserve Component Members** 

| DoD Reserve Women  KEY:  Higher Response of Experienced  Lower Response of Experienced | Total Women | ARNG Women | USAR Women | USNR Women | USMCR Women | ANG Women | USAFR Women | E1 – E4 Women | E5 – E9 Women | O1 – O3 Women | 04 – 06 Women |
|--|-------------|------------|------------|------------|-------------|-----------|-------------|---------------|---------------|---------------|---------------|
| Evaluation discrimination behaviors  | 7           | 9          | 7          | 4          | 11          | 6         | 4           | 5             | 8             | 8             | 11            |
| Assignment discrimination behaviors  | 6           | 7          | 6          | 5          | 7           | 5         | 5           | 5             | 7             | 7             | 9             |
| Career discrimination behaviors  | 6           | 8          | 6          | 4          | 7           | 7         | 4           | 5             | 7             | 10            | 10            |

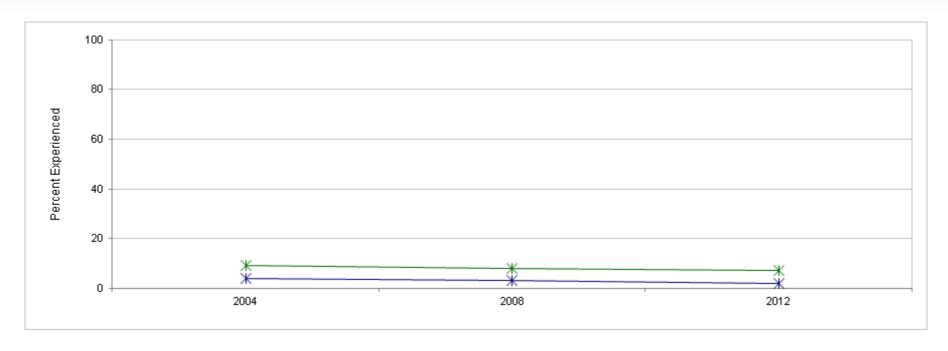
| DoD Reserve Men  KEY:  Higher Response of Experienced | c         | Men    | Men    | Men    | Men   | _       | Men   | Men       | Men       | Men     | Men     |  |
|---|-----------|--------|--------|--------|-------|---------|-------|-----------|-----------|---------|---------|--|
| Lower Response of Experienced                         | Total Men | ARNG M | USAR M | USNR M | USMCR | ANG Men | USAFR | E1 - E4 I | E5 – E9 I | 01 - 03 | 04 – 06 |  |
| Evaluation discrimination behaviors                   | 2         | 2      | 2      | 2      | 1     | 1       | 1     | 1         | 2         | 2       | 2       |  |
| Assignment discrimination behaviors                   | 1         | 1      | 1      | 2      | 1     | 1       | 1     | 1         | 1         | 1       | 2       |  |
| Career discrimination behaviors                       | 1         | 1      | 1      | 1      | 1     | 1       | 1     | 1         | 1         | 0       | 1       |  |

- Higher response of evaluation discrimination led by O4 O6 women and ARNG women; lower response led by USAFR women, USNR women, and E1 E4 women
- Higher response of assignment discrimination led by O4 O6 women; lower response led by E1 E4 women
- Higher response of *career discrimination* led by O4 O6 women, O1 O3 women, and ARNG women; lower response led by USNR women, USAFR women, and E1 E4 women



### **Evaluation Discrimination Behaviors**

#### **Percent of All Reserve Component Members, by Gender**

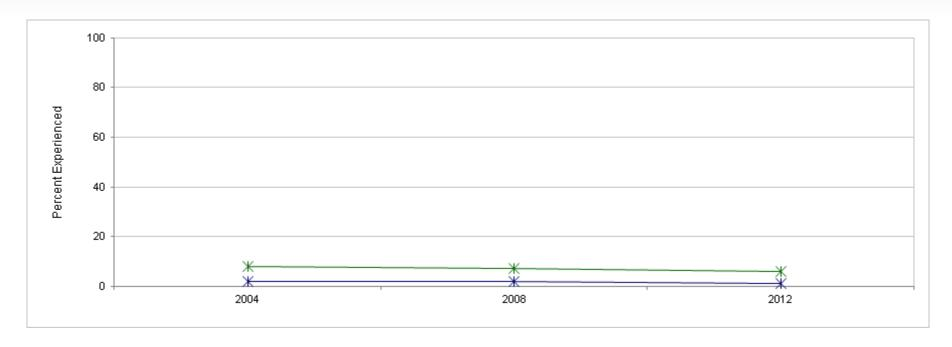


| Most recent HIGHER than Most recent LOVVER than | 2004 | 2008 | 2012 |
|---|------|------|------|
| * Total Women                                   | 9    | 8    | 7    |
| * Total Men                                     | 4    | 3    | 2    |

• For women and men, the 2012 percentages are significantly lower than 2004

## **Assignment Discrimination Behaviors**

**Percent of All Reserve Component Members, by Gender** 



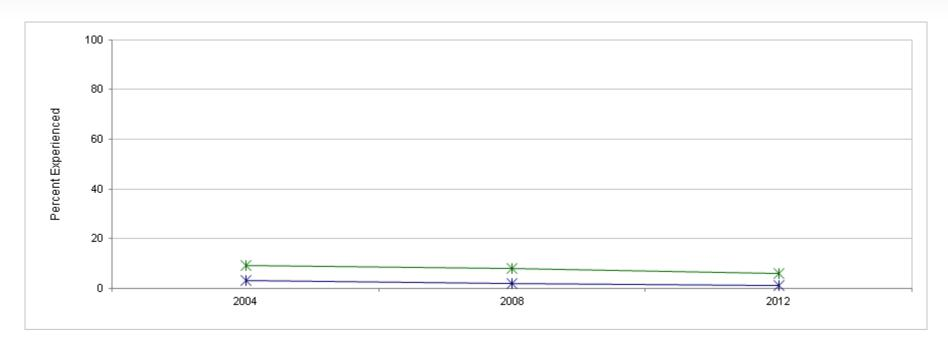
| Most recent HIGHER than Most recent LOVVER than | 2004 | 2008 | 2012 |
|---|------|------|------|
| * Total Women                                   | 8    | 7    | 6    |
| * Total Men                                     | 2    | 2    | 1    |

• For women, the 2012 percentages are significantly lower than 2004; there are no statistically significant differences for men

WGRR 2012 Q54

### **Career Discrimination Behaviors**

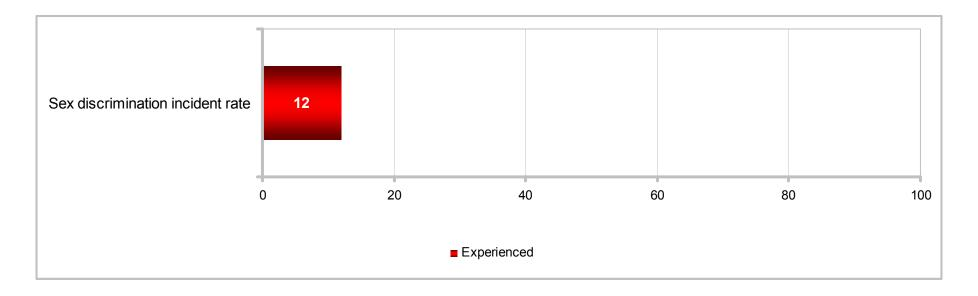
#### **Percent of All Reserve Component Members, by Gender**



| Most recent HIGHER than Most recent LOVVER than | 2004 | 2008 | 2012 |
|---|------|------|------|
| * Total Women                                   | 9    | 8    | 6    |
| * Total Men                                     | 3    | 2    | 1    |

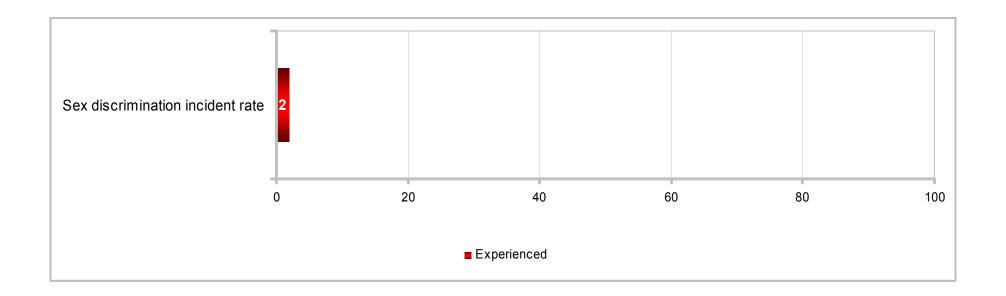
• For women and men, the 2012 percentages are significantly lower than 2004

#### **Percent of All Reserve Component Women**



• 12% of women indicated experiencing sex discrimination in the past 12 months

#### **Percent of All Reserve Component Men**



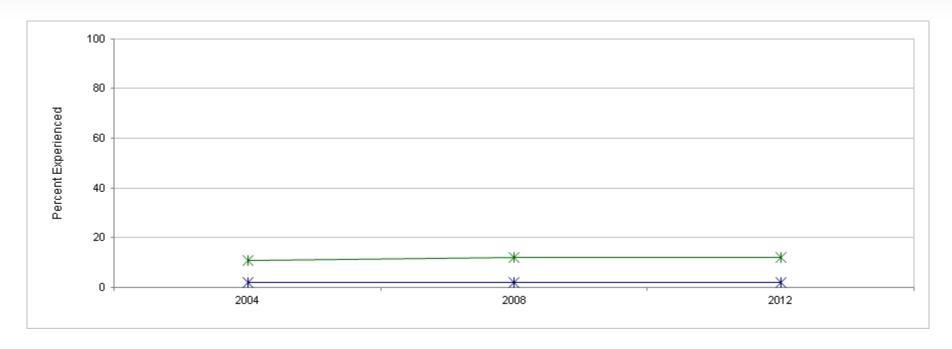
• 2% of men indicated experiencing sex discrimination in the past 12 months

#### **Percent of All Reserve Component Members**

| DoD Reserve Women  KEY:  Higher Response of Experienced  Lower Response of Experienced  Sex discrimination incident rate | Total Women | ARNG Women | USAR Women | L USNR Women | USMCR Women | 1 ANG Women | ∠ USAFR Women | ω E1 – E4 Women | 13 E5 – E9 Women | 9 O1 – O3 Women | 17 O4 – O6 Women |
|--|-------------|------------|------------|--------------|-------------|-------------|---------------|-----------------|------------------|-----------------|------------------|
| DoD Reserve Men  KEY:  Higher Response of Experienced  Lower Response of Experienced  Sex discrimination incident rate   | 7 Total Men | ARNG Men   | v USAR Men | 2 USNR Men   | 2 USMCR Men | 1 ANG Men   | USAFR Men     | 1 E1 – E4 Men   | 2 E5 - E9 Men    | 2 O1 - O3 Men   | o4 - 06 Men      |

Higher response led by O4 – O6 women, O1 – O3 women, ARNG women, and E5 – E9 women; lower response led by USAFR women, USNR women, and E1 – E4 women

#### Percent of All Reserve Component Members, by Gender



| Most recent HIGHER than Most recent LOVVER than | 2004 | 2008 | 2012 |
|---|------|------|------|
| * Total Women                                   | 11   | 12   | 12   |
| * Total Men                                     | 2    | 2    | 2    |

 There are no statistically significant differences for women or men between 2012 and 2008 or 2004

# GENDER DISCRIMINATORY BEHAVIORS AND SEX DISCRIMINATION

## **Summary of Findings**

- 7% of women and 2% of men indicated experiencing evaluation discrimination behaviors in the past 12 months
  - Higher response led by O4 O6 women and ARNG women
  - Lower response led by USAFR women, USNR women, and E1 E4 women
  - For women and men, the 2012 percentages are significantly lower than 2004
- 6% of women and 1% of men indicated experiencing assignment discrimination behaviors in the past 12 months
  - Higher response led by O4 O6 women
  - Lower response led by E1 E4 women
  - For women, the 2012 percentage is significantly lower than 2004
- 6% of women and 1% of men indicated experiencing career discrimination behaviors in the past 12 months
  - Higher response led by O4 O6 women, O1 O3 women, and ARNG women
  - Lower response led by USNR women, USAFR women, and E1 E4 women
  - For women and men, the 2012 percentages are significantly lower than 2004

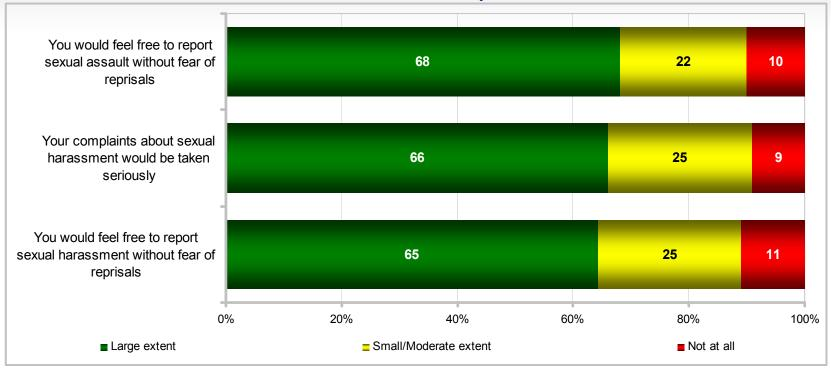
# GENDER DISCRIMINATORY BEHAVIORS AND SEX DISCRIMINATION

### **Summary of Findings**

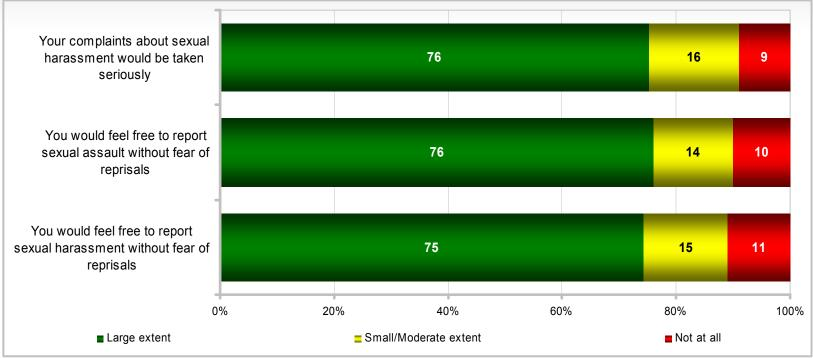
- 12% of women and 2% of men indicated experiencing sex discrimination in the past 12 months
  - Higher response led by O4 O6 women, O1 O3 women, ARNG women, and E5 E9 women
  - Lower response led by USAFR women, USNR women, and E1 E4 women
  - There are no statistically significant differences for women or men between 2012 and 2008 or 2004

## **Contents**

|   | Slide   | 3 |
|---|---|---|
| - | Introduction3   |   |
|   | Unwanted Sexual Contact9  |   |
|   | Unwanted Gender-Related Behaviors111  |   |
| , | Sex Discrimination75  |   |
| I | Personnel Policies, Practices, and Training253  |   |
|   | ✓ Reporting Environment in Military Work Group253                                     |   |
|   | - Sexual Assault Climate260   |   |
|   | - Available Resources on Installation/Ship264   |   |
|   | Getting Away with Sexual Harassment/Sexual Assault in Your     Military Work Group271 |   |
|   | - Satisfaction With Sexual Assault Reporting Options277                               |   |
|   | Awareness of Sexual Assault Prevention and Response Resources 280                     |   |
|   | <ul> <li>Perceptions of Sexual Assault Prevention and Response System 284</li> </ul>  |   |
|   | Leaders Make Honest and Reasonable Efforts to Stop Sexual     Harassment290           |   |
|   | - Sexual Assault Training in Past 12 Months297  |   |
|   | - Aspects of Sexual Assault Training301   |   |
|   | - Effectiveness of Sexual Assault Training314   |   |
|   | - Sexual Harassment Training in Past 12 Months320                                     |   |
|   | - Aspects of Sexual Harassment Training324  |   |
|   | Effectiveness of Sexual Harassment Training in  |   |
|   | Reducing/Preventing Behaviors337  |   |
|   | - Summary of Findings341  |   |
|   | Assessment of Progress 369  |   |



- 68% would feel free to report sexual assault without fear of reprisals to a large extent;
   10% indicated not at all
- 66% indicated their complaints about sexual harassment would be taken seriously to a large extent; 9% indicated not at all
- 65% would feel free to report sexual harassment without fear of reprisals to a large extent; 11% indicated not at all



- 76% indicated their complaints about sexual harassment would be taken seriously to a large extent; 9% indicated not at all
- 76% would feel free to report sexual assault without fear of reprisals to a large extent;
   10% indicated not at all
- 75% would feel free to report sexual harassment without fear of reprisals to a large extent; 11% indicated not at all



| DoD Reserve V KEY: Higher Response of Higher Response of | Large Extent | Total Women | ARNG Women | USAR Women | USNR Women | USMCR Women | ANG Women | USAFR Women | E1 – E4 Women | E5 – E9 Women | O1 – O3 Women | 04 – 06 Women |
|--|--------------|-------------|------------|------------|------------|-------------|-----------|-------------|---------------|---------------|---------------|---------------|
| You would feel free to report sexual assault             | Large extent | 68          | 66         | 66         | 76         | 55          | 70        | 73          | 65            | 68            | 73            | 79            |
| without fear of reprisals                                | Not at all   | 10          | 10         | 12         | 7          | 13          | 8         | 8           | 9             | 11            | 8             | 8             |
| Your complaints about sexual harassment would            | Large extent | 66          | 64         | 64         | 74         | 58          | 68        | 70          | 65            | 65            | 68            | 74            |
| be taken seriously                                       | Not at all   | 9           | 9          | 10         | 6          | 11          | 8         | 6           | 8             | 9             | 6             | 8             |
| You would feel free to                                   | Large extent | 65          | 62         | 64         | 72         | 49          | 66        | 69          | 63            | 65            | 65            | 73            |
| report sexual harassment without fear of reprisals       | Not at all   | 11          | 11         | 12         | 7          | 13          | 10        | 8           | 10            | 12            | 9             | 9             |

- Higher response of feel free to report sexual assault without fear of reprisals to a large extent led by O4 – O6 women, USNR women, and USAFR women
- Higher response of complaints about sexual harassment would be taken seriously to a large extent led by USNR women, and O4 – O6 women
- Higher response of feel free to report sexual harassment without fear of reprisals to a large extent led by O4 – O6 women and USNR women



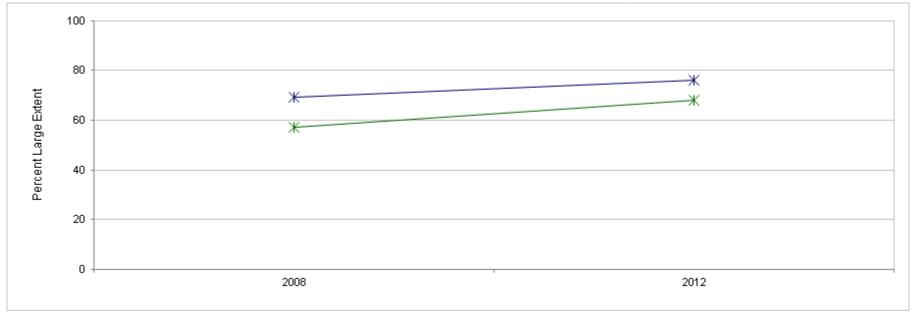
| DoD Reserve<br>KEY:<br>Higher Response of<br>Higher Response of | Large Extent | Total Men | ARNG Men | USAR Men | USNR Men | USMCR Men | ANG Men | USAFR Men | E1 – E4 Men | E5 – E9 Men | 01 – 03 Men | 04 – 06 Men |
|---|--------------|-----------|----------|----------|----------|-----------|---------|-----------|-------------|-------------|-------------|-------------|
| You would feel free to report sexual assault                    | Large extent | 76        | 75       | 76       | 81       | 74        | 78      | 77        | 73          | 76          | 84          | 89          |
| without fear of reprisals                                       | Not at all   | 10        | 11       | 11       | 7        | 10        | 10      | 10        | 11          | 11          | 9           | 3           |
| Your complaints about sexual harassment would                   | Large extent | 76        | 74       | 76       | 81       | 76        | 78      | 76        | 73          | 75          | 81          | 88          |
| be taken seriously  | Not at all   | 9         | 9        | 8        | 7        | 9         | 8       | 10        | 10          | 9           | 7           | 3           |
| You would feel free to  | Large extent | 75        | 74       | 76       | 80       | 71        | 77      | 75        | 72          | 74          | 80          | 87          |
| report sexual harassment without fear of reprisals              | Not at all   | 11        | 11       | 11       | 8        | 11        | 10      | 10        | 11          | 11          | 8           | 4           |

- Higher response of feel free to report sexual assault without fear of reprisals to a large extent led by O4 – O6 men, O1 – O3 men, and USNR men
- Higher response of complaints about sexual harassment would be taken seriously to a large extent led by O4 – O6 men, USNR men, and O1 – O3 men
- Higher response of feel free to report sexual harassment without fear of reprisals to a large extent led by O4 – O6 men, USNR men, and O1 – O3 men



## Reporting Environment: You Would Feel Free To Report Sexual Assault Without Fear of Reprisals to a Large Extent

Percent of All Reserve Component Members, by Gender

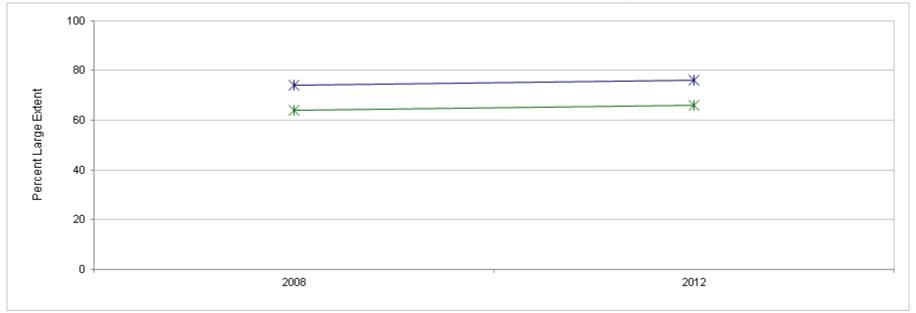


| Most recent HIGHER than Most recent LOVVER than | 2008 | 2012 |
|---|------|------|
| * Total Women                                   | 57   | 68   |
| * Total Men                                     | 69   | 76   |

For women and men, the 2012 percentages are significantly higher than 2008

## Reporting Environment: Your Complaints About Sexual Harassment Would Be Taken Seriously to a Large Extent

Percent of All Reserve Component Members, by Gender

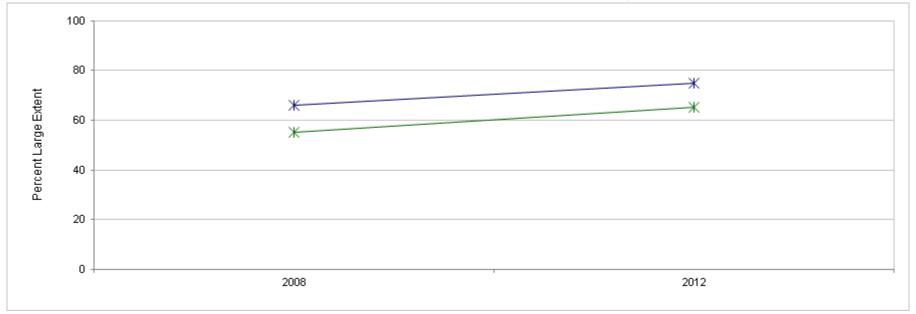


| Most recent HIGHER than Most recent LOVVER than | 2008 | 2012 |
|---|------|------|
| * Total Women                                   | 64   | 66   |
| * Total Men                                     | 74   | 76   |

 There are no statistically significant differences for women or men between 2012 and 2008

## Reporting Environment: You Would Feel Free To Report Sexual Harassment Without Fear of Reprisals to a Large Extent

Percent of All Reserve Component Members, by Gender

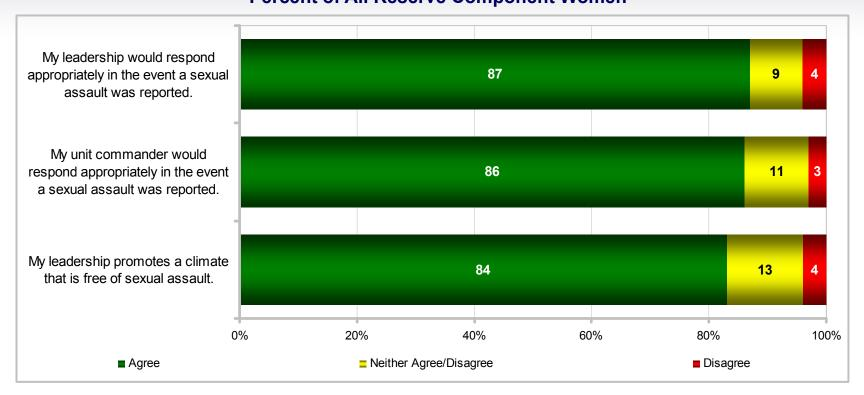


| Most recent HIGHER than Most recent LOVVER than | 2008 | 2012 |
|---|------|------|
| * Total Women                                   | 55   | 65   |
| * Total Men                                     | 66   | 75   |

• For women and men, the 2012 percentages are significantly higher than 2008



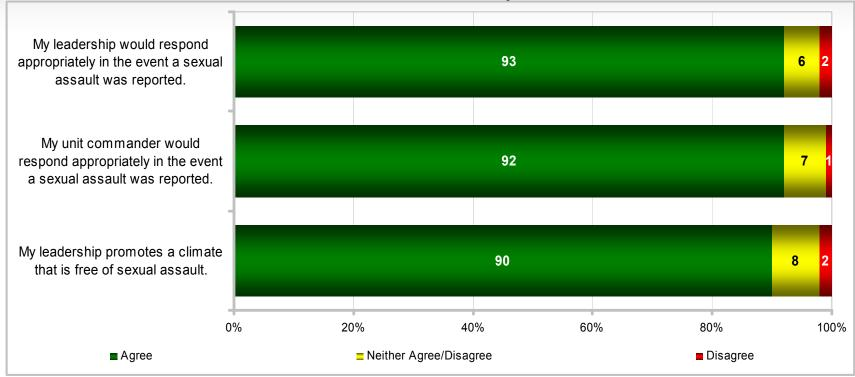
#### Sexual Assault Climate **Percent of All Reserve Component Women**



- 87% agree that their leadership would respond appropriately in the event a sexual assault was reported; 4% disagree
- 86% agree that their unit commander would respond appropriately in the event a sexual assault was reported; 3% disagree
- 84% agree that their leadership promotes a climate that is free of sexual assault; 4% disagree WGRR 2012 Q103

#### Sexual Assault Climate

**Percent of All Reserve Component Men** 



- 93% agree that their leadership would respond appropriately in the event a sexual assault was reported; 2% disagree
- 92% agree that their unit commander would respond appropriately in the event a sexual assault was reported; 1% disagree
- 90% agree that their leadership promotes a climate that is free of sexual assault; 2% disagree

WGRR 2012 Q103

HUMAN RELATIONS SURVEYS



#### **Sexual Assault Climate**

| DoD Reserve V<br>KEY:<br>Higher Response<br>Higher Response o | of Agree | Total Women | ARNG Women | USAR Women | USNR Women | USMCR Women | ANG Women | USAFR Women | E1 – E4 Women | E5 – E9 Women | O1 – O3 Women | 04 – 06 Women |
|---|----------|-------------|------------|------------|------------|-------------|-----------|-------------|---------------|---------------|---------------|---------------|
| My leadership would respond appropriately in                  | Agree    | 87          | 87         | 84         | 93         | 88          | 88        | 90          | 87            | 86            | 89            | 91            |
| the event a sexual assault was reported.                      | Disagree | 4           | 4          | 5          | 1          | 4           | 3         | 3           | 4             | 4             | 3             | 2             |
| My unit commander would respond                               | Agree    | 86          | 86         | 82         | 94         | 86          | 90        | 90          | 86            | 86            | 88            | 88            |
| appropriately in the event a sexual assault was reported.     | Disagree | 3           | 3          | 4          | 1          | 3           | 2         | 2           | 3             | 3             | 3             | 2             |
| NA 1 1 1  | Agree    | 84          | 83         | 80         | 92         | 83          | 86        | 88          | 83            | 83            | 87            | 89            |
|   | Disagree | 4           | 4          | 5          | 2          | 3           | 3         | 2           | 4             | 4             | 2             | 2             |

- Higher response of agree their leadership would respond appropriately in the event a sexual assault was reported led by USNR women, O4 – O6 women, and USAFR women
- Higher response of agree their unit commander would respond appropriately in the event a sexual assault was reported led by USNR women, USAFR women, and ANG women
- Higher response of disagree their unit commander would respond appropriately in the event a sexual assault was reported led by USAR women
- Higher response of agree their leadership promotes a climate that is free of sexual assault led USNR women, O4 – O6 women, USAFR women, and O1 – O3 women



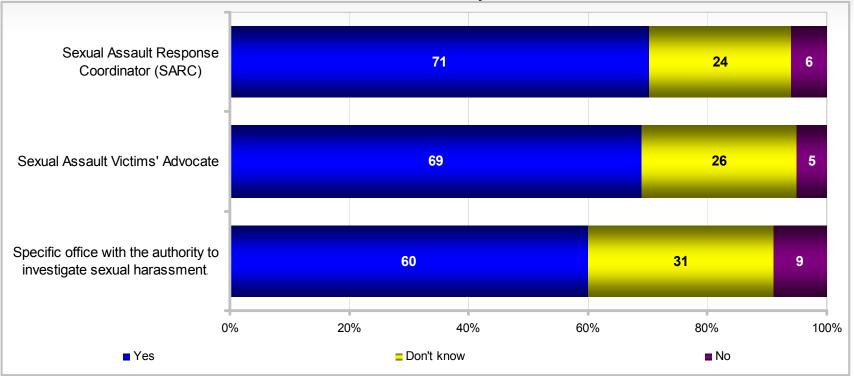
#### **Sexual Assault Climate**

| DoD Reserve<br>KEY:<br>Higher Response<br>Higher Response o | of Agree | Total Men | ARNG Men | USAR Men | USNR Men | USMCR Men | ANG Men | USAFR Men | E1 – E4 Men | E5 – E9 Men | 01 – 03 Men | 04 – 06 Men |
|---|----------|-----------|----------|----------|----------|-----------|---------|-----------|-------------|-------------|-------------|-------------|
| My leadership would respond appropriately in                | Agree    | 93        | 92       | 92       | 94       | 92        | 94      | 92        | 92          | 92          | 95          | 96          |
| the event a sexual assault was reported.                    | Disagree | 2         | 2        | 2        | 1        | 1         | 1       | 2         | 2           | 2           | 1           | 1           |
| My unit commander would respond appropriately in the event  | Agree    | 92        | 92       | 90       | 94       | 91        | 94      | 93        | 90          | 92          | 95          | 96          |
| a sexual assault was reported.                              | Disagree | 1         | 2        | 2        | 1        | 0         | 1       | 1         | 1           | 2           | 1           | 1           |
| My leadership promotes a climate that is free of            | Agree    | 90        | 90       | 89       | 92       | 90        | 93      | 92        | 89          | 91          | 93          | 96          |
| sexual assault.   | Disagree | 2         | 2        | 2        | 1        | 2         | 1       | 1         | 3           | 1           | 2           | 1           |

- Higher response of agree their leadership would respond appropriately in the event a sexual assault was reported led by O4 – O6 men
- Higher response of agree their unit commander would respond appropriately in the event a sexual assault was reported led by O4 – O6 men and O1 – O3 men
- Higher response of agree their leadership promotes a climate that is free of sexual assault led by O4
   O6 men and ANG men



## **Available Resources on Installation/Ship**

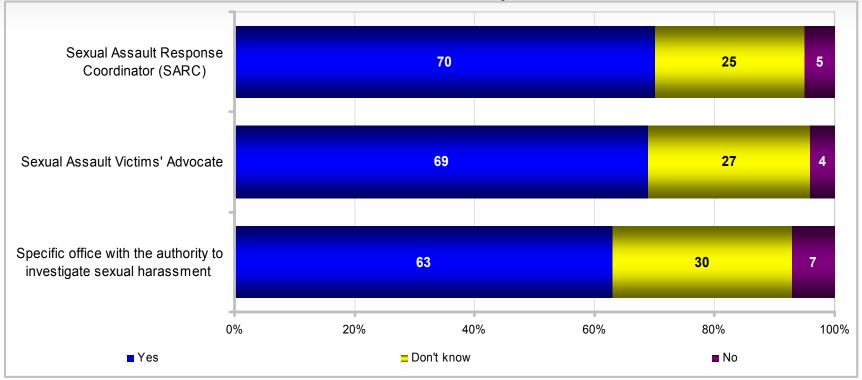


- 71% indicated yes, there is a Sexual Assault Response Coordinator (SARC) on their installation/ship; 24% indicated don't know; and 6% indicated no
- 69% indicated yes, there is a Sexual Assault Victims' Advocate on their installation/ship; 26% indicated don't know; and 5% indicated no
- 60% indicated yes, there is a specific office with the authority to investigate sexual harassment on their installation/ship; 31% indicated don't know; and 9% indicated no WGRR 2012 Q102



### **Available Resources on Installation/Ship**

**Percent of All Reserve Component Men** 



- 70% indicated yes, there is a Sexual Assault Response Coordinator (SARC) on their installation/ship; 25% indicated don't know; and 5% indicated no
- 69% indicated yes, there is a Sexual Assault Victims' Advocate on their installation/ship;
   27% indicated don't know; and 4% indicated no
- 63% indicated yes, there is a specific office with the authority to investigate sexual harassment on their installation/ship; 30% indicated don't know; and 7% indicated no

WGRR 2012 Q102

## **Available Resources on Installation/Ship**

| DoD Reserve Women  KEY:  Higher Response  Lower Response |            | Women | Women | Women | Women | CR Women | Women | R Women | E4 Women | E9 Women | O3 Women | O6 Women |
|--|------------|-------|-------|-------|-------|----------|-------|---------|----------|----------|----------|----------|
|  |            | Total | ARNG  | USAR  | USNR  | USMC     | ANG   | USAFR   | 1 - F    | E5 – E   | 01 - (   | 04 - (   |
| Savual Accoult Bachanca                                  | Yes        | 71    | 66    | 55    | 82    | 77       | 92    | 91      | 61       | 78       | 70       | 82       |
| Sexual Assault Response Coordinator (SARC)               | Don't know | 24    | 28    | 36    | 15    | 18       | 6     | 8       | 34       | 16       | 22       | 15       |
| Coordinator (GARO)                                       | No         | 6     | 6     | 9     | 4     | 5        | 2     | 1       | 5        | 6        | 8        | 3        |
| Sexual Assault Victims'                                  | Yes        | 69    | 66    | 55    | 81    | 85       | 87    | 85      | 59       | 76       | 73       | 81       |
| Advocate   | Don't know | 26    | 29    | 37    | 16    | 14       | 12    | 14      | 36       | 19       | 22       | 17       |
| Advocate   | No         | 5     | 5     | 8     | 3     | 1        | 2     | 2       | 5        | 5        | 5        | 3        |
| opoonio onioo mini mo                                    | Yes        | 60    | 55    | 49    | 63    | 67       | 78    | 82      | 51       | 67       | 62       | 77       |
|  | Don't know | 31    | 35    | 38    | 29    | 30       | 17    | 17      | 40       | 24       | 29       | 18       |
| sexual harassment.                                       | No         | 9     | 11    | 12    | 8     | 4        | 5     | 1       | 9        | 9        | 9        | 5        |

- Higher response of yes there is a Sexual Assault Response Coordinator (SARC) on their installation/ship led by ANG women, USAFR women, O4 O6 women, USNR women, and E5 E9 women; lower response led by USAR women, E1 E4 women, and ARNG women
- Higher response of don't know if there is a Sexual Assault Response Coordinator (SARC) on their installation/ship led by USAR women, E1 E4 women, and ARNG women; lower response led by ANG women, USAFR women, USNR women, 04 06 women, and E5 E9 women
- Higher response of no there is not a Sexual Assault Response Coordinator (SARC) on their installation/ship led by USAR women; lower response led by USAFR women, ANG women, and O4 O6 women
- Higher response of yes there is a Sexual Assault Victims' Advocate on their installation/ship led by ANG women, USAFR women, USMCR women, USAFR wo
- Higher response of don't know if there is a Sexual Assault Victims' Advocate on their installation/ship led by USAR women, E1 E4 women, and ARNG women; lower response led by ANG women, USMCR women, USAFR women, USNR women, O4 O6 women, and E5 E9 women
- Higher response of no there is not a Sexual Assault Victims' Advocate on their installation/ship led by USAR women; lower response led by USMCR women, ANG women, USAFR women, and USNR women
- Higher response of yes there is a specific office with the authority to investigate sexual harassment on their installation/ship led by USAFR women, ANG women, O4 O6 women, and E5 E9 women; lower response led by USAR women, E1 E4 women, and ARNG women
- Higher response of don't know if there is a specific office with the authority to investigate sexual harassment on their installation/ship led by E1 E4 women, USAR women, and ARNG women; lower response led by ANG women, USAFR women, O4 O6 women, and E5 E9 women
- Higher response of no there is not a specific office with the authority to investigate sexual harassment on their installation/ship led by USAR women; lower response led by USAFR women, USMCR women, ANG women, and O4 O6 women

#### **Percent of All Reserve Component Men**

| DoD Reserve<br>KEY:<br>Higher Resp<br>Lower Resp  | onse       | Total Men | ARNG Men | USAR Men | USNR Men | USMCR Men | ANG Men | USAFR Men | E1 – E4 Men | E5 – E9 Men | 01 – 03 Men | 04 – 06 Men |
|---|------------|-----------|----------|----------|----------|-----------|---------|-----------|-------------|-------------|-------------|-------------|
| Sexual Assault Response                           | Yes        | 70        | 66       | 60       | 79       | 71        | 89      | 87        | 60          | 76          | 75          | 86          |
| Coordinator (SARC)                                | Don't know | 25        | 28       | 34       | 17       | 25        | 9       | 12        | 35          | 19          | 21          | 12          |
| Coordinator (Critto)                              | No         | 5         | 6        | 6        | 4        | 4         | 2       | 1         | 5           | 5           | 4           | 2           |
| Sexual Assault Victims'                           | Yes        | 69        | 65       | 60       | 79       | 76        | 85      | 82        | 59          | 74          | 76          | 85          |
| Advocate  | Don't know | 27        | 30       | 35       | 18       | 20        | 14      | 17        | 37          | 21          | 21          | 13          |
| Auvocate  | No         | 4         | 5        | 5        | 3        | 4         | 1       | 1         | 4           | 5           | 3           | 1           |
| Specific office with the authority to investigate | Yes        | 63        | 58       | 54       | 68       | 64        | 82      | 81        | 52          | 68          | 68          | 81          |
|   | Don't know | 30        | 33       | 37       | 24       | 31        | 15      | 17        | 42          | 23          | 25          | 14          |
| sexual harassment                                 | No         | 7         | 10       | 9        | 8        | 4         | 3       | 1         | 6           | 9           | 7           | 5           |

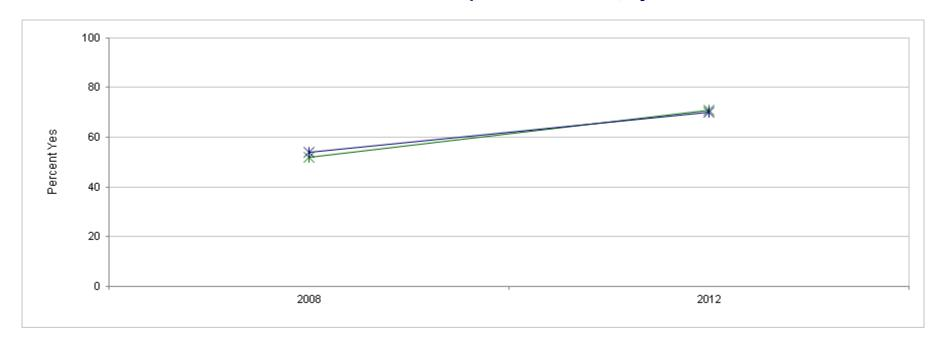
- Higher response of yes there is a Sexual Assault Response Coordinator (SARC) on their installation/ship led by ANG men, USAFR men, O4 O6 men, USNR men, E5 E9 men, and O1 O3 men; lower response led by USAR men, E1 E4 men, and ARNG men
- Higher response of don't know if there is a Sexual Assault Response Coordinator (SARC) on their installation/ship led by E1 E4 men, USAR men, and ARNG men; lower response led by ANG men, USAFR men, O4 O6 men, USNR men, E5 E9 men, and O1 O3 men
- Higher response of no there is not a Sexual Assault Response Coordinator (SARC) on their installation/ship led by ARNG men; lower response led by USAFR men, ANG men, and O4 O6 men
- Higher response of yes there is a Sexual Assault Victims' Advocate on their installation/ship led by O4 O6 men, ANG men, USAFR men, USNR men, USMCR men, O1 O3 men, and E5 E9 men; lower response led by E1 E4 men, USAR men, and ARNG men
- Higher response of don't know if there is a Sexual Assault Victims' Advocate on their installation/ship led by E1 E4 men, USAR men, and ARNG men; lower response led by O4 O6 men, ANG men, USAFR men, USNR men, USMCR men, E5 E9 men, and O1 O3 men
- Higher response of no there is not a Sexual Assault Victims' Advocate on their installation/ship led by ARNG men; lower response of led by ANG men, USAFR men, and O4 O6 men
- Higher response of yes there is a specific office with the authority to investigate sexual harassment on their installation/ship led by ANG men, USAFR men, 04
   O6 men, E5 E9 men, and O1 O3 men; lower response led by E1 E4 men, USAR men, and ARNG men
- Higher response of don't know if there is a specific office with the authority to investigate sexual harassment on their installation/ship led by E1 E4 men,
   USAR men, and ARNG men; lower response led by O4 O6 men, ANG men, USAFR men, E5 E9 men, USNR men, and O1 O3 men
- Higher response of no there is not a specific office with the authority to investigate sexual harassment on their installation/ship led by ARNG men and E5 E9 men; lower response led by USAFR men, ANG men, USMCR men, O4 O6 men, and E1 E4 men

Margins of error range from ±1% to ±9%



## Sexual Assault Response Coordinator (SARC) Available on Installation/Ship

**Percent of All Reserve Component Members, by Gender** 



| Most recent HIGHER than Most recent LOVVER than | 2008 | 2012 |
|---|------|------|
| * Total Women                                   | 52   | 71   |
| * Total Men                                     | 54   | 70   |

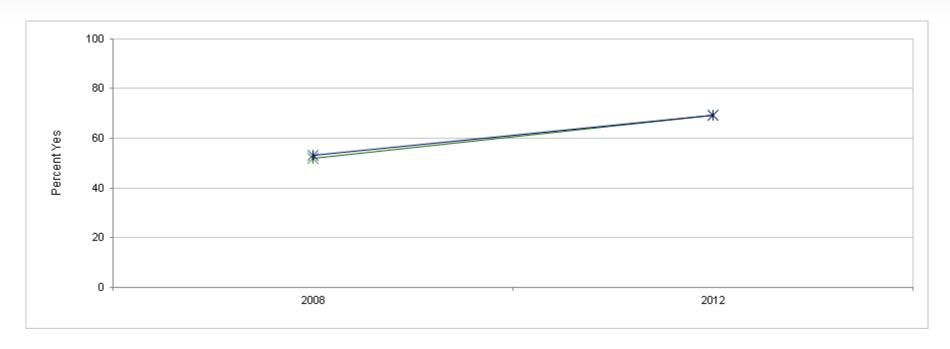
• For women and men, the 2012 percentages are significantly higher than 2008

WGRR 2012 Q102b



## Sexual Assault Victims' Advocate Available on Installation/Ship

Percent of All Reserve Component Members, by Gender



| Most recent HIGHER than Most recent LOVVER than | 2008 | 2012 |
|---|------|------|
| * Total Women                                   | 52   | 69   |
| * Total Men                                     | 53   | 69   |

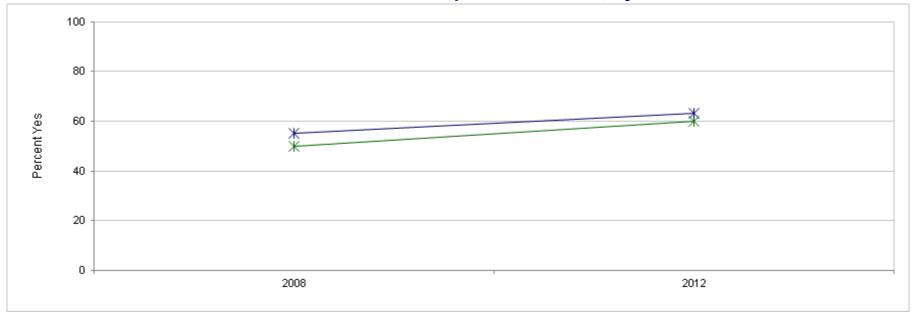
• For women and men, the 2012 percentages are significantly higher than 2008

WGRR 2012 Q102c



## Specific Office With the Authority To Investigate Sexual Harassment Available on Installation/Ship

Percent of All Reserve Component Members, by Gender

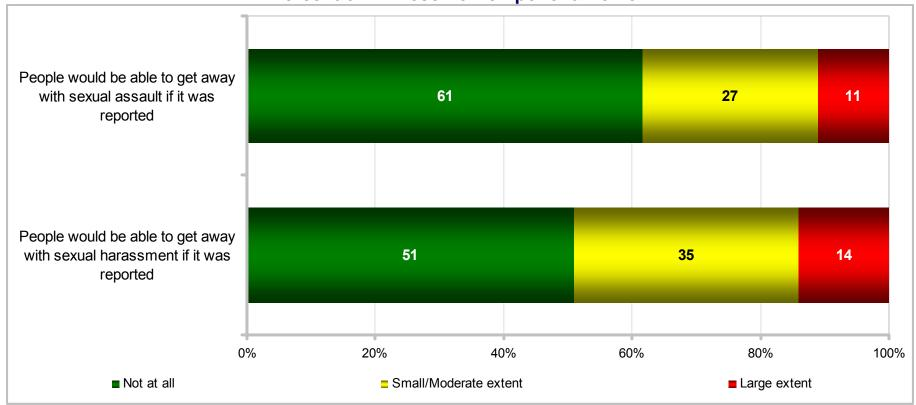


| Most recent HIGHER than Most recent LOWER than | 2008 | 2012 |
|--|------|------|
| * Total Women                                  | 50   | 60   |
| * Total Men                                    | 55   | 63   |

• For women and men, the 2012 percentages are significantly higher than 2008



## **Getting Away With Sexual Harassment/Sexual Assault** in Your Military Work Group

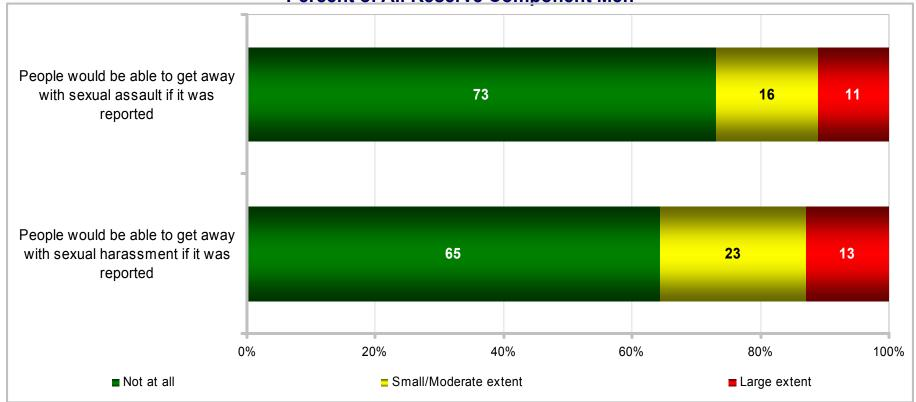


- 61% indicated people would not be able to get away with sexual assault if it was reported; 11% indicated to a large extent
- 51% indicated people would not be able to get away with sexual harassment if it was reported; 14% indicated to a large extent WGRR 2012 Q101d.e



## Getting Away With Sexual Harassment/Sexual Assault in Your Military Work Group





- 73% indicated people would not be able to get away with sexual assault if it was reported; 11% indicated to a large extent
- 65% indicated people would not be able to get away with sexual harassment if it was reported; 13% indicated to a large extent

WGRR 2012 Q101d,e

## Getting Away With Sexual Harassment/Sexual Assault in Your Military Work Group

| DoD Reserve MEY: Higher Response of          | of Not At All | Total Women | ARNG Women | USAR Women | USNR Women | USMCR Women | ANG Women | USAFR Women | E1 – E4 Women | E5 – E9 Women | O1 – O3 Women | 04 – 06 Women |
|--|---------------|-------------|------------|------------|------------|-------------|-----------|-------------|---------------|---------------|---------------|---------------|
| People would be able to get away with sexual | Not at all    | 61          | 59         | 61         | 68         | 55          | 60        | 66          | 61            | 61            | 61            | 67            |
| assault if it was reported                   | Large extent  | 11          | 11         | 12         | 11         | 9           | 12        | 8           | 12            | 11            | 10            | 9             |
| People would be able to get away with sexual | Not at all    | 51          | 47         | 53         | 60         | 45          | 49        | 56          | 53            | 51            | 45            | 48            |
| harassment if it was reported Large extent   |               | 14          | 15         | 15         | 13         | 13          | 15        | 11          | 14            | 15            | 14            | 14            |

- Higher response of people would be able to get away with sexual assault if it was reported not at all led by USNR women, O4 O6 women, and USAFR women
- Higher response of people would be able to get away with sexual harassment if it was reported not at all led by USNR women

## **Getting Away With Sexual Harassment/Sexual Assault** in Your Military Work Group

**Percent of All Reserve Component Men** 

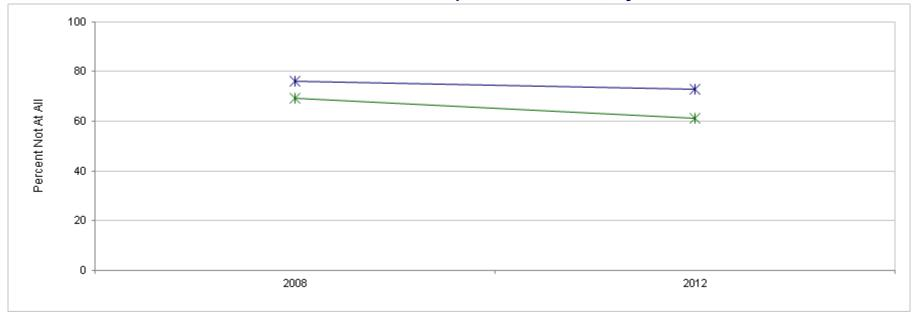
| DoD Reserve KEY: Higher Response of  | of Not At All | Total Men | ARNG Men | USAR Men | USNR Men | USMCR Men | ANG Men | USAFR Men | E1 – E4 Men | E5 – E9 Men | 01 – 03 Men | 04 – 06 Men |
|--|---------------|-----------|----------|----------|----------|-----------|---------|-----------|-------------|-------------|-------------|-------------|
| People would be able to get away with sexual   | Not at all    | 73        | 71       | 74       | 73       | 71        | 75      | 75        | 71          | 74          | 72          | 74          |
| assault if it was reported   | Large extent  | 11        | 12       | 11       | 14       | 11        | 10      | 8         | 12          | 11          | 12          | 11          |
| People would be able to get away with sexual harassment if it was reported  Not at all  Large extent |               | 65        | 63       | 64       | 66       | 66        | 67      | 67        | 64          | 66          | 61          | 64          |
|  |               | 13        | 14       | 13       | 15       | 12        | 12      | 9         | 13          | 12          | 14          | 12          |

There are no statistically significant differences for men by Reserve component or by paygrade



## People Would Not Be Able To Get Away With Sexual Assault if Reported in Your Military Work Group

Percent of All Reserve Component Members, by Gender

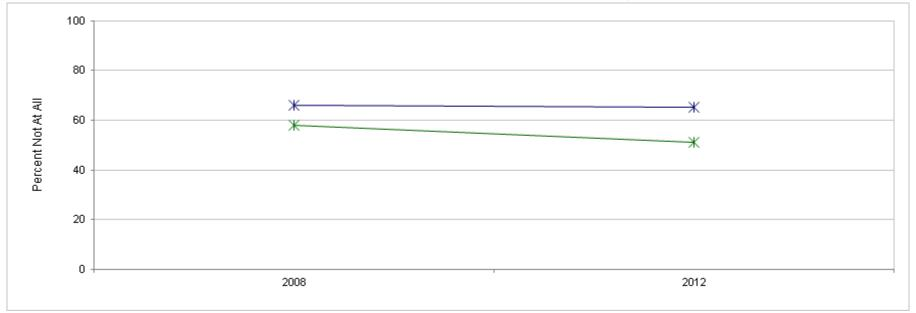


| Most recent HIGHER than Most recent LOVVER than | 2008 | 2012 |
|---|------|------|
| * Total Women                                   | 69   | 61   |
| * Total Men                                     | 76   | 73   |

For women and men, the 2012 percentages are significantly lower than 2008

## People Would Not Be Able To Get Away With Sexual Harassment if Reported in Your Military Work Group

Percent of All Reserve Component Members, by Gender

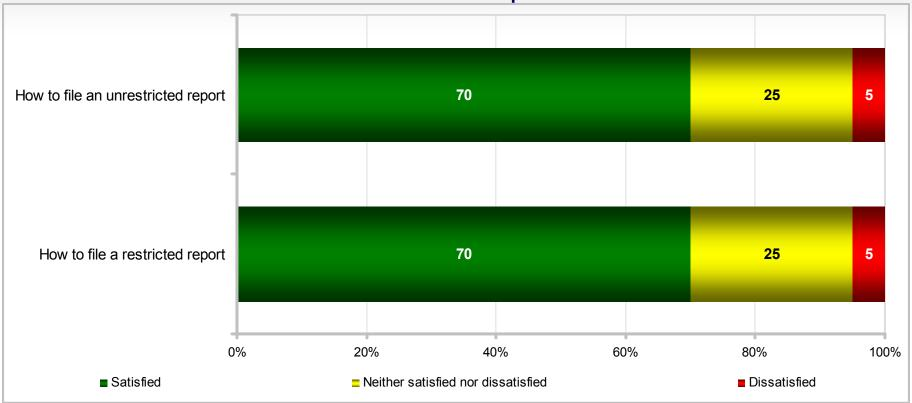


| Most recent HIGHER than Most recent LOVVER than | 2008 | 2012 |
|---|------|------|
| * Total Women                                   | 58   | 51   |
| * Total Men                                     | 66   | 65   |

• For women, the 2012 percentages are significantly lower than 2008; there are no statistically significant differences for men

WGRR 2012 Q101d

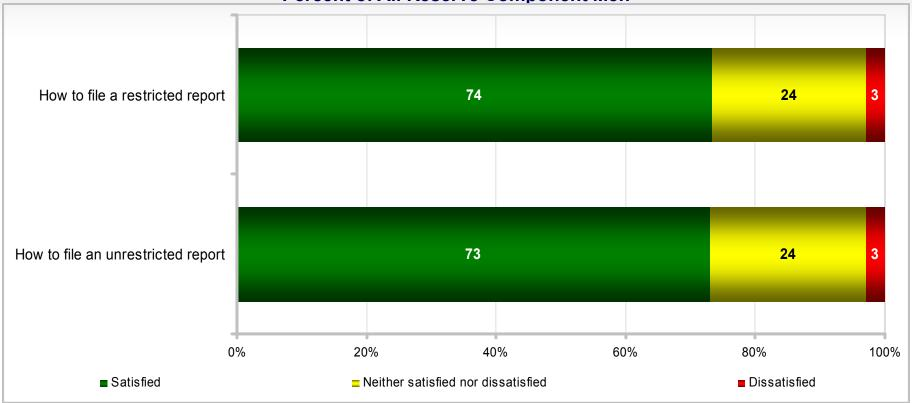
## **Satisfaction With Information on Reporting Options**



- 70% indicated they were satisfied with information on how to file an unrestricted report;
   5% indicated dissatisfied
- 70% indicated they were satisfied with information on how to file a restricted report; 5% indicated dissatisfied

## **Satisfaction With Information on Reporting Options**





- 74% indicated they were satisfied with information on how to file a restricted report; 3% indicated dissatisfied
- 73% indicated they were satisfied with information on how to file an unrestricted report;
   3% indicated dissatisfied

#### **Satisfaction With Information on Reporting Options**

**Percent of All Reserve Component Members** 

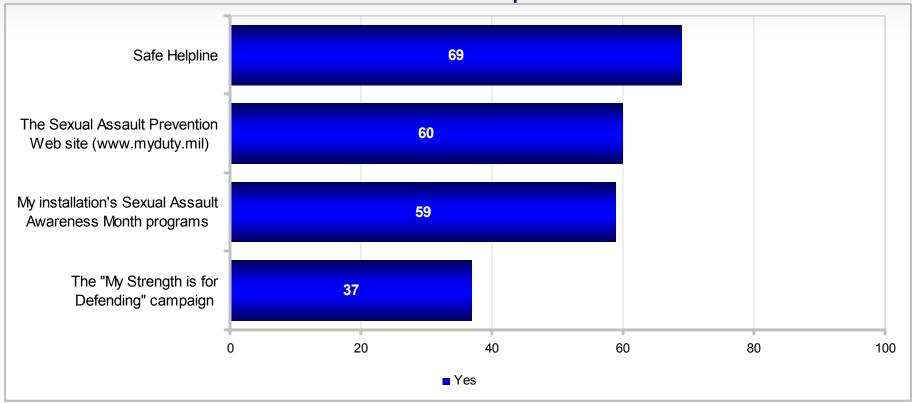
| DoD Reserve  KEY:  Higher Response of | of Satisfied<br>f Dissatisfied | Total Women | ARNG Women | USAR Women | USNR Women | USMCR Women | ANG Women   | USAFR Women | E1 – E4 Women | E5 – E9 Women | . 01 – 03 Women | 04 – 06 Women |
|---------------------------------------|--------------------------------|-------------|------------|------------|------------|-------------|-------------|-------------|---------------|---------------|-----------------|---------------|
| How to file an unrestricted report    | Satisfied<br>Dissatisfied      | 70<br>5     | 68         | 63         | 85         | 74          | <b>74</b> 3 | 76          | 68<br>5       | 71            | 71<br>5         | 73            |
| How to file a restricted              | Satisfied                      | 70          | 5<br>69    | 63         | 2<br>85    | 8<br>74     | 75          | 75          | 68            | 5<br>71       | 71              | 74            |
| report                                | Dissatisfied                   | 5           | 5          | 7          | 2          | 9           | 3           | 3           | 5             | 5             | 5               | 4             |
| DoD Reserve KEY: Higher Response of   | of Satisfied Dissatisfied      | Total Men   | ARNG Men   | USAR Men   | USNR Men   | USMCR Men   | ANG Men     | USAFR Men   | E1 – E4 Men   | E5 – E9 Men   | 01 – 03 Men     | 04 - 06 Men   |
| How to file an                        | Satisfied                      | 73          | 72         | 69         | 88         | 75          | 77          | 71          | 70            | 76            | 72              | 78            |
| unrestricted report                   | Dissatisfied                   | 3           | 3          | 3          | 0          | 3           | 2           | 1           | 3             | 2             | 4               | 2             |
| How to file a restricted              | Satisfied                      | 74          | 73         | 70         | 88         | 75          | 77          | 72          | 70            | 76            | 73              | 79            |
| report                                | Dissatisfied                   | 3           | 3          | 3          | 0          | 3           | 2           | 2           | 3             | 2             | 4               | 2             |

- Higher response of satisfied with how to file an unrestricted report led by USNR men, USNR women, O4 O6 men, ANG men, E5 - E9 men, USAFR women, and ANG women
- Higher response of dissatisfied with how to file an unrestricted report led by USAR women
- Higher response of satisfied with how to file a restricted report led by USNR men, USNR women, O4 O6 men, E5 E9 men, USAFR women, and ANG women
- Higher response of dissatisfied with how to file a restricted report led by USAR women

WGRR 2012 Q104

Margins of error range from ±1% to ±8%

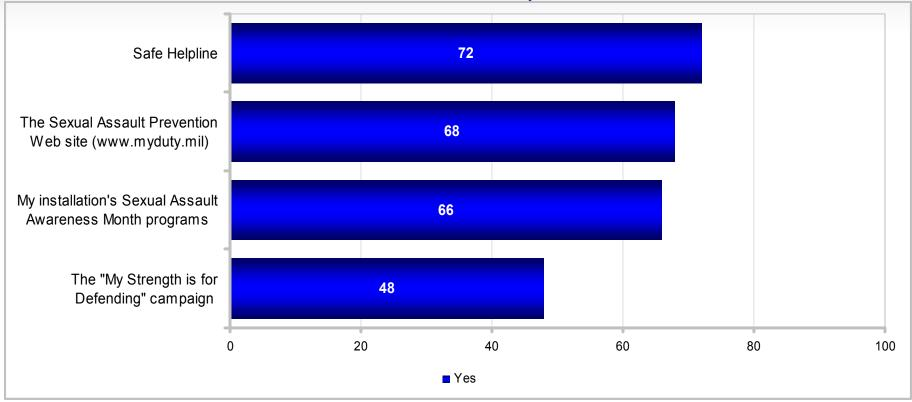
**Percent of All Reserve Component Women** 



- 69% are aware of the Safe Helpline
- 60% are aware of the Sexual Assault Prevention Web site (www.myduty.mil)
- 59% are aware of their installation's Sexual Assault Awareness Month programs
- 37% are aware of the "My Strength is for Defending" campaign



**Percent of All Reserve Component Men** 



- 72% are aware of the Safe Helpline
- 68% are aware of the Sexual Assault Prevention Web site (www.myduty.mil)
- 66% are aware of their installation's Sexual Assault Awareness Month programs
- 48% are aware of the "My Strength is for Defending" campaign



#### **Percent of All Reserve Component Women**

| DoD Reserve Women  KEY:  Higher Response of Yes  Lower Response of Yes | Total Women | ARNG Women | USAR Women | USNR Women | USMCR Women | ANG Women | USAFR Women | E1 – E4 Women | E5 – E9 Women | O1 – O3 Women | 04 – 06 Women |
|--|-------------|------------|------------|------------|-------------|-----------|-------------|---------------|---------------|---------------|---------------|
| Safe Helpline  | 69          | 69         | 65         | 82         | 77          | 71        | 64          | 73            | 68            | 62            | 57            |
| The Sexual Assault Prevention Web site (www.myduty.mil)                | 60          | 62         | 58         | 67         | 59          | 57        | 56          | 64            | 60            | 48            | 52            |
| My installation's Sexual Assault Awareness Month programs              | 59          | 58         | 52         | 76         | 59          | 67        | 63          | 58            | 61            | 52            | 60            |
| The "My Strength is for Defending" campaign                            | 37          | 40         | 35         | 43         | 37          | 34        | 30          | 41            | 36            | 25            | 26            |

- Higher response Safe Helpline led by USNR women, USMCR women, and E1 E4 women; lower response led by O4 O6 women, O1 O3 women, USAFR women, and USAR women
- Higher response the Sexual Assault Prevention Web site (www.myduty.mil) led by USNR women and E1 E4 women; lower response led by O1 O3 women and O4 O6 women
- Higher response *installation's Sexual Assault Awareness Month programs* led by USNR women, ANG women, and E5 E9 women; lower response led by USAR women and O1 O3 women
- Higher response the "My Strength is for Defending" campaign led by USNR women, E1 E4 women, and ARNG women; lower response led by O1 O3 women, O4 O6 women, and USAFR women



#### **Percent of All Reserve Component Men**

| DoD Reserve Men  KEY:  Higher Response of Yes  Lower Response of Yes | Total Men | ARNG Men | USAR Men | USNR Men | USMCR Men | ANG Men | USAFR Men | E1 – E4 Men | E5 – E9 Men | O1 – O3 Men | 04 – 06 Men |
|--|-----------|----------|----------|----------|-----------|---------|-----------|-------------|-------------|-------------|-------------|
| Safe Helpline  | 72        | 72       | 70       | 82       | 72        | 71      | 68        | 75          | 72          | 62          | 63          |
| The Sexual Assault Prevention Web site (www.myduty.mil)              | 68        | 70       | 67       | 76       | 65        | 65      | 56        | 71          | 69          | 58          | 57          |
| My installation's Sexual Assault Awareness<br>Month programs         | 66        | 63       | 62       | 81       | 67        | 73      | 66        | 67          | 67          | 59          | 62          |
| The "My Strength is for Defending" campaign                          | 48        | 50       | 49       | 53       | 47        | 41      | 37        | 54          | 47          | 39          | 31          |

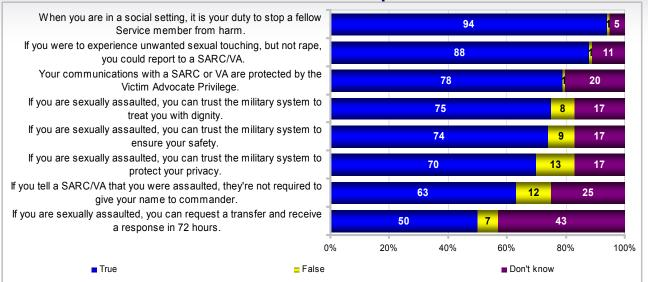
- Higher response Safe Helpline led by USNR men and E1 E4 men; lower response led by O1 O3 men and O4 O6 men
- Higher response the Sexual Assault Prevention Web site (www.myduty.mil) led by USNR men, E1 E4 men, and ARNG men; lower response led by USAFR men, O4 O6 men, and O1 O3 men
- Higher response installation's Sexual Assault Awareness Month programs led by USNR men and ANG men; lower response led by O1 O3 men, USAR men, and ARNG men
- Higher response the "My Strength is for Defending" campaign led by E1 E4 men, USNR men and ARNG men; lower response led by O4 – O6 men, USAFR men, O1 – O3 men, and ANG men

HUMAN RELATIONS SURVEYS



## Perceptions of Military Sexual Assault Prevention and Response System

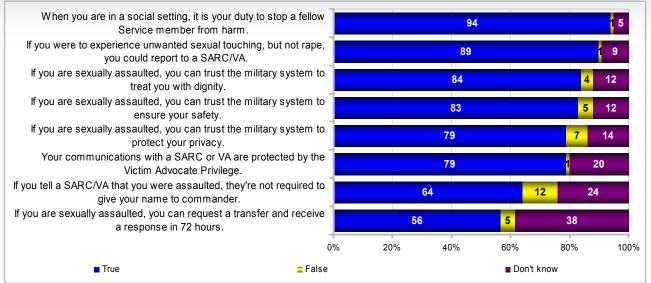
**Percent of All Reserve Component Women** 



- 94% indicated it is true that when they are in a social setting, it is their duty to stop a fellow Service member from harm; 1% indicated false; and 5% indicated don't know
- 88% indicated it is true that if they were to experience unwanted sexual touching, but not rape, they could report to a SARC/VA; 1% indicated false: and 11% indicated don't know
- 78% indicated it is true their communications with a SARC or VA are protected by the Victim Advocate Privilege; 1% indicated false; and 20% indicated don't know
- 75% indicated it is true if they are sexually assaulted, they can trust the military system to treat them with dignity; 8% indicated false; and 17% indicated don't know
- 74% indicated it is true if they are sexually assaulted, they can trust the military system to ensure their safety; 9% indicated false; and 17% indicated don't know
- 70% indicated it is true if they are sexually assaulted, they can trust the military system to protect their privacy; 13% indicated false; and 17% indicated don't know
- 63% indicated it is true that if they tell a SARC/VA that that they were assaulted, they're not required to give their name to commander; 12% indicated false: and 25% indicated don't know
- 50% indicated it is true if they are sexually assaulted, they can request a transfer and receive a response in 72 hours; 7% indicated false; and 43% indicated don't know WGRR 2012 Q112

## Perceptions of Military Sexual Assault Prevention and Response System

#### **Percent of All Reserve Component Men**



- 94% indicated it is true that when they are in a social setting, it is their duty to stop a fellow Service member from harm; 1% indicated false; and 5% indicated don't know
- 89% indicated it is true that if they were to experience unwanted sexual touching, but not rape, they could report to a SARC/VA; 1% indicated false; and 9% indicated don't know
- 84% indicated it is true if they are sexually assaulted, they can trust the military system to treat them with dignity; 4% indicated false; and 12% indicated don't know
- 83% indicated it is true if they are sexually assaulted, they can trust the military system to ensure their safety; 5% indicated false; and 12% indicated don't know
- 79% indicated it is true if they are sexually assaulted, they can trust the military system to protect their privacy; 7% indicated false; and 14% indicated don't know
- 79% indicated it is true their communications with a SARC or VA are protected by the Victim Advocate Privilege; 1% indicated false; and 20% indicated don't know
- 64% indicated it is true that if they tell a SARC/VA that that they were assaulted, they're not required to give their name to commander; 12% indicated false; and 24% indicated don't know
- 56% indicated it is true if they are sexually assaulted, they can request a transfer and receive a response in 72 hours; 5% indicated false; and 38% indicated don't know WGRR 2012 Q112



## Perceptions of Military Sexual Assault Prevention and Response System Percent of All Reserve Component Women

|   |            |             |            |            |            |             |           |             |               |               |               | •             |
|---|------------|-------------|------------|------------|------------|-------------|-----------|-------------|---------------|---------------|---------------|---------------|
| DoD Reserve \ KEY: Higher Resp                    | onse       | Total Women | ARNG Women | USAR Women | USNR Women | USMCR Women | ANG Women | USAFR Women | E1 – E4 Women | E5 – E9 Women | O1 – O3 Women | 04 – 06 Women |
| When you are in a social                          | True       | 94          | 95         | 93         | 94         | 90          | 95        | 95          | 91            | 96            | 98            | 98            |
| setting, it is your duty to stop a fellow Service | False      | 1           | 1          | 1          | 1          | 0           | 1         | 1           | 1             | 1             | 1             | 1             |
| member from harm.                                 | Don't know | 5           | 5          | 6          | 5          | 10          | 4         | 4           | 8             | 3             | 1             | 1             |
| If you were to experience unwanted sexual         | True       | 88          | 87         | 86         | 91         | 86          | 90        | 91          | 85            | 90            | 90            | 93            |
| touching, but not rape,                           | False      | 1           | 1          | 1          | 1          | 1           | 2         | 1           | 1             | 1             | 1             | 1             |
| you could report to a<br>SARC/VA.                 | Don't know | 11          | 12         | 13         | 8          | 13          | 8         | 7           | 14            | 9             | 8             | 6             |
| Your communications                               | True       | 78          | 79         | 77         | 84         | 76          | 78        | 76          | 76            | 79            | 80            | 83            |
| with a SARC or VA are<br>protected by the Victim  | False      | 1           | 1          | 1          | 1          | 1           | 2         | 2           | 1             | 1             | 1             | 2             |
| Advocate Privilege.                               | Don't know | 20          | 20         | 22         | 15         | 23          | 20        | 22          | 23            | 20            | 19            | 15            |
| If you are sexually                               | True       | 75          | 75         | 72         | 82         | 68          | 78        | 78          | 78            | 74            | 73            | 73            |
| assaulted, you can trust the military system to   | False      | 8           | 8          | 10         | 5          | 12          | 6         | 6           | 6             | 9             | 9             | 11            |
| treat you with dignity.                           | Don't know | 17          | 17         | 18         | 13         | 20          | 16        | 15          | 16            | 17            | 18            | 16            |

- Higher response of true when they are in a social setting, it is their duty to stop a fellow Service member from harm led by O1 O3 women, O4 O6 women, and E5 E9 women;
   lower response led by E1 E4 women
- Higher response of don't know when they are in a social setting, it is their duty to stop a fellow Service member from harm led by E1 E4 women; lower response led by O1 O3 women, O4 O6 women, and E5 E9 women
- Higher response of true if they were to experience unwanted sexual touching, but not rape, they could report to a SARC/VA led by O4 O6 women, USAFR women, and E5 E9 women; lower response led by E1 E4 women and USAR women
- Higher response of don't know if they were to experience unwanted sexual touching, but not rape, they could report to a SARC/VA led by E1 E4 women and USAR women; lower response led by O4 O6 women, USAFR women, ANG women, and E5 E9 women
- Higher response of true their communications with a SARC or VA are protected by the Victim Advocate Privilege led by USNR women and O4 O6 women
- Higher response of don't know their communications with a SARC or VA are protected by the Victim Advocate Privilege led by E1 E4 women; lower response led by USNR women and O4 – O6 women
- Higher response of true if they are sexually assaulted, they can trust the military system to treat them with dignity led by USNR women and E1 E4 women; lower response led by USAR women
- Higher response of false if they are sexually assaulted, they can trust the military system to treat them with dignity led by O4 O6 women and USAR women; lower response led by USNR women and E1 E4 women

Margins of error range from ±1% to ±9%



#### HUMAN RELATIONS SURVEYS

## Perceptions of Military Sexual Assault Prevention and Response System

#### **Percent of All Reserve Component Women**

| DoD Reserve V<br>KEY:<br>Higher Resp            | onse       | Total Women | ARNG Women | USAR Women | USNR Women | USMCR Women | ANG Women | USAFR Women | E1 – E4 Women | E5 – E9 Women | O1 - O3 Women | 04 – 06 Women |
|---|------------|-------------|------------|------------|------------|-------------|-----------|-------------|---------------|---------------|---------------|---------------|
| If you are sexually                             | True       | 74          | 75         | 71         | 80         | 70          | 77        | 76          | 77            | 73            | 72            | 69            |
| assaulted, you can trust the military system to | False      | 9           | 9          | 11         | 7          | 12          | 8         | 8           | 6             | 10            | 10            | 15            |
| ensure your safety.                             | Don't know | 17          | 16         | 19         | 13         | 18          | 15        | 16          | 16            | 17            | 18            | 16            |
| If you are sexually                             | True       | 70          | 71         | 68         | 75         | 61          | 70        | 69          | 74            | 68            | 65            | 62            |
| assaulted, you can trust the military system to | False      | 13          | 14         | 13         | 8          | 16          | 11        | 13          | 10            | 14            | 16            | 20            |
| protect your privacy.                           | Don't know | 17          | 16         | 18         | 17         | 23          | 19        | 18          | 16            | 18            | 19            | 18            |
| If you tell a SARC/VA that you were assaulted,  | True       | 63          | 63         | 58         | 68         | 65          | 70        | 69          | 58            | 65            | 68            | 74            |
| they're not required to give your name to       | False      | 12          | 12         | 14         | 13         | 11          | 9         | 8           | 13            | 12            | 10            | 9             |
| commander.                                      | Don't know | 25          | 26         | 28         | 19         | 24          | 21        | 23          | 29            | 23            | 22            | 17            |
| If you are sexually assaulted, you can          | True       | 50          | 53         | 52         | 57         | 42          | 43        | 44          | 53            | 49            | 48            | 43            |
| request a transfer and receive a response in 72 | False      | 7           | 6          | 7          | 6          | 12          | 7         | 6           | 5             | 8             | 6             | 10            |
| hours.  | Don't know | 43          | 41         | 41         | 36         | 46          | 51        | 50          | 41            | 44            | 46            | 47            |

- Higher response of true if they are sexually assaulted, they can trust the military system to ensure their safety led by USNR women and E1 E4 women; lower response led by 04 06 women and USAR women
- Higher response of false if they are sexually assaulted, they can trust the military system to ensure their safety led by O4 O6 women and E5 E9 women; lower response led by E1 E4 women
- Higher response of true if they are sexually assaulted, they can trust the military system to protect their privacy led by E1 E4 women; lower response led by O1 O3 women and O4 – O6 women
- Higher response of false if they are sexually assaulted, they can trust the military system to protect their privacy led by O4 O6 women; lower response led by USNR women and E1 E4 women
- Higher response of true if they tell a SARC/VA that that they were assaulted, they're not required to give their name to commander led by O4 O6 women, ANG women, USAFR women, O1 O3 women, and E5 E9 women; lower response led by USAR women and E1 E4 women
- Higher response of false if they tell a SARC/VA that that they were assaulted, they're not required to give their name to commander led by USAR women; lower response led by USAFR women
- Higher response of don't know if they tell a SARC/VA that that they were assaulted, they're not required to give their name to commander led by E1 E4 women and USAR women; lower response led by O4 – O6 women, USNR women, ANG women, and E5 – E9 women
- Higher response of true if they are sexually assaulted, they can request a transfer and receive a response in 72 hours led by USNR women and E1 E4 women; lower response
  led by ANG women, O4 –O6 women, and USAFR women
- Higher response of false if they are sexually assaulted, they can request a transfer and receive a response in 72 hours led by O4 O6 women; lower response led by E1 E4 women
- Higher response of don't know if they are sexually assaulted, they can request a transfer and receive a response in 72 hours led by ANG women and USAFR women; lower response led by USNR women

Margins of error range from ±1% to ±9%



## Perceptions of Military Sexual Assault Prevention and Response System

#### **Percent of All Reserve Component Men**

| DoD Reserve<br>KEY:<br>Higher Resp                | onse       | Total Men | ARNG Men | USAR Men | USNR Men | USMCR Men | ANG Men | USAFR Men | E1 – E4 Men | E5 – E9 Men | O1 – O3 Men | 04 – 06 Men |
|---|------------|-----------|----------|----------|----------|-----------|---------|-----------|-------------|-------------|-------------|-------------|
| When you are in a social                          | True       | 94        | 94       | 94       | 94       | 93        | 95      | 93        | 92          | 95          | 97          | 98          |
| setting, it is your duty to stop a fellow Service | False      | 1         | 1        | 1        | 1        | 0         | 1       | 1         | 1           | 1           | 0           | 1           |
| member from harm.                                 | Don't know | 5         | 5        | 5        | 5        | 7         | 3       | 6         | 7           | 4           | 3           | 2           |
| If you were to experience unwanted sexual         | True       | 89        | 88       | 88       | 93       | 88        | 91      | 90        | 86          | 91          | 92          | 93          |
| touching, but not rape,                           | False      | 1         | 1        | 2        | 1        | 2         | 1       | 1         | 2           | 1           | 2           | 1           |
| you could report to a SARC/VA.                    | Don't know | 9         | 10       | 10       | 6        | 10        | 7       | 9         | 13          | 8           | 5           | 6           |
| Your communications                               | True       | 79        | 78       | 78       | 83       | 82        | 80      | 77        | 76          | 80          | 80          | 83          |
| with a SARC or VA are protected by the Victim     | False      | 1         | 2        | 1        | 1        | 0         | 1       | 1         | 2           | 1           | 1           | 1           |
| Advocate Privilege.                               | Don't know | 20        | 20       | 21       | 16       | 18        | 19      | 21        | 22          | 19          | 18          | 15          |
| If you are sexually                               | True       | 84        | 84       | 83       | 87       | 85        | 86      | 82        | 84          | 83          | 86          | 88          |
| assaulted, you can trust the military system to   | False      | 4         | 4        | 4        | 4        | 5         | 4       | 3         | 3           | 5           | 4           | 3           |
| treat you with dignity.                           | Don't know | 12        | 12       | 13       | 9        | 10        | 10      | 15        | 13          | 12          | 10          | 8           |

- Higher response of true when they are in a social setting, it is their duty to stop a fellow Service member from harm led by O4 O6 men and O1 O3 men;
   lower response led by E1 E4 men
- Higher response of don't know when they are in a social setting, it is their duty to stop a fellow Service member from harm led by E1 E4 men; lower response led by O4 O6 men, ANG men, and O1 O3 men
- Higher response of true if they were to experience unwanted sexual touching, but not rape, they could report to a SARC/VA led by USNR men, O4 O6 men, O1 O3 men, and E5 E9 men; lower response led by E1 E4 men
- Higher response of don't know if they were to experience unwanted sexual touching, but not rape, they could report to a SARC/VA, led by E1 E4 men; lower response led by O1 O3 men, USNR men, O4 O6 men, and E5 E9 men
- Higher response of true their communications with a SARC or VA are protected by the Victim Advocate Privilege led by O4 O6 men; lower response led by E1 E4 men
- Higher response of don't know their communications with a SARC or VA are protected by the Victim Advocate Privilege, led E1 E4 men; lower response led
  O4 O6 men
- Higher response of true if they are sexually assaulted, they can trust the military system to treat them with dignity led by O4 O6 men
- Lower response of don't know if they are sexually assaulted, they can trust the military system to treat them with dignity led by O4 O6 men

HUMAN RELATIONS SURVEYS



## Perceptions of Military Sexual Assault Prevention and Response System

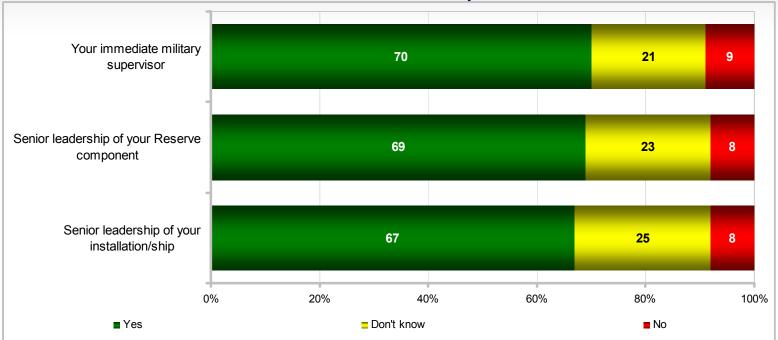
#### **Percent of All Reserve Component Men**

| DoD Reserve                                     | Men        |           |          |          |          |           |         |         |           |           |           |           |
|---|------------|-----------|----------|----------|----------|-----------|---------|---------|-----------|-----------|-----------|-----------|
| KEY:  |            |           |          |          |          |           |         |         |           |           |           |           |
| Higher Resp                                     | onse       |           | _        | _        | _        | en        |         | Men     | Men       | Men       | Men       | Men       |
|   |            | Total Men | ARNG Men | USAR Men | USNR Men | USMCR Men | ANG Men | USAFR M | E1 – E4 M | E5 – E9 M | 01 - 03 N | 04 - 06 N |
| If you are sexually                             | True       | 83        | 82       | 82       | 86       | 85        | 84      | 80      | 84        | 82        | 85        | 85        |
| assaulted, you can trust the military system to | False      | 5         | 5        | 4        | 6        | 4         | 4       | 4       | 3         | 6         | 5         | 5         |
| ensure your safety.                             | Don't know | 12        | 13       | 13       | 9        | 11        | 11      | 16      | 13        | 13        | 11        | 10        |
| If you are sexually                             | True       | 79        | 79       | 79       | 82       | 82        | 79      | 75      | 81        | 79        | 79        | 78        |
| assaulted, you can trust the military system to | False      | 7         | 7        | 6        | 8        | 5         | 7       | 7       | 6         | 8         | 8         | 9         |
| protect your privacy.                           | Don't know | 14        | 13       | 15       | 10       | 13        | 13      | 18      | 14        | 14        | 13        | 14        |
| If you tell a SARC/VA that you were assaulted,  | True       | 64        | 63       | 58       | 71       | 69        | 67      | 65      | 59        | 66        | 69        | 69        |
| they're not required to give your name to       | False      | 12        | 11       | 14       | 10       | 10        | 11      | 9       | 12        | 12        | 10        | 11        |
| commander.                                      | Don't know | 24        | 25       | 27       | 18       | 21        | 21      | 26      | 29        | 22        | 21        | 20        |
| If you are sexually assaulted, you can          | True       | 56        | 58       | 57       | 60       | 60        | 49      | 49      | 59        | 55        | 56        | 51        |
| request a transfer and receive a response in 72 | False      | 5         | 5        | 5        | 7        | 6         | 4       | 6       | 4         | 6         | 6         | 7         |
| hours.  | Don't know | 38        | 37       | 38       | 33       | 34        | 47      | 45      | 37        | 39        | 38        | 42        |

- Higher response of false if they are sexually assaulted, they can trust the military system to ensure their safety led by E5 E9 men; lower response led by E1 E4 men
- Lower response of don't know if they are sexually assaulted, they can trust the military system to ensure their safety led by USNR men
- Lower response of false if they are sexually assaulted, they can trust the military system to protect their privacy led by E1 E4 men
- Higher response of don't know if they are sexually assaulted, they can trust the military system to protect their privacy led by USAFR men; lower response led by USNR men
- Higher response of true if they tell a SARC/VA that that they were assaulted, they're not required to give their name to commander led by USNR men, O4 O6 men, O1 O3 men, and E5 - E9 men; lower response led by USAR men and E1 - E4 men
- Higher response of false if they tell a SARC/VA that that they were assaulted, they're not required to give their name to commander led by USAR men
- Higher response of don't know if they tell a SARC/VA that that they were assaulted, they're not required to give their name to commander led by E1 E4 men; lower response led by USNR men, O4 - O6 men, E5 - E9 men, and ANG men
- Higher response of true if they are sexually assaulted, they can request a transfer and receive a response in 72 hours led by E1 E4 men; lower response led by ANG men, USAFR men, O4 - O6 men
- Lower response of false if they are sexually assaulted, they can request a transfer and receive a response in 72 hours led by E1 E4 men
- Higher response of don't know if they are sexually assaulted, they can request a transfer and receive a response in 72 hours led by ANG men and USAFR men; lower response led by USNR men

WGRR 2012 Q112

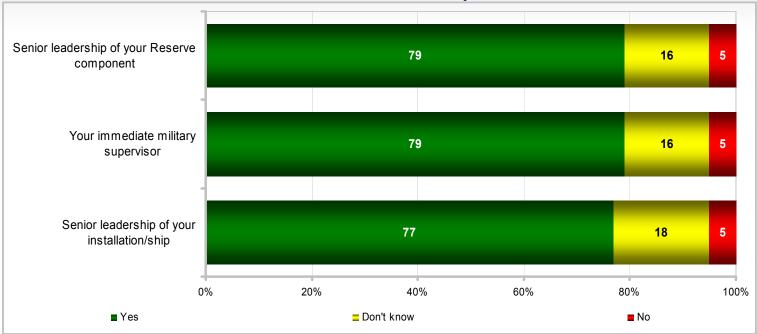
**Percent of All Reserve Component Women** 



- 70% indicated yes their immediate military supervisor makes honest and reasonable efforts to stop sexual harassment; 21% indicated don't know; and 9% indicated no
- 69% indicated yes their senior leadership of your Reserve component makes honest and reasonable efforts to stop sexual harassment; 23% indicated don't know; and 8% indicated no
- 67% indicated yes their senior leadership of their installation/ship makes honest and reasonable efforts to stop sexual harassment; 25% indicated don't know; and 8%

indicated no WGRR 2012 Q100

**Percent of All Reserve Component Men** 



- 79% indicated yes their senior leadership of your Reserve component makes honest and reasonable efforts to stop sexual harassment; 16% indicated don't know; and 5% indicated no
- 79% indicated ves their immediate military supervisor makes honest and reasonable efforts to stop sexual harassment; 16% indicated don't know; and 5% indicated no
- 77% indicated yes their senior leadership of their installation/ship makes honest and reasonable efforts to stop sexual harassment; 18% indicated don't know; and 5% indicated no

WGRR 2012 Q100

#### **Percent of All Reserve Component Women**

| DoD Reserve V  KEY:  Higher Resp            | onse       | Total Women | ARNG Women | USAR Women | USNR Women | USMCR Women | ANG Women | USAFR Women | E1 – E4 Women | E5 – E9 Women | O1 – O3 Women | 04 – 06 Women |
|---|------------|-------------|------------|------------|------------|-------------|-----------|-------------|---------------|---------------|---------------|---------------|
| Your immediate military                     | Yes        | 70          | 69         | 67         | 78         | 73          | 74        | 71          | 69            | 70            | 72            | 76            |
| supervisor                                  | Don't know | 21          | 19         | 23         | 18         | 16          | 18        | 23          | 21            | 21            | 19            | 17            |
| Super visor                                 | No         | 9           | 11         | 10         | 4          | 11          | 8         | 7           | 9             | 10            | 8             | 7             |
| Senior leadership of your                   | Yes        | 69          | 69         | 66         | 76         | 72          | 72        | 68          | 69            | 68            | 70            | 73            |
| Reserve component                           | Don't know | 23          | 21         | 25         | 19         | 18          | 21        | 26          | 23            | 23            | 22            | 20            |
| 1.0301 ve component                         | No         | 8           | 10         | 9          | 5          | 11          | 7         | 6           | 8             | 9             | 8             | 7             |
| Sonior loadorohin of wave                   | Yes        | 67          | 66         | 62         | 76         | 68          | 72        | 68          | 66            | 67            | 67            | 71            |
| Senior leadership of your installation/ship | Don't know | 25          | 24         | 30         | 21         | 23          | 21        | 26          | 26            | 25            | 26            | 21            |
| matanation/amp                              | No         | 8           | 9          | 9          | 4          | 9           | 7         | 6           | 8             | 9             | 6             | 7             |

- Higher response of yes immediate military supervisor led by USNR women, O4 O6 women, and ANG women; lower response led by USAR women
- Higher response of don't know immediate military supervisor led by USAR women
- Higher response of no immediate military supervisor led by ARNG women; lower response led by USNR women and USAFR women
- Higher response of yes senior leadership of your Reserve component led by USNR women; lower response led by USAR women
- Higher response of don't know senior leadership of your Reserve component led by USAR women
- Higher response of no senior leadership of your Reserve component led by ARNG women; lower response led by USNR women and USAFR women
- Higher response of yes senior leadership of their installation/ship led by USNR women, ANG women, and O4 O6 women; lower response led by USAR women
- Higher response of don't know senior leadership of their installation/ship led by USAR women; lower response led by ANG women
- Lower response of no senior leadership of their installation/ship led by USNR women



#### **Percent of All Reserve Component Men**

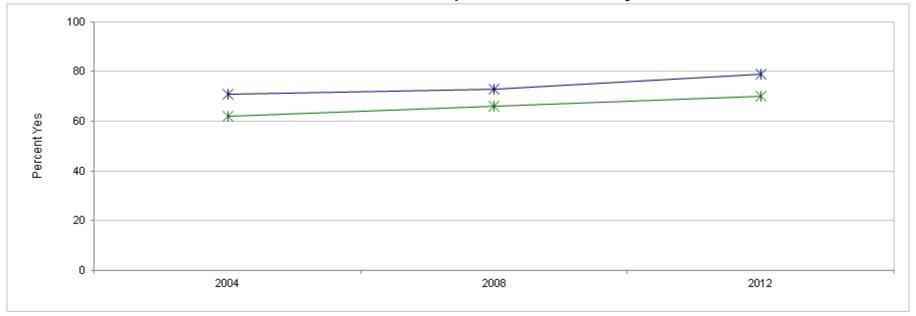
| DoD Reserve<br>KEY:<br>Higher Resp<br>Lower Resp | onse       | Total Men | ARNG Men | USAR Men | USNR Men | USMCR Men | ANG Men | USAFR Men | E1 – E4 Men | E5 – E9 Men | O1 – O3 Men | 04 - 06 Men |
|--|------------|-----------|----------|----------|----------|-----------|---------|-----------|-------------|-------------|-------------|-------------|
| Your immediate military                          | Yes        | 79        | 79       | 78       | 79       | 80        | 82      | 79        | 76          | 80          | 83          | 88          |
| supervisor                                       | Don't know | 16        | 15       | 17       | 15       | 16        | 14      | 18        | 19          | 15          | 12          | 10          |
| cupor rico.                                      | No         | 5         | 6        | 5        | 7        | 4         | 4       | 3         | 5           | 6           | 6           | 2           |
| Senior leadership of your                        | Yes        | 79        | 78       | 77       | 79       | 82        | 82      | 78        | 76          | 79          | 82          | 86          |
| Reserve component                                | Don't know | 16        | 16       | 18       | 14       | 15        | 14      | 19        | 19          | 15          | 12          | 11          |
| Reserve component                                | No         | 5         | 6        | 5        | 7        | 3         | 3       | 3         | 5           | 6           | 6           | 3           |
| Soniar landarahin of your                        | Yes        | 77        | 78       | 73       | 78       | 80        | 82      | 77        | 74          | 78          | 81          | 86          |
| Senior leadership of your installation/ship      | Don't know | 18        | 17       | 21       | 16       | 16        | 15      | 20        | 21          | 16          | 14          | 12          |
| matanation/amp                                   | No         | 5         | 5        | 5        | 7        | 3         | 3       | 3         | 5           | 5           | 5           | 2           |

- Higher response of yes immediate military supervisor led by O4 O6 men and ANG men; lower response led by E1 E4 men
- Higher response of don't know immediate military supervisor led by E1 E4 men; lower response led by O4 O6 men and O1 O3 men
- Lower response of no immediate military supervisor led by O4 O6 men and USAFR men
- Higher response of yes senior leadership of your Reserve component led by O4 O6 men and ANG men; lower response led by E1 E4 men
- Higher response of don't know senior leadership of your Reserve component led by E1 E4 men; lower response led by O4 O6 men and O1 O3 men
- Lower response of no senior leadership of your Reserve component led by ANG men, USAFR men, and O4 O6 men
- Higher response of yes senior leadership of their installation/ship led by O4 O6 men and ANG men; lower response led by USAR men and E1 – E4 men
- Higher response of don't know senior leadership of their installation/ship led by E1 E4 men and USAR men; lower response led by O4 O6 men, E5 E9 men, and ANG men
- Lower response of no senior leadership of their installation/ship led by O4 O6 men and USAFR men



# Your Immediate Military Supervisor Makes Honest and Reasonable Efforts To Stop Sexual Harassment

Percent of All Reserve Component Members, by Gender



| Most recent HIGHER than Most recent LOVVER than | 2004 | 2008 | 2012 |
|---|------|------|------|
| * Total Women                                   | 62   | 66   | 70   |
| * Total Men                                     | 71   | 73   | 79   |

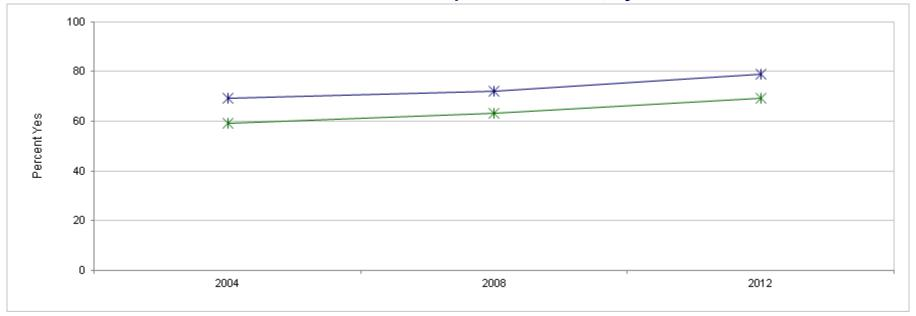
• For women, the 2012 percentage is significantly higher than 2004; for men, the 2012 percentage is significantly higher than 2008 and 2004

WGRR 2012 Q100c



## Senior Leadership of Your Reserve Component Makes Honest and Reasonable Efforts To Stop Sexual Harassment

Percent of All Reserve Component Members, by Gender

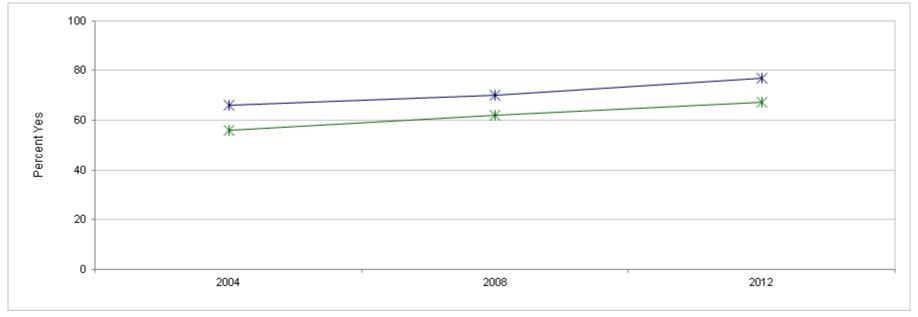


| Most recent HIGHER than Most recent LOVVER than | 2004 | 2008 | 2012 |
|---|------|------|------|
| * Total Women                                   | 59   | 63   | 69   |
| * Total Men                                     | 69   | 72   | 79   |

For women and men, the 2012 percentages are significantly higher than 2008 and 2004

# Senior Leadership of Your Installation/Ship Makes Honest and Reasonable Efforts To Stop Sexual Harassment

Percent of All Reserve Component Members, by Gender

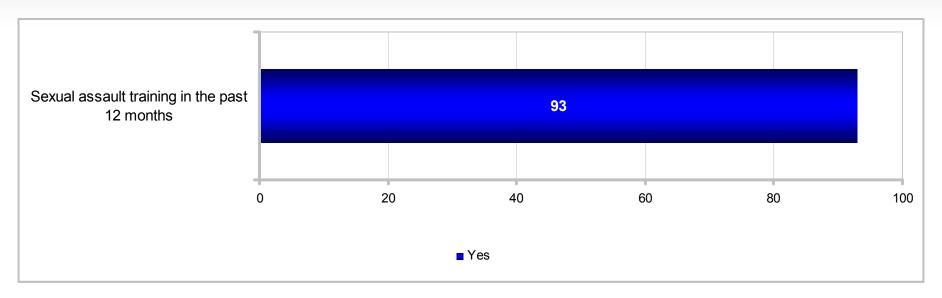




• For women and men, the 2012 percentages are significantly higher than 2008 and 2004

WGRR 2012 Q100b

**Percent of All Reserve Component Women** 

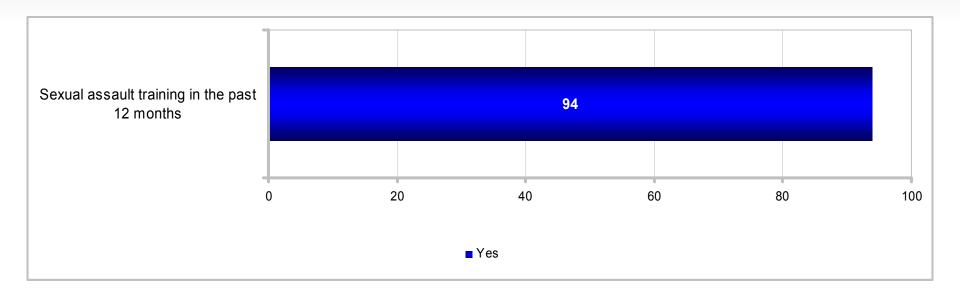


• 93% of women indicated they had sexual assault training in the past 12 months

WGRR 2012 Q108

### **Sexual Assault Training in the Past 12 Months**

**Percent of All Reserve Component Men** 



• 94% of men indicated they had sexual assault training in the past 12 months

WGRR 2012 Q108



## **Sexual Assault Training in the Past 12 Months**

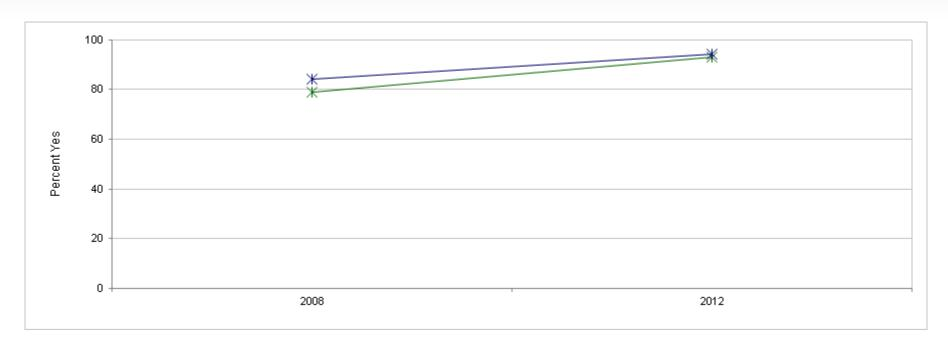
#### **Percent of All Reserve Component Members**

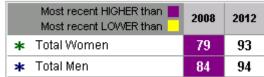
| DoD Reserve Women  KEY:  Higher Response of Yes  Lower Response of Yes  Sexual assault training in the past 12 | Total Women | ARNG Women | USAR Women | USNR Women | USMCR Women | ANG Women | USAFR Women | E1 – E4 Women | E5 – E9 Women | 01 – 03 Women | 04 – 06 Women |
|--|-------------|------------|------------|------------|-------------|-----------|-------------|---------------|---------------|---------------|---------------|
| months   | 93          | 93         | 89         | 98         | 93          | 96        | 93          | 92            | 94            | 92            | 90            |
| DoD Reserve Men  KEY:  Higher Response of Yes  Lower Response of Yes   | Total Men   | ARNG Men   | USAR Men   | USNR Men   | USMCR Men   | ANG Men   | USAFR Men   | E1 – E4 Men   | E5 – E9 Men   | 01 – 03 Men   | 04 - 06 Men   |
| Sexual assault training in the past 12 months  | 94          | 93         | 93         | 98         | 96          | 97        | 94          | 93            | 96            | 93            | 94            |

Higher response led by USNR men, USNR women, ANG men, ANG women, and E5 – E9 men; lower response led by USAR women and E1 – E4 men

## **Sexual Assault Training in the Past 12 Months**

Percent of All Reserve Component Members, by Gender



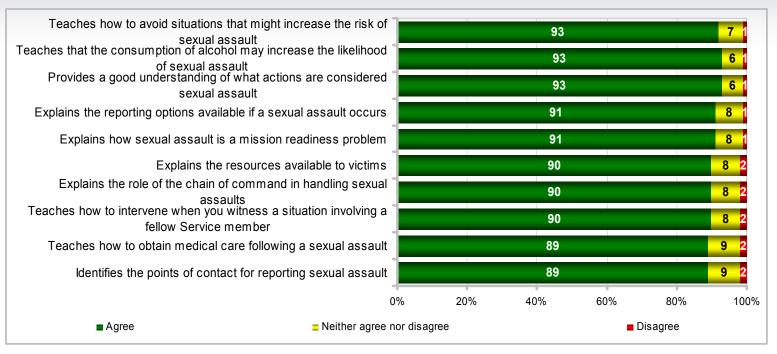


For women and men, the 2012 percentages are significantly higher than 2008

WGRR 2012 Q108



#### Percent of Reserve Component Women Who Had Sexual Assault Training in the Past 12 Months



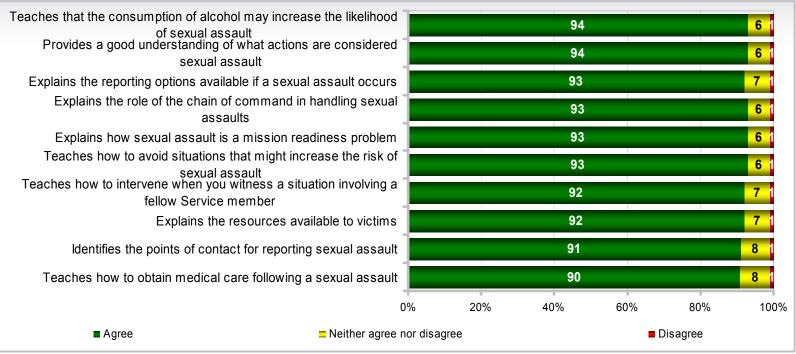
#### • Of the 93% of women who had sexual assault training in the past 12 months:

- 93% agree their training teaches how to avoid situations that might increase the risk of sexual assault; 1% disagree
- 93% agree their training teaches that the consumption of alcohol may increase the likelihood of sexual assault; 1% disagree
- 93% agree their training provides a good understanding of what actions are considered sexual assault; 1% disagree
- 91% agree their training explains the reporting options available if a sexual assault occurs; 1% disagree
- 91% agree their training explains how sexual assault is a mission readiness problem; 1% disagree
- 90% agree their training explains the resources available to victims; 2% disagree
- 90% agree their training explains the role of the chain of command in handling sexual assaults; 2% disagree
- 90% agree their training teaches how to intervene when they witness a situation involving a fellow Service member; 2% disagree
- 89% agree their training teaches how to obtain medical care following a sexual assault; 2% disagree
- 89% agree their training identifies the points of contact for reporting sexual assault; 2% disagree

Margins of error do not exceed ±1%



#### Percent of Reserve Component Men Who Had Sexual Assault Training in the Past 12 Months



#### Of the 94% of men who had sexual assault training in the past 12 months:

- 94% agree their training teaches that the consumption of alcohol may increase the likelihood of sexual assault; 1% disagree
- 94% agree their training provides a good understanding of what actions are considered sexual assault; 1% disagree
- 93% agree their training explains the reporting options available if a sexual assault occurs; 1% disagree
- 93% agree their training explains the role of the chain of command in handling sexual assaults; 1% disagree
- 93% agree their training explains how sexual assault is a mission readiness problem; 1% disagree
- 93% agree their training teaches how to avoid situations that might increase the risk of sexual assault; 1% disagree
- 92% agree their training teaches how to intervene when they witness a situation involving a fellow Service member; 1% disagree
- 92% agree their training explains the resources available to victims; 1% disagree
- 91% agree their training identifies the points of contact for reporting sexual assault; 1% disagree
- 90% agree their training teaches how to obtain medical care following a sexual assault; 1% disagree

Margins of error do not exceed ±1%

#### Percent of Reserve Component Women Who Had Sexual Assault Training in the Past 12 Months

| DoD Reserve<br>KEY:<br>Higher Respons<br>Higher Response            | e of Agree | Total Women | ARNG Women | USAR Women | USNR Women | USMCR Women | ANG Women | USAFR Women | E1 – E4 Women | E5 – E9 Women | O1 – O3 Women | 04 – 06 Women |
|---|------------|-------------|------------|------------|------------|-------------|-----------|-------------|---------------|---------------|---------------|---------------|
| Teaches how to avoid situations that might                          | Agree      | 93          | 92         | 91         | 95         | 92          | 95        | 93          | 92            | 93            | 92            | 95            |
| increase the risk of sexual assault                                 | Disagree   | 1           | 1          | 1          | 0          | 1           | 1         | 1           | 1             | 1             | 1             | 2             |
| Teaches that the consumption of alcohol may increase the            | Agree      | 93          | 93         | 92         | 95         | 93          | 95        | 93          | 92            | 93            | 94            | 96            |
| likelihood of sexual assault  | Disagree   | 1           | 0          | 1          | 0          | 1           | 0         | 0           | 0             | 1             | 1             | 1             |
| Provides a good understanding of what                               | Agree      | 93          | 93         | 92         | 94         | 93          | 96        | 93          | 93            | 93            | 94            | 95            |
| actions are considered sexual assault                               | Disagree   | 1           | 0          | 1          | 1          | 1           | 1         | 1           | 0             | 1             | 1             | 1             |
| Explains the reporting options available if a sexual assault occurs | Agree      | 91          | 90         | 88         | 94         | 93          | 94        | 93          | 90            | 91            | 91            | 94            |
|   | Disagree   | 1           | 1          | 2          | 0          | 1           | 1         | 1           | 1             | 1             | 2             | 2             |
| Explains how sexual assault is a mission                            | Agree      | 91          | 91         | 88         | 93         | 92          | 93        | 93          | 90            | 91            | 92            | 94            |
| readiness problem   | Disagree   | 1           | 1          | 2          | 1          | 0           | 1         | 1           | 1             | 1             | 2             | 2             |

- Higher response of agree teaches how to avoid situations that might increase the risk of sexual assault led by O4 O6 women and ANG women
- Higher response of agree teaches that the consumption of alcohol may increase the likelihood of sexual assault led by O4 O6
  women
- Higher response of agree provides a good understanding of what actions are considered sexual assault led by ANG women
- Higher response of agree explains the reporting options available if a sexual assault occurs led by USNR women, ANG women, and O4 O6 women

WGRR Ligher response of agree explains how sexual assault is a mission readiness problem led by O4 - O6 women and ANG women 1% to ±6%



#### Percent of Reserve Component Women Who Had Sexual Assault Training in the Past 12 Months

| DoD Reserve \ KEY: Higher Response             | e of Agree | Total Women | ARNG Women | USAR Women | USNR Women | USMCR Women | ANG Women | USAFR Women | E1 – E4 Women | E5 – E9 Women | O1 – O3 Women | 04 – 06 Women |
|--|------------|-------------|------------|------------|------------|-------------|-----------|-------------|---------------|---------------|---------------|---------------|
| Explains the resources available to victims    | Agree      | 90          | 89         | 86<br>3    | 94         | 91          | 93        | 91          | 89            | 90            | 89<br>3       | 91            |
| Explains the role of the                       | Disagree   | +           |            | -          |            | -           | -         |             |               |               | -             |               |
| chain of command in                            | Agree      | 90          | 90         | 88         | 94         | 92          | 91        | 91          | 90            | 91            | 89            | 91            |
| handling sexual assaults                       | Disagree   | 2           | 2          | 2          | 1          | 0           | 2         | 1           | 1             | 2             | 3             | 2             |
| Teaches how to intervene when you witness a    | Agree      | 90          | 90         | 86         | 94         | 91          | 95        | 93          | 89            | 91            | 91            | 93            |
| situation involving a fellow Service member    | Disagree   | 2           | 2          | 3          | 1          | 1           | 1         | 1           | 2             | 2             | 3             | 2             |
| Teaches how to obtain medical care following a | Agree      | 89          | 89         | 87         | 91         | 91          | 91        | 89          | 88            | 89            | 88            | 90            |
| sexual assault                                 | Disagree   | 2           | 2          | 2          | 1          | 1           | 2         | 1           | 2             | 2             | 3             | 3             |
| Identifies the points of                       | Agree      | 89          | 88         | 84         | 94         | 93          | 95        | 93          | 88            | 90            | 87            | 91            |
| contact for reporting sexual assault           | Disagree   | 2           | 2          | 3          | 1          | 1           | 1         | 0           | 2             | 2             | 3             | 2             |

- Higher response of agree explains the resources available to victims led by USNR women and ANG women
- Higher response of agree explains the role of the chain of command in handling sexual assaults led by USNR women
- Higher response of agree training teaches how to intervene when they witness a situation involving a fellow Service member led by ANG women and USNR women
- Higher response of agree identifies the points of contact for reporting sexual assault led by ANG women, USNR women, and USAFR women
- Higher response of disagree identifies the points of contact for reporting sexual assault led by USAR women

HUMAN RELATIONS SURVEYS



## **Aspects of Sexual Assault Training**

#### Percent of Reserve Component Men Who Had Sexual Assault Training in the Past 12 Months

| <u>DoD Reserv</u><br>KEY:<br>Higher Respons<br>Higher Response      | e of Agree | Total Men | ARNG Men | USAR Men | USNR Men | USMCR Men | ANG Men | USAFR Men | E1 – E4 Men | E5 – E9 Men | O1 – O3 Men | 04 – 06 Men |
|---|------------|-----------|----------|----------|----------|-----------|---------|-----------|-------------|-------------|-------------|-------------|
| Teaches how to avoid situations that might increase the risk of     | Agree      | 93        | 94       | 92       | 94       | 90        | 94      | 93        | 92          | 93          | 95          | 95          |
| sexual assault  | Disagree   | 1         | 1        | 1        | 1        | 1         | 0       | 0         | 1           | 1           | 1           | 1           |
| Teaches that the consumption of alcohol may increase the            | Agree      | 94        | 94       | 93       | 94       | 90        | 95      | 93        | 93          | 93          | 96          | 96          |
| likelihood of sexual assault  | Disagree   | 1         | 1        | 1        | 0        | 1         | 0       | 0         | 1           | 1           | 0           | 0           |
| Provides a good understanding of what                               | Agree      | 94        | 94       | 93       | 94       | 90        | 94      | 94        | 93          | 94          | 95          | 96          |
| actions are considered sexual assault                               | Disagree   | 1         | 1        | 1        | 0        | 1         | 0       | 0         | 1           | 1           | 1           | 0           |
| Explains the reporting options available if a sexual assault occurs | Agree      | 93        | 93       | 92       | 94       | 89        | 93      | 93        | 92          | 93          | 93          | 95          |
|   | Disagree   | 1         | 1        | 1        | 0        | 1         | 1       | 0         | 1           | 1           | 1           | 0           |
| Explains how sexual assault is a mission                            | Agree      | 93        | 93       | 92       | 93       | 89        | 94      | 94        | 92          | 93          | 94          | 96          |
| readiness problem   | Disagree   | 1         | 1        | 1        | 1        | 2         | 0       | 0         | 1           | 1           | 1           | 0           |

- Higher response of agree teaches that the consumption of alcohol may increase the likelihood of sexual assault led by O1 O3
  men and O4 O6 men
- Higher response of agree provides a good understanding of what actions are considered sexual assault led by O4 O6 men
- Higher response of agree explains the reporting options available if a sexual assault occurs led by O4 O6 men
- Higher response of agree explains how sexual assault is a mission readiness problem led by O4 O6 men



#### Percent of Reserve Component Men Who Had Sexual Assault Training in the Past 12 Months

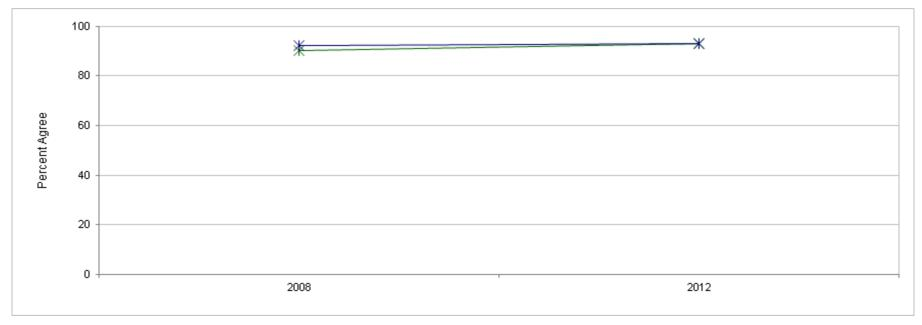
| DoD Reserve<br>KEY:<br>Higher Response<br>Higher Response o   | e of Agree | Total Men | ARNG Men | USAR Men | USNR Men | USMCR Men | ANG Men | USAFR Men | E1 – E4 Men | E5 – E9 Men | 01 – 03 Men | 04 – 06 Men |
|---|------------|-----------|----------|----------|----------|-----------|---------|-----------|-------------|-------------|-------------|-------------|
| Explains the resources available to victims                   | Agree      | 92        | 92       | 91       | 93       | 88        | 93      | 93        | 91          | 92          | 91          | 94          |
|   | Disagree   | 1         | 1        | 1        | 0        | 2         | 1       | 0         | 1           | 1           | 1           | 0           |
| Explains the role of the chain of command in                  | Agree      | 93        | 93       | 92       | 94       | 89        | 93      | 93        | 92          | 93          | 93          | 95          |
| handling sexual assaults                                      | Disagree   | 1         | 1        | 1        | 1        | 1         | 1       | 0         | 1           | 1           | 2           | 1           |
| Teaches how to intervene when you witness a                   | Agree      | 92        | 92       | 91       | 94       | 88        | 94      | 92        | 91          | 92          | 92          | 93          |
| situation involving a fellow Service member                   | Disagree   | 1         | 1        | 2        | 0        | 2         | 1       | 1         | 1           | 1           | 2           | 0           |
| Teaches how to obtain medical care following a sexual assault | Agree      | 90        | 91       | 89       | 93       | 88        | 91      | 91        | 90          | 90          | 90          | 92          |
|   | Disagree   | 1         | 2        | 1        | 0        | 1         | 1       | 0         | 1           | 1           | 2           | 1           |
| Identifies the points of contact for reporting                | Agree      | 91        | 91       | 89       | 92       | 89        | 94      | 93        | 90          | 91          | 91          | 93          |
| sexual assault  | Disagree   | 1         | 1        | 2        | 0        | 1         | 0       | 0         | 1           | 1           | 1           | 1           |

- Higher response of agree explains the role of the chain of command in handling sexual assaults led by O4 O6 men
- Higher response of agree training teaches how to intervene when they witness a situation involving a fellow Service member led by ANG men
- Higher response of agree teaches how to obtain medical care following a sexual assault led by USNR men
- Higher response of agree identifies the points of contact for reporting sexual assault led by ANG men



# Sexual Assault Training Teaches How To Avoid Situations That Might Increase the Risk of Sexual Assault

Percent of Reserve Component Members Who Had Sexual Assault Training in the Past 12 Months, by Gender



| Most recent HIGHER than Most recent LOVVER than | 2008 | 2012 |
|---|------|------|
| * Total Women                                   | 90   | 93   |
| * Total Men                                     | 92   | 93   |

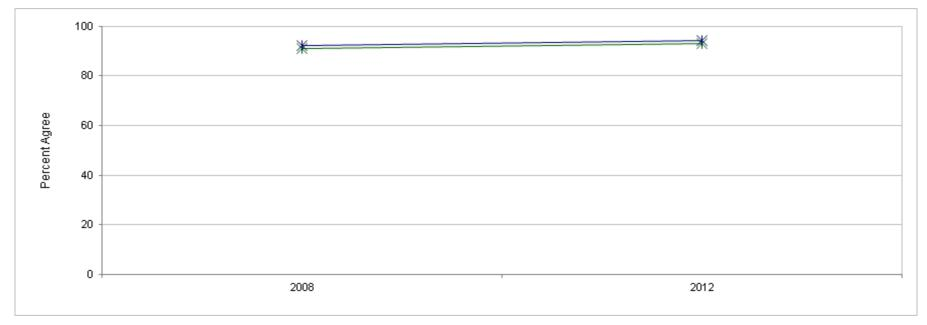
 There are no statistically significant differences for women or men between 2012 and 2008

WGRR 2012 Q109c



## Sexual Assault Training Provides a Good Understanding of What Actions Are Considered Sexual Assault

Percent of Reserve Component Members Who Had Sexual Assault Training in the Past 12 Months, by Gender



| Most recent HIGHER than Most recent LOVVER than | 2008 | 2012 |
|---|------|------|
| * Total Women                                   | 91   | 93   |
| * Total Men                                     | 92   | 94   |

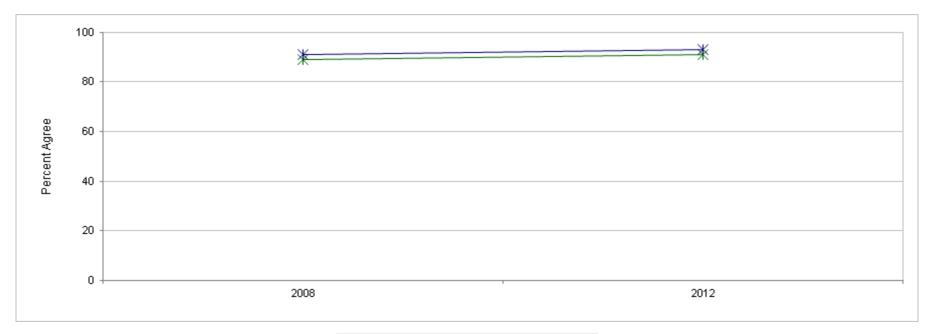
 There are no statistically significant differences for women or men between 2012 and 2008

WGRR 2012 Q109a



# Sexual Assault Training Explains the Reporting Options Available if a Sexual Assault Occurs

Percent of Reserve Component Members Who Had Sexual Assault Training in the Past 12 Months, by Gender



| Most recent HIGHER than Most recent LOWER than | 2008 | 2012 |
|--|------|------|
| * Total Women                                  | 89   | 91   |
| * Total Men                                    | 91   | 93   |

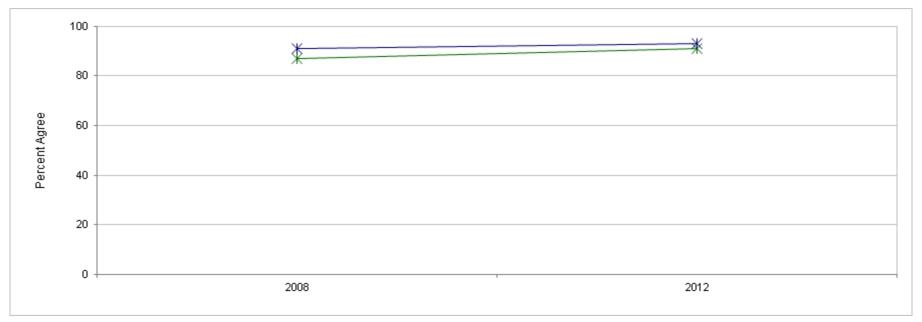
 There are no statistically significant differences for women or men between 2012 and 2008

WGRR 2012 Q109f



# Sexual Assault Training Explains How Sexual Assault is a Mission Readiness Problem

Percent of Reserve Component Members Who Had Sexual Assault Training in the Past 12 Months, by Gender



| Most recent HIGHER than Most recent LOVVER than | 2008 | 2012 |
|---|------|------|
| * Total Women                                   | 87   | 91   |
| * Total Men                                     | 91   | 93   |

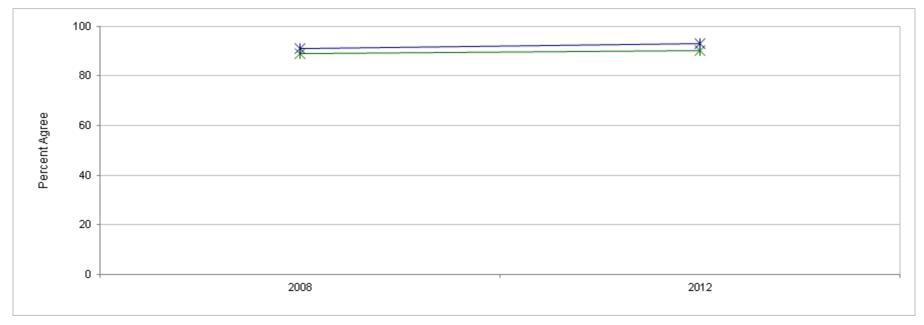
• For women, the 2012 percentage is significantly higher than 2008; there are no statistically significant differences for men

WGRR 2012 Q109h



## Sexual Assault Training Explains the Role of the Chain of Command in **Handling Sexual Assaults**

Percent of Reserve Component Members Who Had Sexual Assault Training in the Past 12 Months, by Gender



| Most recent HIGHER than Most recent LOVVER than | 2008 | 2012 |
|---|------|------|
| * Total Women                                   | 89   | 90   |
| * Total Men                                     | 91   | 93   |

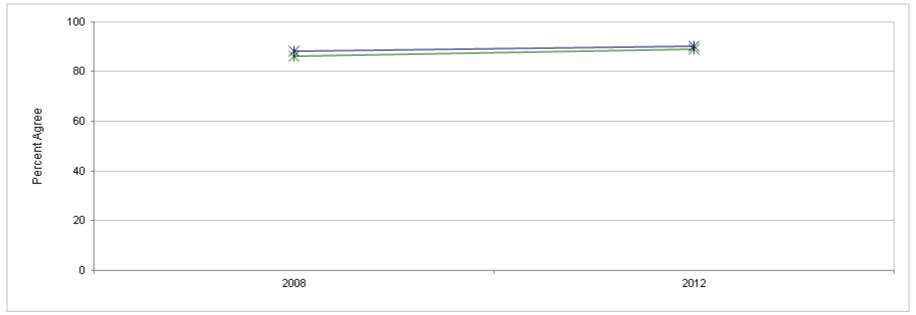
• There are no statistically significant differences for women or men between 2012 and 2008

WGRR 2012 Q109e



# Sexual Assault Training Teaches How To Obtain Medical Care Following a Sexual Assault

Percent of Reserve Component Members Who Had Sexual Assault Training in the Past 12 Months, by Gender

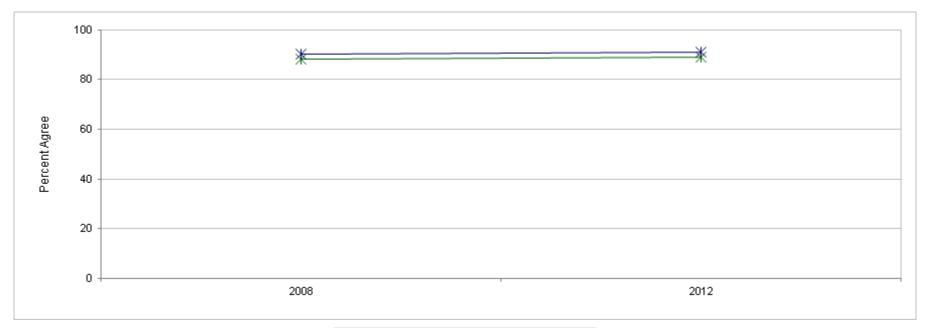


| Most recent HIGHER than Most recent LOVVER than | 2008 | 2012 |
|---|------|------|
| * Total Women                                   | 86   | 89   |
| * Total Men                                     | 88   | 90   |

• For men, the 2012 percentage is significantly higher than 2008; for women, there are no statistically significant differences

## Sexual Assault Training Identifies the Points of Contact for Reporting **Sexual Assault**

Percent of Reserve Component Members Who Had Sexual Assault Training in the Past 12 Months, by Gender



| Most recent HIGHER than Most recent LOVVER than | 2008 | 2012 |
|---|------|------|
| * Total Women                                   | 88   | 89   |
| * Total Men                                     | 90   | 91   |

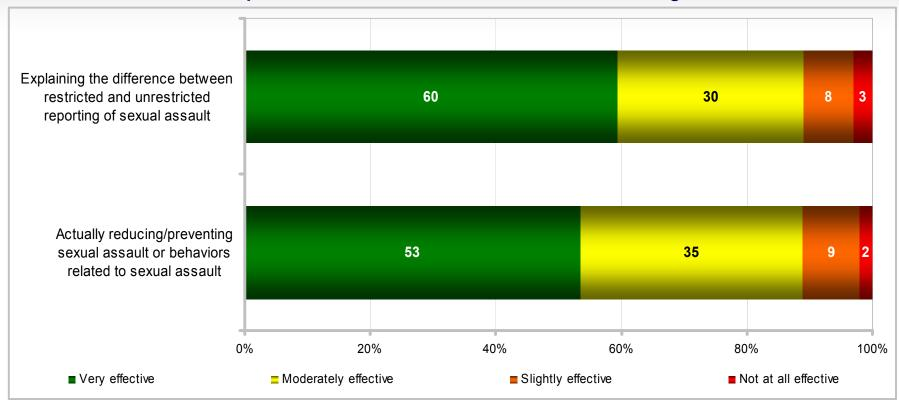
• There are no statistically significant differences for women or men between 2012 and 2008

WGRR 2012 Q109g



## **Effectiveness of Sexual Assault Training**

#### Percent of Reserve Component Women Who Had Sexual Assault Training in the Past 12 Months



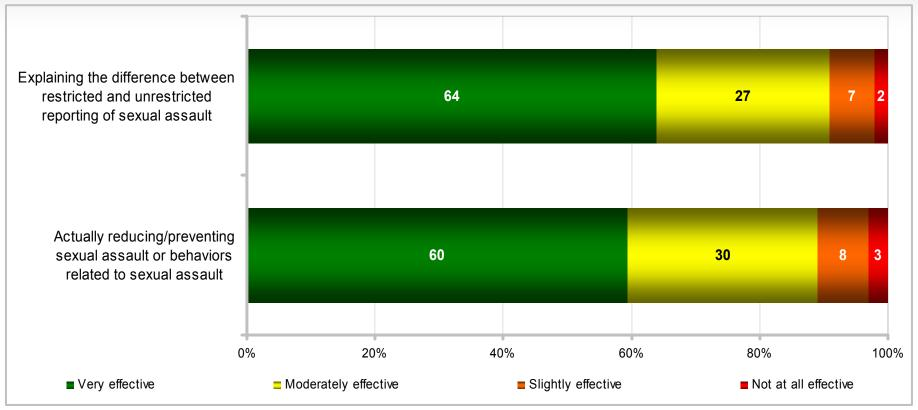
#### Of the 93% of women who had sexual assault training in the past 12 months:

- 60% indicated their training was very effective in explaining the difference between restricted and unrestricted reporting of sexual assault; 30% indicated moderately effective; 8% indicated slightly effective; and 3% indicated not at all effective
- 53% indicated their training was very effective in actually reducing/preventing sexual assault or behaviors related to sexual assault; 35% indicated moderately effective; 9% indicated slightly effective; and 2% indicated not at all effective



### **Effectiveness of Sexual Assault Training**

#### Percent of Reserve Component Men Who Had Sexual Assault Training in the Past 12 Months



#### Of the 94% of men who had sexual assault training in the past 12 months:

- 64% indicated their training was very effective in explaining the difference between restricted and unrestricted reporting of sexual assault; 27% indicated moderately effective; 7% indicated slightly effective; and 2% indicated not at all effective
- 60% indicated their training was very effective in actually reducing/preventing sexual assault or behaviors related to sexual assault; 30% indicated moderately effective; 8% indicated slightly effective; and 3% indicated not at all effective

HUMAN RELATIONS SURVEYS



#### **Effectiveness of Sexual Assault Training**

#### Percent of Reserve Component Women Who Had Sexual Assault Training in the Past 12 Months

| <u>DoD Reser</u><br>KE<br>Higher R | Y:<br>esponse        | men         | Women   | Women   | Women   | Women   |
|------------------------------------|----------------------|-------------|-------|-------|-------|-------|-------|-------|---------|---------|---------|---------|
| Lower R                            |                      | Total Women | ARNG  | USAR  | USNR  | USMCR | ANG   | USAFR | E1 – E4 | E5 – E9 | 01 - 03 | 04 - 06 |
| Explaining the difference between  | Very effective       | 60          | 58    | 58    | 69    | 60    | 61    | 62    | 63      | 59      | 56      | 54      |
| restricted and                     | Moderately effective | 30          | 31    | 30    | 25    | 32    | 30    | 30    | 28      | 31      | 31      | 36      |
| unrestricted reporting             | Slightly effective   | 8           | 8     | 8     | 5     | 6     | 7     | 7     | 7       | 8       | 9       | 8       |
| of sexual assault                  | Not at all effective | 3           | 3     | 4     | 1     | 2     | 2     | 1     | 3       | 3       | 3       | 2       |
| Actually reducing/                 | Very effective       | 53          | 52    | 54    | 58    | 52    | 53    | 53    | 58      | 52      | 45      | 46      |
| preventing sexual                  | Moderately effective | 35          | 36    | 34    | 32    | 38    | 35    | 37    | 33      | 36      | 38      | 39      |
| assault or behaviors 🕒             | Slightly effective   | 9           | 10    | 9     | 7     | 8     | 9     | 8     | 8       | 10      | 14      | 12      |
| assault                            | Not at all effective | 2           | 2     | 3     | 3     | 1     | 3     | 2     | 2       | 3       | 3       | 4       |

- Higher response of very effective explaining the difference between restricted and unrestricted reporting of sexual assault led by USNR women and E1 E4 women; lower response led by O4 O6 women
- Higher response of moderately effective explaining the difference between restricted and unrestricted reporting of sexual assault led by O4 O6
  women; lower response led by USNR women
- Lower response of slightly effective explaining the difference between restricted and unrestricted reporting of sexual assault led by USNR women
- Higher response of very effective actually reducing/preventing sexual assault or behaviors related to sexual assault led by E1 E4 women; lower response of led by O1 O3 women and O4 O6 women
- Higher response of slightly effective actually reducing/preventing sexual assault or behaviors related to sexual assault led by O1 O3 women;
   lower response led by E1 E4 women

#### Percent of Reserve Component Men Who Had Sexual Assault Training in the Past 12 Months

| <u>DoD Rese</u><br>KE<br>Higher R<br>Lower R | Y:<br>esponse        | Total Men | ARNG Men | USAR Men | USNR Men | USMCR Men | ANG Men | USAFR Men | E1 – E4 Men | E5 – E9 Men | O1 – O3 Men | 04 – 06 Men |
|--|----------------------|-----------|----------|----------|----------|-----------|---------|-----------|-------------|-------------|-------------|-------------|
| Explaining the                               | Very effective       | 64        | 63       | 63       | 72       | 68        | 62      | 63        | 69          | 62          | 59          | 55          |
| difference between restricted and            | Moderately effective | 27        | 27       | 27       | 24       | 24        | 31      | 28        | 24          | 29          | 30          | 33          |
| unrestricted reporting                       | Slightly effective   | 7         | 7        | 8        | 4        | 6         | 4       | 8         | 5           | 7           | 8           | 9           |
| of sexual assault                            | Not at all effective | 2         | 3        | 2        | 1        | 2         | 2       | 1         | 2           | 2           | 3           | 2           |
| Actually reducing/                           | Very effective       | 60        | 59       | 60       | 65       | 66        | 60      | 56        | 66          | 59          | 50          | 47          |
| preventing sexual assault or behaviors       | Moderately effective | 30        | 30       | 30       | 26       | 25        | 32      | 31        | 27          | 30          | 38          | 39          |
| related to sexual                            | Slightly effective   | 8         | 8        | 8        | 6        | 6         | 6       | 10        | 6           | 8           | 9           | 10          |
| assault                                      | Not at all effective | 3         | 3        | 3        | 2        | 2         | 2       | 3         | 2           | 3           | 3           | 3           |

- Higher response of very effective explaining the difference between restricted and unrestricted reporting of sexual assault led by USNR men and E1 E4 men; lower response led by O4 O6 men and E5 E9 men
- Higher response of moderately effective explaining the difference between restricted and unrestricted reporting of sexual assault led by O4 O6
  men and ANG men; lower response led E1 E4 men
- Higher response of slightly effective explaining the difference between restricted and unrestricted reporting of sexual assault led by O4 O6 men; lower response led by USNR men and ANG men
- Higher response of very effective actually reducing/preventing sexual assault or behaviors related to sexual assault led by E1 E4 men and USNR men; lower response led by O4 O6 men and O1 O3 men
- Higher response of moderately effective actually reducing/preventing sexual assault or behaviors related to sexual assault led by O4 O6 men and O1 O3 men; lower response led by E1 E4 men
- Higher response of slightly effective actually reducing/preventing sexual assault or behaviors related to sexual assault led by O4 O6 men; lower response led by ANG men and E1 E4 men

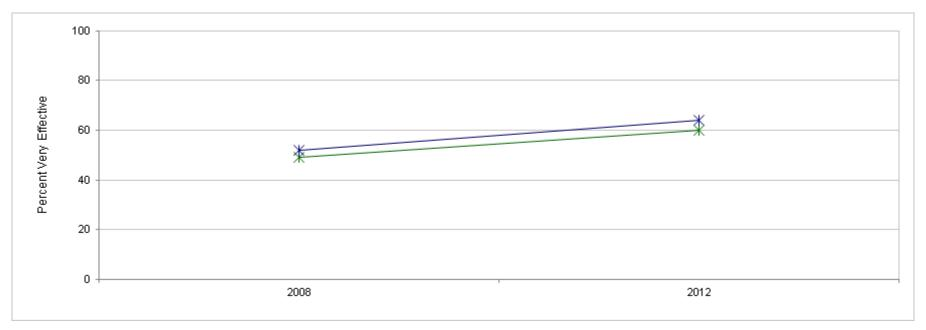
WGRR 2012 Q110

Margins of error range from ±1% to ±9%



## Sexual Assault Training Was Very Effective in Explaining the Difference Between Restricted and Unrestricted Reporting of Sexual Assault

Percent of Reserve Component Members Who Had Sexual Assault Training in the Past 12 Months, by Gender



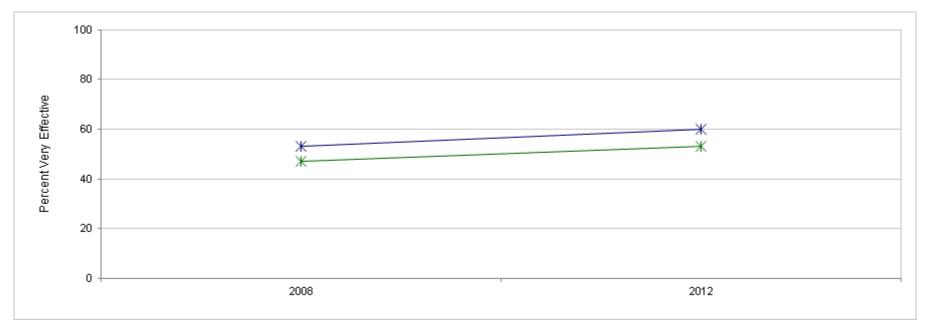
| Most recent HIGHER than Most recent LOWER than | 2008 | 2012 |
|--|------|------|
| * Total Women                                  | 49   | 60   |
| * Total Men                                    | 52   | 64   |

For women and men, the 2012 percentages are significantly higher than 2008



### Sexual Assault Training Was Very Effective in Reducing/Preventing Sexual Assault or Behaviors Related to Sexual Assault

Percent of Reserve Component Members Who Had Sexual Assault Training in the Past 12 Months, by Gender

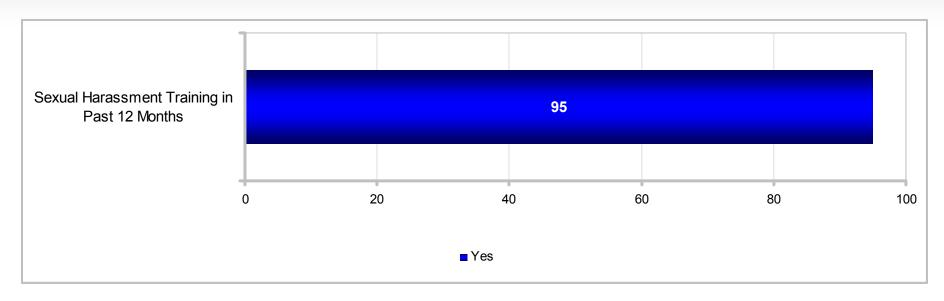


|   | Most recent HIGHER than Most recent LOWER than | 2008 | 2012 |
|---|--|------|------|
| * | Total Women                                    | 47   | 53   |
| * | Total Men                                      | 53   | 60   |

For women and men, the 2012 percentages are significantly higher than 2008

#### **Training on Sexual Harassment in Past 12 Months**

**Percent of All Reserve Component Women** 

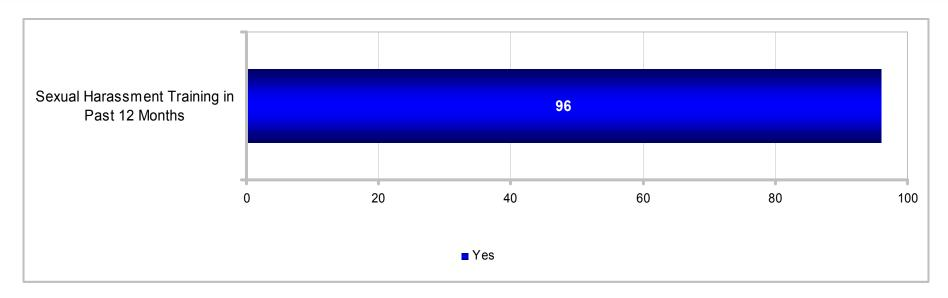


• 95% of women indicated they had sexual harassment training in the past 12 months

WGRR 2012 Q105

#### **Training on Sexual Harassment in Past 12 Months**

**Percent of All Reserve Component Men** 



• 96% of men indicated they had sexual harassment training in the past 12 months

WGRR 2012 Q105



#### **Training on Sexual Harassment in Past 12 Months**

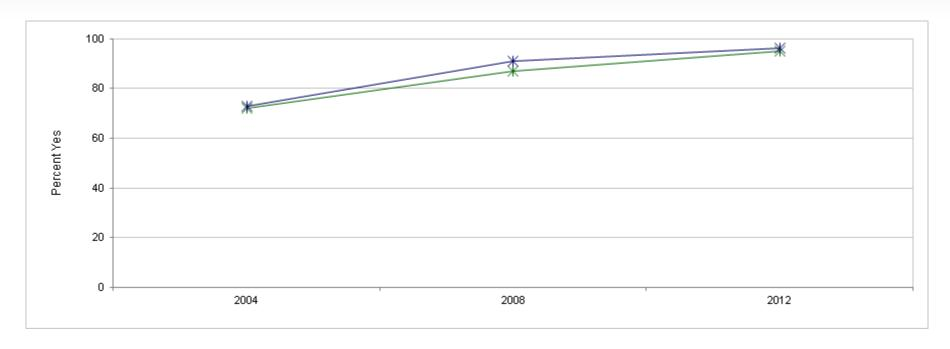
**Percent of All Reserve Component Members** 

| DoD Reserve Women  KEY:  Higher Response of Yes  Lower Response of Yes | Total Women | ARNG Women | USAR Women | USNR Women | USMCR Women | ANG Women | USAFR Women | E1 – E4 Women | E5 – E9 Women | 01 – 03 Women | 04 – 06 Women |
|--|-------------|------------|------------|------------|-------------|-----------|-------------|---------------|---------------|---------------|---------------|
| Sexual Harassment Training in Past 12 Months                           | 95          | 96         | 93         | 99         | 92          | 97        | 95          | 95            | 96            | 95            | 94            |
| DoD Reserve Men  KEY:  Higher Response of Yes  Lower Response of Yes   | Total Men   | ARNG Men   | USAR Men   | USNR Men   | USMCR Men   | ANG Men   | USAFR Men   | E1 – E4 Men   | E5 – E9 Men   | O1 – O3 Men   | 04 – 06 Men   |
| Sexual Harassment Training in Past 12 Months                           | 96          | 95         | 95         | 99         | 96          | 98        | 97          | 95            | 97            | 95            | 96            |

Higher response led by USNR men, USNR women, and ANG men; lower response led by USAR women

#### **Sexual Harassment Training in the Past 12 Months**

Percent of All Reserve Component Members, by Gender



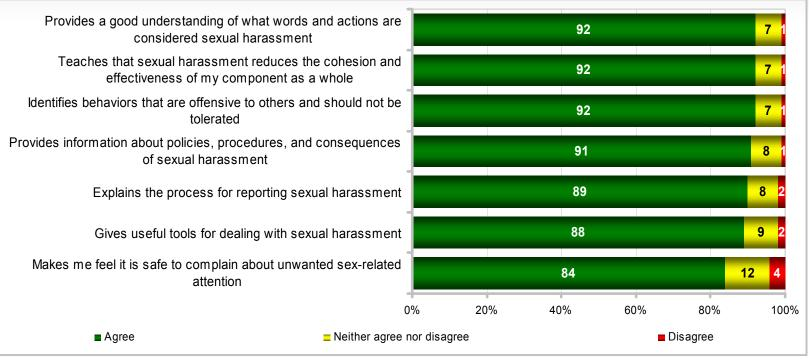
| Most recent HIGHER than Most recent LOVVER than | 2004 | 2008 | 2012 |
|---|------|------|------|
| * Total Women                                   | 72   | 87   | 95   |
| * Total Men                                     | 73   | 91   | 96   |

• For women and men, the 2012 percentages are significantly higher than 2008 and 2004

### Serving Those Who Serve Our Country

### **Aspects of Sexual Harassment Training**

#### Percent of Reserve Component Women Who Had Sexual Harassment Training in the Past 12 Months

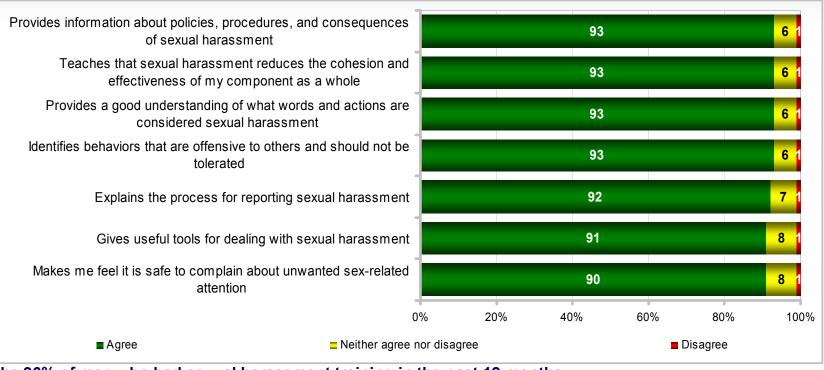


#### Of the 95% of women who had sexual harassment training in the past 12 months:

- 92% agree their training provides a good understanding of what words and actions are considered sexual harassment; 1% disagree
- 92% agree their training teaches that sexual harassment reduces the cohesion and effectiveness of their component as a whole; 1% disagree
- 92% agree their training identifies behaviors that are offensive to others and should not be tolerated; 1% disagree
- 91% agree their training provides information about policies, procedures, and consequences of sexual harassment; 1% disagree
- 89% agree their training explains the process for reporting sexual harassment; 2% disagree
- 88% agree their training gives useful tools for dealing with sexual harassment; 2% disagree
- 84% agree their training makes them feel it is safe to complain about unwanted sex-related attention; 4% disagree

WGRR 2012 Q106 Margins of error range from ±1% to ±2%

#### Percent of Reserve Component Men Who Had Sexual Harassment Training in the Past 12 Months



#### • Of the 96% of men who had sexual harassment training in the past 12 months:

- 93% agree their training provides information about policies, procedures, and consequences of sexual harassment; 1% disagree
- 93% agree their training teaches that sexual harassment reduces the cohesion and effectiveness of their component as a whole; 1% disagree
- 93% agree their training provides a good understanding of what words and actions are considered sexual harassment; 1% disagree
- 93% agree their training identifies behaviors that are offensive to others and should not be tolerated; 1% disagree
- 92% agree their training explains the process for reporting sexual harassment; 1% disagree
- 91% agree their training gives useful tools for dealing with sexual harassment; 1% disagree
- 90% agree their training makes them feel it is safe to complain about unwanted sex-related attention; 1% disagree

WGRR 2012 Q106 Margins of error do not exceed ±1%

Percent of Reserve Component Women Who Had Sexual Harassment Training in the Past 12 Months

| DoD Reserve<br>KEY:<br>Higher Respons<br>Higher Response          | e of Agree | Total Women | ARNG Women | USAR Women | USNR Women | USMCR Women | ANG Women | USAFR Women | E1 – E4 Women | E5 – E9 Women | O1 – O3 Women | 04 – 06 Women |
|---|------------|-------------|------------|------------|------------|-------------|-----------|-------------|---------------|---------------|---------------|---------------|
| Provides a good<br>understanding of what<br>words and actions are | Agree      | 92          | 91         | 91         | 93         | 90          | 94        | 91          | 91            | 92            | 92            | 94            |
| considered sexual harassment                                      | Disagree   | 1           | 1          | 1          | 1          | 2           | 1         | 1           | 1             | 1             | 2             | 1             |
| Teaches that sexual harassment reduces the cohesion and           | Agree      | 92          | 92         | 91         | 93         | 89          | 95        | 92          | 91            | 92            | 93            | 95            |
| effectiveness of my component as a whole                          | Disagree   | 1           | 1          | 2          | 1          | 1           | 1         | 1           | 1             | 1             | 1             | 1             |
| Identifies behaviors that are offensive to others                 | Agree      | 92          | 91         | 92         | 94         | 88          | 94        | 91          | 92            | 92            | 92            | 94            |
| and should not be tolerated                                       | Disagree   | 1           | 1          | 1          | 0          | 2           | 1         | 1           | 1             | 1             | 2             | 1             |
| Provides information about policies, procedures, and              | Agree      | 91          | 90         | 90         | 94         | 90          | 93        | 92          | 90            | 91            | 91            | 94            |
| consequences of sexual harassment                                 | Disagree   | 1           | 1          | 2          | 1          | 1           | 2         | 1           | 1             | 1             | 1             | 2             |

- Higher response of agree provides a good understanding of what words and actions are considered sexual harassment led by ANG women
- Higher response of agree teaches that sexual harassment reduces the cohesion and effectiveness of my component as a whole led by ANG women and O4 - O6 women
- Higher response of agree identifies behaviors that are offensive to others and should not be tolerated led by O4 O6 women and ANG women
- Higher response of agree provides information about policies, procedures, and consequences of sexual harassment led by O4 O6 women

WGRR 2012 Q106

Margins of error range from ±1% to ±7%



Percent of Reserve Component Women Who Had Sexual Harassment Training in the Past 12 Months

| DoD Reserve V<br>KEY:<br>Higher Response<br>Higher Response o | of Agree | Total Women | ARNG Women | USAR Women | USNR Women | USMCR Women | ANG Women | USAFR Women | E1 – E4 Women | E5 – E9 Women | 01 – 03 Women | 04 – 06 Women |
|---|----------|-------------|------------|------------|------------|-------------|-----------|-------------|---------------|---------------|---------------|---------------|
| Explains the process for reporting sexual                     | Agree    | 89          | 88         | 88         | 93         | 89          | 93        | 91          | 88            | 90            | 90            | 93            |
| harassment  | Disagree | 2           | 3          | 3          | 1          | 1           | 2         | 1           | 2             | 2             | 3             | 2             |
| Gives useful tools for  | Agree    | 88          | 87         | 88         | 91         | 88          | 91        | 89          | 88            | 89            | 87            | 89            |
| dealing with sexual harassment Disagree                       |          | 2           | 3          | 2          | 2          | 1           | 2         | 1           | 2             | 2             | 3             | 3             |
| Makes me feel it is safe to                                   | Agree    | 84          | 82         | 82         | 89         | 84          | 87        | 87          | 84            | 84            | 83            | 86            |
| complain about unwanted Disagree                              |          | 4           | 5          | 5          | 2          | 3           | 3         | 2           | 4             | 4             | 5             | 3             |

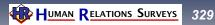
- Higher response of agree explains the process for reporting sexual harassment led by ANG women, O4 O6 women, and USNR women
- Higher response of agree gives useful tools for dealing with sexual harassment led by ANG women
- Higher response of agree makes them feel it is safe to complain about unwanted sex-related attention led by USNR women, USAFR women, and ANG women

#### Percent of Reserve Component Men Who Had Sexual Harassment Training in the Past 12 Months

| DoD Reserv<br>KEY:<br>Higher Respons<br>Higher Response                                | e of Agree | Total Men | ARNG Men | USAR Men | USNR Men | USMCR Men | ANG Men | USAFR Men | E1 – E4 Men | E5 – E9 Men | O1 – O3 Men | 04 – 06 Men |
|--|------------|-----------|----------|----------|----------|-----------|---------|-----------|-------------|-------------|-------------|-------------|
| Provides a good<br>understanding of what<br>words and actions are<br>considered sexual | Agree      | 93        | 94       | 93       | 95       | 92        | 94      | 92        | 93          | 93          | 94          | 94          |
| harassment   | Disagree   | 1         | 1        | 1        | 1        | 1         | 1       | U         | 1           | 1           | 1           | 1           |
| Teaches that sexual harassment reduces the cohesion and                                | Agree      | 93        | 93       | 93       | 95       | 90        | 94      | 92        | 93          | 93          | 95          | 95          |
| effectiveness of my component as a whole   | Disagree   | 1         | 1        | 1        | 0        | 2         | 1       | 1         | 1           | 1           | 1           | 1           |
| Identifies behaviors that are offensive to others                                      | Agree      | 93        | 93       | 93       | 95       | 91        | 94      | 93        | 93          | 93          | 96          | 95          |
| and should not be tolerated  | Disagree   | 1         | 1        | 1        | 0        | 1         | 1       | 0         | 1           | 1           | 0           | 1           |
| Provides information about policies, procedures, and                                   | Agree      | 93        | 93       | 92       | 95       | 90        | 94      | 92        | 92          | 93          | 94          | 96          |
| consequences of sexual harassment  | Disagree   | 1         | 1        | 1        | 1        | 1         | 0       | 0         | 1           | 1           | 1           | 0           |

- Higher response of agree teaches that sexual harassment reduces the cohesion and effectiveness of my component as a whole led by O4 - O6 men
- Higher response of agree identifies behaviors that are offensive to others and should not be tolerated led by O1 O3 men
- Higher response of agree provides information about policies, procedures, and consequences of sexual harassment led by O4 O6 men

WGRR 2012 Q106



#### Percent of Reserve Component Men Who Had Sexual Harassment Training in the Past 12 Months

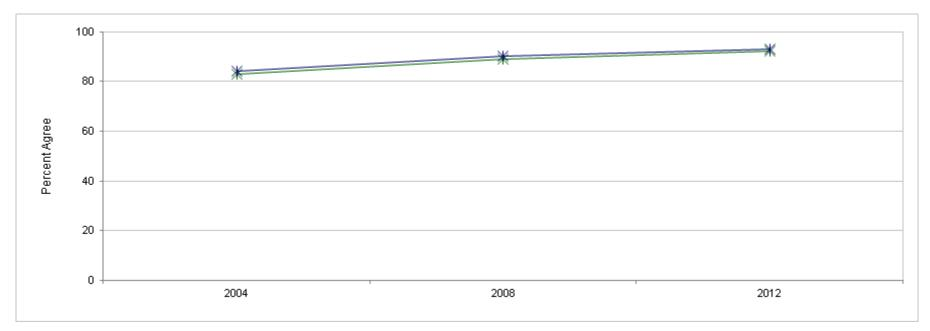
| DoD Reserve<br>KEY:<br>Higher Response<br>Higher Response o               | of Agree | Total Men | ARNG Men | USAR Men | USNR Men | USMCR Men | ANG Men | USAFR Men | E1 – E4 Men | E5 – E9 Men | 01 – 03 Men | 04 – 06 Men |
|---|----------|-----------|----------|----------|----------|-----------|---------|-----------|-------------|-------------|-------------|-------------|
| Explains the process for reporting sexual                                 | Agree    | 92        | 92       | 91       | 94       | 89        | 93      | 92        | 91          | 92          | 92          | 94          |
| harassment  | Disagree | 1         | 1        | 2        | 1        | 2         | 1       | 0         | 2           | 1           | 1           | 1           |
| Gives useful tools for dealing with sexual                                | Agree    | 91        | 92       | 90       | 94       | 88        | 92      | 89        | 91          | 91          | 92          | 92          |
| harassment  | Disagree | 1         | 1        | 1        | 1        | 2         | 1       | 1         | 1           | 1           | 1           | 2           |
| Makes me feel it is safe to complain about unwanted sex-related attention |          | 90        | 90       | 90       | 93       | 86        | 91      | 88        | 90          | 90          | 92          | 92          |
|   |          | 1         | 1        | 1        | 1        | 2         | 1       | 1         | 1           | 1           | 1           | 1           |

• Higher response of agree explains the process for reporting sexual harassment led by USNR men and O4 - O6 men



### Sexual Harassment Training Provides a Good Understanding of What Words and Actions Are Considered Sexual Harassment

Percent of Reserve Component Members Who Had Sexual Harassment Training in the Past 12 Months, by Gender



| Most recent HIGHER than Most recent LOWER than | 2004 | 2008 | 2012 |
|--|------|------|------|
| * Total Women                                  | 83   | 89   | 92   |
| * Total Men                                    | 84   | 90   | 93   |

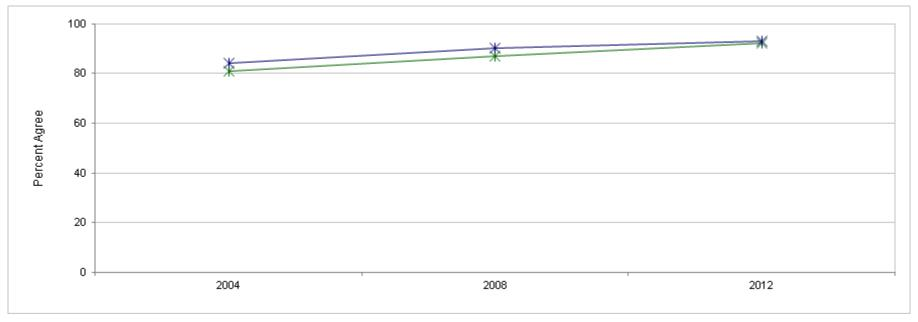
• For women, the 2012 percentage is significantly higher than 2004; for men the 2012 percentage is significantly higher than 2008 and 2004

WGRR 2012 Q106a



## Sexual Harassment Training Teaches That Sexual Harassment Reduces the Cohesion and Effectiveness of Component as a Whole

Percent of Reserve Component Members Who Had Sexual Harassment Training in the Past 12 Months, by Gender



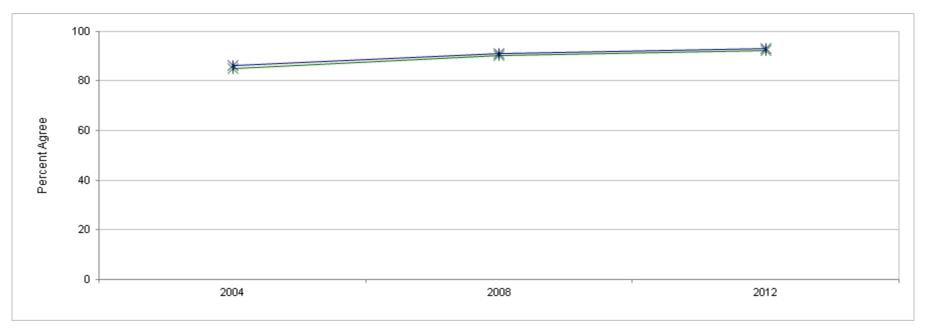
| Most recent HIGHER than Most recent LOVVER than | 2004 | 2008 | 2012 |
|---|------|------|------|
| * Total Women                                   | 81   | 87   | 92   |
| * Total Men                                     | 84   | 90   | 93   |

• For women and men, the 2012 percentages are significantly higher than 2008 and 2004



#### Sexual Harassment Training Identifies Behaviors That Are Offensive to Others and Should Not Be Tolerated

Percent of Reserve Component Members Who Had Sexual Harassment Training in the Past 12 Months, by Gender



| Most recent HIGHER than Most recent LOVVER than | 2004 | 2008 | 2012 |
|---|------|------|------|
| * Total Women                                   | 85   | 90   | 92   |
| * Total Men                                     | 86   | 91   | 93   |

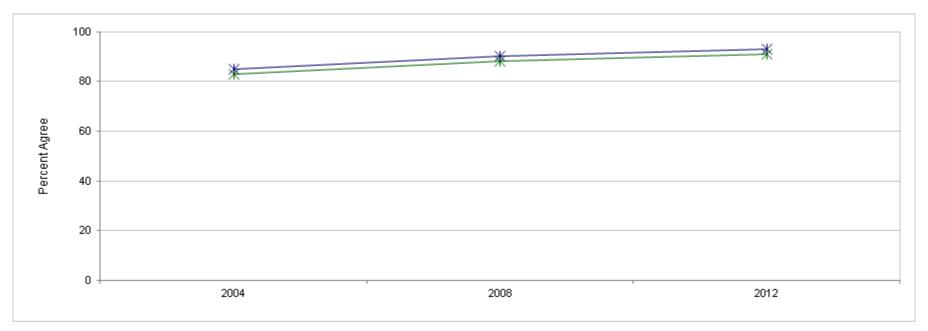
• For women, the 2012 percentage is significantly higher than 2004; for men the 2012 percentage is significantly higher than 2008 and 2004

WGRR 2012 Q106c



## Sexual Harassment Training Provides Information About Policies, Procedures, and Consequences of Sexual Harassment

Percent of Reserve Component Members Who Had Sexual Harassment Training in the Past 12 Months, by Gender



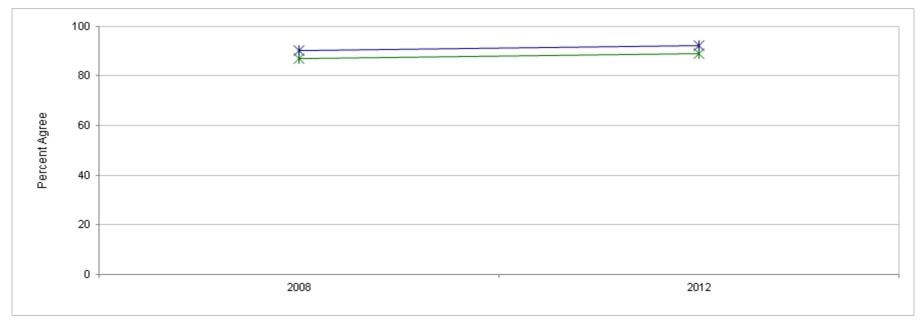
| Most recent HIGHER than Most recent LOWER than | 2004 | 2008 | 2012 |
|--|------|------|------|
| * Total Women                                  | 83   | 88   | 91   |
| * Total Men                                    | 85   | 90   | 93   |

• For women, the 2012 percentage is significantly higher than 2004; for men the 2012 percentage is significantly higher than 2008 and 2004



## Sexual Harassment Training Explains the Process for Reporting Sexual Harassment

Percent of Reserve Component Members Who Had Sexual Harassment Training in the Past 12 Months, by Gender



| Most recent HIGHER than Most recent LOWER than | 2008 | 2012 |
|--|------|------|
| * Total Women                                  | 87   | 89   |
| * Total Men                                    | 90   | 92   |

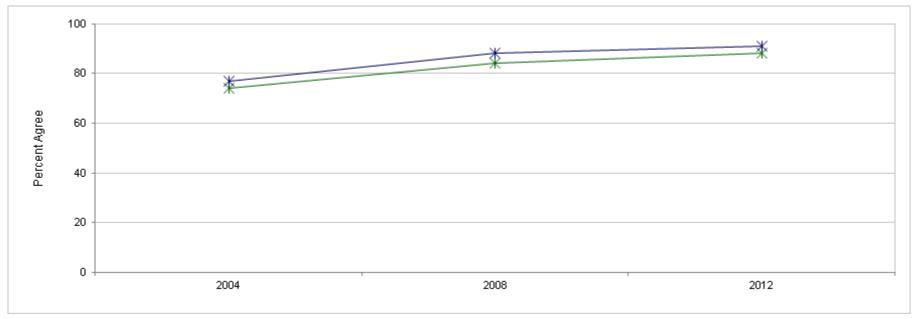
 There are no statistically significant differences for women or men between 2012 and 2008

WGRR 2012 Q106e



### Sexual Harassment Training Gives Useful Tools for Dealing With Sexual Harassment

Percent of Reserve Component Members Who Had Sexual Harassment Training in the Past 12 Months, by Gender



| Most recent HIGHER than Most recent LOVVER than | 2004 | 2008 | 2012 |
|---|------|------|------|
| * Total Women                                   | 74   | 84   | 88   |
| * Total Men                                     | 77   | 88   | 91   |

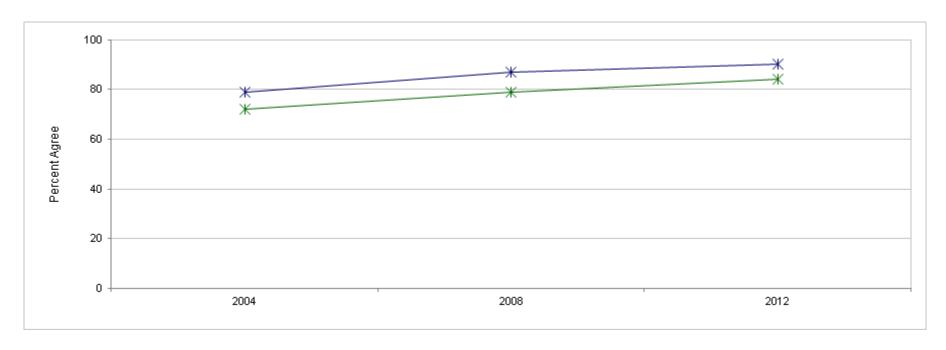
• For women and men, the 2012 percentages are significantly higher than 2008 and 2004





### Sexual Harassment Training Makes Me Feel it is Safe To Complain About Unwanted Sex–Related Attention

Percent of Reserve Component Members Who Had Sexual Harassment Training in the Past 12 Months, by Gender



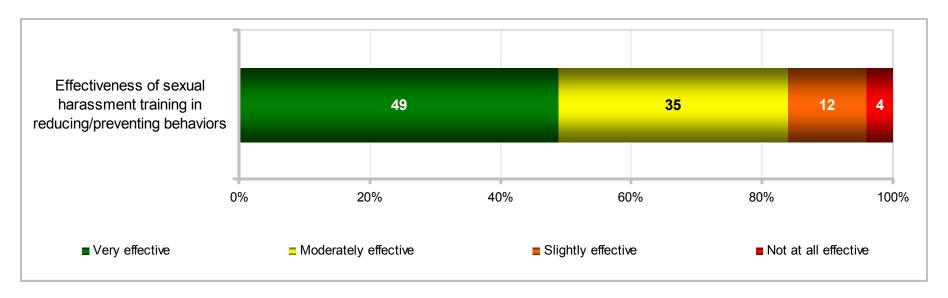
| Most recent HIGHER than Most recent LOWER than | 2004 | 2008 | 2012 |
|--|------|------|------|
| * Total Women                                  | 72   | 79   | 84   |
| * Total Men                                    | 79   | 87   | 90   |

For women and men, the 2012 percentages are significantly higher than 2008 and 2004



## Effectiveness of Sexual Harassment Training in Reducing/Preventing Behaviors

Percent of Reserve Component Women Who Had Sexual Harassment Training in the Past 12 Months

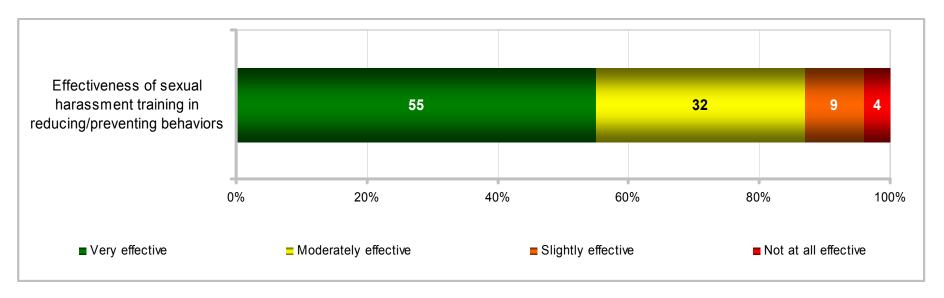


#### Of the 95% of women who had sexual harassment training in the past 12 months:

49% indicated their training was very effective in reducing/preventing behaviors; 35% indicated moderately effective; 12% indicated slightly effective; and 4% indicated not at all effective

## Effectiveness of Sexual Harassment Training in Reducing/Preventing Behaviors

Percent of Reserve Component Men Who Had Sexual Harassment Training in the Past 12 Months



#### Of the 96% of men who had sexual harassment training in the past 12 months:

55% indicated their training was very effective in reducing/preventing behaviors; 32% indicated moderately effective; 9% indicated slightly effective; and 4% indicated not at all effective



## Effectiveness of Sexual Harassment Training in Reducing/Preventing Behaviors

Percent of Reserve Component Members Who Had Sexual Harassment Training in the Past 12 Months

| DoD Reser<br>KE<br>Higher R<br>Lower R | esponse              | Total Women | ARNG Women | USAR Women | USNR Women | USMCR Women | ANG Women | USAFR Women | E1 – E4 Women | E5 – E9 Women | O1 – O3 Women | 04 – 06 Women |
|--|----------------------|-------------|------------|------------|------------|-------------|-----------|-------------|---------------|---------------|---------------|---------------|
| Effectiveness of                       | Very effective       | 49          | 47         | 49         | 55         | 45          | 48        | 50          | 53            | 48            | 39            | 41            |
| sexual harassment                      | Moderately effective | 35          | 36         | 34         | 35         | 44          | 35        | 36          | 33            | 36            | 40            | 39            |
| training in reducing/                  | Slightly effective   | 12          | 13         | 12         | 8          | 8           | 12        | 11          | 10            | 12            | 17            | 16            |
| preventing behaviors                   | Not at all effective | 4           | 4          | 5          | 2          | 4           | 4         | 4           | 4             | 4             | 4             | 4             |
| DoD Reserve Men KEY:                   |                      |             |            |            |            |             |           |             |               |               |               |               |
| Higher Response                        |                      | Total Men   | ARNG Men   | USAR Men   | USNR Men   | USMCR Men   | ANG Men   | USAFR Men   | E1 – E4 Men   | E5 – E9 Men   | O1 – O3 Men   | 04 – 06 Men   |
| Effectiveness of                       | Very effective       | 55          | 55         | 55         | 59         | 61          | 54        | 50          | 61            | 54            | 42            | 42            |
| sexual harassment                      | Moderately effective | 32          | 32         | 32         | 29         | 26          | 34        | 34          | 28            | 32            | 42            | 42            |
| training in reducing/                  | Slightly effective   | 9           | 9          | 9          | 9          | 9           | 10        | 13          | 8             | 10            | 12            | 12            |
| preventing behaviors                   | Not at all effective | 4           | 4          | 3          | 4          | 4           | 3         | 3           | 3             | 4             | 4             | 4             |

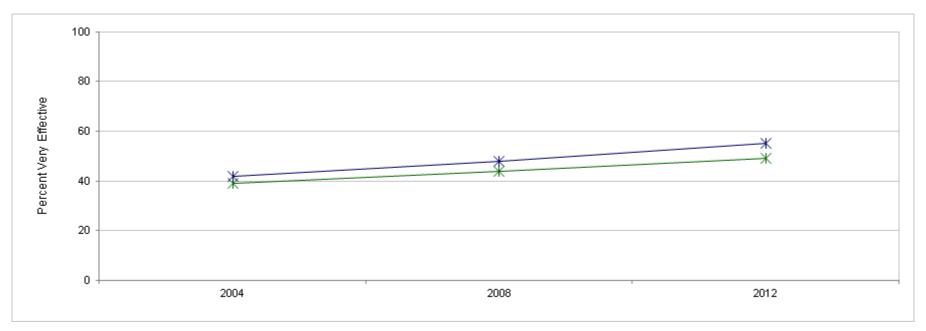
- Higher response of very effective led by E1 E4 men, USNR women, and E1 E4 women; lower response led by O1 O3 women, O4 O6 women, O1 O3 men, and O4 O6 men
- Higher response of moderately effective led by O1 O3 men and O4 O6 men; lower response led by E1 E4 men and E1 E4 women
- Higher response of slightly effective led by O1 O3 women and O4 O6 women; lower response led by USNR women, E1 E4 men, and E1 E4 women

HUMAN RELATIONS SURVEYS



## Sexual Harassment Training Very Effective in Reducing/Preventing Behaviors

Percent of Reserve Component Members Who Had Sexual Harassment Training in the Past 12 Months, by Gender



| Most recent HIGHER than Most recent LOWER than | 2004 | 2008 | 2012 |
|--|------|------|------|
| * Total Women                                  | 39   | 44   | 49   |
| * Total Men                                    | 42   | 48   | 55   |

• For women, the 2012 percentage is significantly higher than 2004; for men the 2012 percentage is significantly higher than 2008 and 2004

WGRR 2012 Q107

- 68% of women and 76% of men would feel free to report sexual assault without fear of reprisals to a large extent; 10% of women and men indicated not at all
  - Higher response of large extent led by O4 O6 men, O1 O3 men, USNR men, O4 O6 women, USNR women, and USAFR women
  - For women and men, the 2012 percentages are significantly higher than 2008
- 66% of women and 76% of men indicated their complaints about sexual harassment would be taken seriously to a large extent; 9% of women and men indicated not at all
  - Higher response of large extent led by O4 O6 men, USNR men, O1 O3 men, USNR women, and O4 – O6 women
  - There are no statistically significant differences for women or men between 2012 and 2008
- 65% of women and 75% of men would feel free to report sexual harassment without fear of reprisals to a large extent; 11% of women and men indicated not at all
  - Higher response of large extent led by O4 O6 men, USNR men, O1 O3 men, O4 O6 women, and USNR women
  - For women and men, the 2012 percentages are significantly higher than 2008

- 87% of women and 93% of men agree that their leadership would respond appropriately in the event a sexual assault was reported; 4% of women and 2% of men disagree
  - Higher response of agree led by O4 O6 men, USNR women, O4 O6 women, and USAFR women
- 86% of women and 92% of men agree that their unit commander would respond appropriately in the event a sexual assault was reported; 3% of women and 1% of men disagree
  - Higher response of agree led by O4 O6 men, O1 O3 men, USNR women, USAFR women, and ANG women
  - Higher response of disagree led by USAR women
- 84% of women and 90% of men agree that their leadership promotes a climate that is free of sexual assault; 4% of women and 2% of men disagree
  - Higher response of agree led by O4 O6 men, ANG men, USNR women, O4 O6 women, USAFR women, and O1 O3 women



- 71% of women and 70% of men indicated yes, there is a Sexual Assault Response Coordinator (SARC) on their installation/ship; 24% of women and 25% of men indicated don't know; and 6% of women and 5% of men indicated no
  - Higher response of yes led by ANG women, USAFR women, ANG men, USAFR men, O4 O6 men,
     O4 O6 women, USNR women, USNR men, E5 E9 women, E5 E9 men, and O1 O3 men
  - Lower response of yes USAR women, E1 E4 men, USAR men, E1 E4 women, ARNG men, and ARNG women
  - Higher response of don't know led by USAR women, E1 E4 men, USAR men, E1 E4 women, ARNG men, and ARNG women
  - Lower response of don't know ANG women, USAFR women, ANG men, O4 O6 men, USAFR men,
     USNR women, O4 O6 women, E5 E9 women, USNR men, E5 E9 men, and O1 O3 men
  - Higher response of no led by USAR women and ARNG men
  - Lower response of no USAFR men, USAFR women, O4 O6 men, ANG men, ANG women, and O4 – O6 women
  - For women and men, the 2012 percentages who indicated yes are significantly higher than 2008



- 69% of women and men indicated yes, there is a Sexual Assault Victims'
   Advocate on their installation/ship; 26% of women and 27% of men indicated
   don't know; 5% of women and 4% of men indicated no
  - Higher response of yes led by ANG women, O4 O6 men, USAFR women, USMCR women, ANG men, USAFR men, USNR women, O4 O6 women, USNR men, E5 E9 women, USMCR men, O1 O3 men, and E5 E9 men
  - Lower response of yes USAR women, E1 E4 men, E1 E4 women, USAR men, ARNG men, and ARNG women
  - Higher response of don't know led by USAR women, E1 E4 men, E1 E4 women, USAR men, ARNG men, and ARNG women
  - Lower response of don't know led by O4 O6 men, ANG men, ANG women, USMCR women, USAFR women, USNR women, USAFR men, O4 O6 women, E5 E9 women, USNR men, USMCR men, E5 E9 men, and O1 O3 men
  - Higher response of no led by USAR women and ARNG men
  - Lower response of no O4 O6 men, USAFR men, ANG men, USMCR women, ANG women, USAFR women, and USNR women
  - For women and men, the 2012 percentages who indicated yes are significantly higher than 2008

- 60% of women and 63% of men indicated yes, there is a specific office with the authority to investigate sexual harassment on their installation/ship; 31% of women and 30% of men indicated don't know; 9% of women and 7% of men indicated no
  - Higher response of yes led by USAFR women, ANG men, USAFR men, O4 O6 men, ANG women, O4
     O6 women, E5 E9 men, O1 O3 men, and E5 E9 women
  - Lower response of yes USAR women, E1 E4 women, E1 E4 men, USAR men, ARNG women, and ARNG men
  - Higher response of don't know led by E1 E4 men, E1 E4 women, USAR women, USAR men, ARNG women, and ARNG men
  - Lower response of don't know O4 O6 men, ANG men, USAFR men, ANG women, USAFR women,
     O4 O6 women, E5 E9 men, E5 E9 women, USNR men, and O1 O3 men
  - Higher response of no led by USAR women, ARNG men, and E5 E9 men
  - Lower response of no USAFR men, USAFR women, ANG men, USMCR men, USMCR women, O4 O6 men, ANG women, O4 O6 women, and E1 E4 men
  - For women and men, the 2012 percentages who indicated yes are significantly higher than 2008

- 61% of women and 73% of men indicated people would not be able to get away with sexual assault if it was reported; 11% of women and men they would indicated to a large extent
  - Higher response of not at all led by USNR women, O4 O6 women, and USAFR women
  - For women and men, the 2012 percentages who indicated not at all are significantly lower than 2008
- 51% of women and 65% of men indicated people would not be able to get away with sexual harassment if it was reported; 14% of women and 13% of men indicated they would to a large extent
  - Higher response of not at all led by USNR women
  - For women, the 2012 percentage who indicated not at all is significantly lower than 2008

- 70% of women and 73% of men indicated they were satisfied with information on how to file an unrestricted report; 5% of women and 3% of men indicated dissatisfied
  - Higher response of satisfied led by USNR men, USNR women, O4 O6 men, ANG men, E5 E9 men, USAFR women, and ANG women
  - Higher response of dissatisfied led by USAR women
- 70% of women and 74% of men indicated they were satisfied with information on how to file a restricted report; 5% of women and 3% of men indicated dissatisfied
  - Higher response of satisfied led by USNR men, USNR women, O4 O6 men, E5 E9 men, USAFR women, and ANG women
  - Higher response of dissatisfied led by USAR women

- 69% of women and 72% of men are aware of the Safe Helpline
  - Higher response led by USNR men, USNR women, USMCR women, E1 E4 men, and E1 E4 women
  - Lower response led by O4 O6 women, O1 O3 women, O1 O3 men, O4 O6 men, USAFR women, and USAR women
- 60% of women and 68% of men are aware of the Sexual Assault Prevention Web site (www.myduty.mil)
  - Higher response led by USNR men, E1 E4 men, ARNG men, USNR women, and E1 E4 women
  - Lower response led by O1 O3 women, O4 O6 women, USAFR men, O4 O6 men, and O1 O3 men

- 59% of women and 66% of men are aware of their installation's Sexual Assault Awareness Month programs
  - Higher response led by USNR men, USNR women, ANG men, ANG women, and E5 E9 women
  - Lower response led by USAR women, O1 O3 women, O1 O3 men, USAR men, and ARNG men
- 37% of women and 48% of men are aware of the "My Strength is for Defending" campaign
  - Higher response led by E1 E4 men, USNR men, ARNG men, USNR women, E1 E4 women, and ARNG women
  - Lower response led by O1 O3 women, O4 O6 women, USAFR women, O4 O6 men, USAFR men, O1 O3 men, and ANG men



### PERSONNEL POLICY, PRACTICES, AND TRAINING

#### **Summary of Findings**

- 94% of women and men indicated it is true that when they are in a social setting, it is their duty to stop a fellow Service member from harm; 1% of women and men indicated false; and 5% of women and men indicated don't know
  - Higher response of true led by O1 O3 women, O4 O6 women, O4 O6 men, O1 O3 men, and E5 – E9 women
  - Lower response of true led by E1 E4 women and E1 E4 men
  - Higher response of don't know led by E1 E4 women and E1 E4 men
  - Lower response of don't know led by O4 O6 women, O1 O3 women, O4 O6 men, O1 O3 men,
     ANG men, and E5 E9 women



## PERSONNEL POLICY, PRACTICES, AND TRAINING

#### **Summary of Findings**

- 88% of women and 89% of men indicated it is true that if they were to experience unwanted sexual touching, but not rape, they could report to a SARC/VA; 1% of women and men indicated false; and 11% of women and 9% of men indicated don't know
  - Higher response of true led by O4 O6 women, USNR men, O4 O6 men, O1 O3 men, USAFR women, E5 E9 men, and E5 E9 women
  - Lower response of true led by O4 O6 women, USAFR women, ANG women, E1 E4 men, and
     E5 E9 women
  - Higher response of don't know led by E1 E4 women, USAR women, and E1 E4 men
  - Lower response of don't know led by O1 O3 men, O4 O6 men, USNR men, O4 O6 women, USAFR women, E5 E9 men, ANG women, and E5 E9 women

### **Summary of Findings**

- 78% of women and 79% of men indicated that it is true their communications with a SARC or VA are protected by the Victim Advocate Privilege; 1% of women and men indicated false; and 20% of women and men indicated don't know
  - Higher response of true led by USNR women, O4 O6 women, and O4 O6 men
  - Lower response of true led by E1 E4 men
  - Higher response of don't know led by E1 E4 women and E1 E4 men
  - Lower response of don't know led by O4 O6 men, O4 O6 women, and USNR women
- 75% of women and 84% of men indicated that it is true if they are sexually assaulted, they can trust the military system to treat them with dignity; 8% of women and 4% of men indicated false; and 17% of women and 12% of men indicated don't know
  - Higher response of true led by O4 O6 men, USNR women, and E1 E4 women
  - Lower response of true led by USAR women
  - Higher response of false led by O4 O6 women and USAR women
  - Lower response of false led by USNR women and E1 E4 women
  - Lower response of don't know led by O4 O6 men

- 74% of women and 83% of men indicated that it is true if they are sexually assaulted, they can trust the military system to ensure their safety; 9% of women and 5% of men indicated false; and 17% of women and 12% of men indicated don't know
  - Higher response of true led by USNR women and E1 E4 women
  - Lower response of true led by O4 O6 women and USAR women
  - Higher response of false led by O4 O6 women, E5 E9 women, and E5 E9 men
  - Lower response of false led by E1 E4 men and E1 E4 women
  - Lower response of don't know led by USNR men
- 70% of women and 79% of men indicated that it is true if they are sexually assaulted, they can trust the military system to protect their privacy; 13% of women and 7% of men indicated false; and 17% of women and 14% of men indicated don't know
  - Higher response of true led by E1 E4 women
  - Lower response of true led by O4 O6 women and O1 O3 women
  - Higher response of false led by O4 O6 women
  - Lower response of false led by E1 E4 men, USNR women, and E1 E4 women
  - Higher response of don't know led by USAFR men
  - Lower response of don't know led by USNR men

- 63% of women and 64% of men indicated that it is true that if they tell a SARC/VA that that they were assaulted, they're not required to give their name to commander; 12% of women and men indicated false; and 25% of women and 24% of men indicated don't know
  - Higher response of true led by O4 O6 women, USNR men, ANG women, O4 O6 men, O1 O3 men, USAFR women, O1 – O3 women, E5 – E9 men, and E5 – E9 women
  - Lower response of true led by E1 E4 women, USAR women, USAR men, and E1 E4 men
  - Higher response of false led by USAR men and USAR women
  - Lower response of false led by USAFR women
  - Higher response of don't know led by E1 E4 women, E1 E4 men, and USAR women
  - Lower response of don't know led by O4 O6 women, USNR men, USNR women, O4 O6 men, ANG men, ANG women, E5 – E9 men, and E5 – E9 women

- 50% of women and 56% of men indicated that it is true if they are sexually assaulted, they can request a transfer and receive a response in 72 hours; 7% of women and 5% of men indicated false; and 43% of women and 38% of men indicated don't know
  - Higher response of true led by E1 E4 men, USNR women, and E1 E4 women
  - Lower response of true led by O4 –O6 women, ANG women, USAFR women, USAFR men ANG men, and O4 – O6 men
  - Higher response of false led by O4 O6 women
  - Lower response of false led by E1 E4 men and E1 E4 women
  - Higher response of don't know led by ANG women, USAFR women, ANG men, and USAFR men
  - Lower response of don't know led by USNR men and USNR women

- 70% of women and 79% of men indicated yes, their immediate military supervisor makes honest and reasonable efforts to stop sexual harassment;
   21% of women and 16% of men indicated don't know; 9% of women and 5% of men indicated no
  - Higher response of yes led by O4 O6 men, ANG men, USNR women, O4 O6 women, and ANG women
  - Lower response of yes led by USAR women and E1 E4 men
  - Higher response of don't know led by USAR women and E1 E4 men
  - Lower response of don't know led by O4 O6 men and O1 O3 men
  - Higher response of no led by ARNG women
  - Lower response of no led by O4 O6 men, USAFR men, USNR women, and USAFR women
  - For women, the 2012 percentage who indicated yes is significantly higher than 2004; for men, the 2012 percentage who indicated yes is significantly higher than 2008 and 2004

- 69% of women and 79% of men indicated yes, their senior leadership of your Reserve component makes honest and reasonable efforts to stop sexual harassment; 23% of women and 16% of men indicated don't know; and 8% of women and 5% of men indicated no
  - Higher response of yes led by O4 O6 men, ANG men, and USNR women
  - Lower response of yes led by USAR women and E1 E4 men
  - Higher response of don't know led by USAR women and E1 E4 men
  - Lower response of don't know led by O4 O6 men and O1 O3 men
  - Higher response of no led by ARNG women
  - Lower response of no led by O4 O6 men, USAFR men, ANG men, USNR women, and USAFR women
  - For women and men, the 2012 percentages who indicated yes are significantly higher than 2008 and 2004

- 67% of women and 77% of men indicated yes, their senior leadership of their installation/ship makes honest and reasonable efforts to stop sexual harassment; 25% of women and 18% of men indicated don't know; and 8% of women and 5% of men indicated no
  - Higher response of yes led by O4 O6 men, ANG men, USNR women, ANG women, and O4 O6 women
  - Lower response of yes led by USAR women, USAR men, and E1 E4 men
  - Higher response of don't know led by USAR women, E1 E4 men, and USAR men
  - Lower response of don't know led by O4 O6 men, E5 E9 men, ANG men, and ANG women
  - Lower response of no led by O4 O6 men, USAFR men, and USNR women
  - For women and men, the 2012 percentages who indicated yes are significantly higher than 2008 and 2004

- 93% of women and 94% of men indicated they had sexual assault training in the past 12 months
  - Higher response led by USNR men, USNR women, ANG men, ANG women, and E5 E9 men
  - Lower response led by USAR women and E1 E4 men
  - For women and men, the 2012 percentages are significantly higher than 2008

- Of the 93% of women and 94% of men who had sexual assault training in the past 12 months:
  - 93% of women and men agree their training teaches how to avoid situations that might increase the risk of sexual assault; 1% of women and men disagree
    - Higher response of agree led by O4 O6 women and ANG women
    - There are no statistically significant differences for women or men between 2012 and 2008
  - 93% of women and 94% of men agree their training teaches that the consumption of alcohol may increase the likelihood of sexual assault; 1% of women and men disagree
    - Higher response of agree led by O4 O6 women, O1 O3 men, and O4 O6 men
  - 93% of women and 94% of men agree their training provides a good understanding of what actions are considered sexual assault; 1% of women and men disagree
    - Higher response of agree led by O4 O6 men and ANG women
    - There are no statistically significant differences for women or men between 2012 and 2008
  - 91% of women and 93% of men agree their training explains the reporting options available if a sexual assault occurs; 1% of women and men disagree
    - Higher response of agree led by O4 O6 men, USNR women, ANG women, and O4 O6 women
    - There are no statistically significant differences for women or men between 2012 and 2008
  - 91% of women and 93% of men agree their training explains how sexual assault is a mission readiness problem; 1% women and men disagree
    - Higher response of agree led by O4 O6 men, O4 O6 women, and ANG women
    - For women, the 2012 percentage is significantly higher than 2008

### Of the 93% of women and 94% of men who had sexual assault training in the past 12 months:

- 90% of women and 92% of men agree their training explains the resources available to victims; 2% of women and 1% of men disagree
  - Higher response of agree led by USNR women and ANG women
- 90% of women and 93% of men agree their training explains the role of the chain of command in handling sexual assaults; 2% of women and 1% of men disagree
  - Higher response of agree led by O4 O6 men and USNR women
  - There are no statistically significant differences for women or men between 2012 and 2008
- 90% of women and 92% of men agree their training teaches how to intervene when they witness a situation involving a fellow Service member; 2% of women and 1% of men disagree
  - Higher response of agree led by ANG women, ANG men, and USNR women
- 89% of women and 90% of men agree their training teaches how to obtain medical care following a sexual assault; 2% of women and 1% of men disagree
  - Higher response of agree led by USNR men
  - For men, the 2012 percentage is significantly higher than 2008
- 89% of women and 91% of men agree their training identifies the points of contact for reporting sexual assault; 2% of women and 1% of men disagree
  - Higher response of agree led by ANG women, ANG men, USNR women, and USAFR women
  - Higher response of disagree led by USAR women
  - There are no statistically significant differences for women or men between 2012 and 2008

- Of the 93% of women and 94% of men who had sexual assault training in the past 12 months:
  - 60% of women and 64% of men indicated their training was very effective in explaining the difference between restricted and unrestricted reporting of sexual assault; 30% of women and 27% of men indicated moderately effective; 8% of women and 7% of men indicated slightly effective; and 3% of women and 2% of men indicated not at all effective
    - Higher response of very effective led by USNR men, USNR women, E1 E4 men, and E1 E4 women
    - Lower response of very effective led by O4 O6 women, O4 O6 men, and E5 E9 men
    - Higher response of moderately effective led by O4 O6 women, O4 O6 men, and ANG men
    - Lower response of moderately effective led by E1 E4 men and USNR women
    - Higher response of slightly effective led by O4 O6 men
    - Lower response of slightly effective led by ANG men, USNR men, and USNR women
    - For women and men, the 2012 percentages who indicated very effective are significantly higher than 2008

- Of the 93% of women and 94% of men who had sexual assault training in the past 12 months:
  - 53% of women and 60% of men indicated their training was very effective in actually reducing/preventing sexual assault or behaviors related to sexual assault; 35% of women and 30% of men indicated moderately effective; 9% of women and 8% of men indicated slightly effective; and 2% of women and 3% of men indicated not at all effective
    - Higher response of very effective led by E1 E4 men, USNR men, and E1 E4 women
    - Lower response of very effective led by O1 O3 women, O4 O6 women, O4 O6 men, and O1 O3 men
    - Higher response of moderately effective led by O1 O3 men and O4 O6 men
    - Lower response of moderately effective led by E1 E4 men
    - Higher response of slightly effective led by O1 O3 women and O4 O6 men
    - Lower response of slightly effective led by E1 E4 men, ANG men, and E1 E4 women
    - For women and men, the 2012 percentages who indicated very effective are significantly higher than 2008

- 95% of women and 96% of men indicated they had sexual harassment training in the past 12 months
  - Higher response led by USNR men, USNR women, and ANG men
  - Lower response led by USAR women
  - For women and men, the 2012 percentages are significantly higher than 2008 and 2004

- Of the 95% of women and 96% of men who had sexual harassment training in the past 12 months:
  - 92% of women and 93% of men agree their training provides a good understanding of what words and actions are considered sexual harassment; 1% of women and men disagree
    - Higher response of agree led by ANG women
    - For women, the 2012 percentage is significantly higher than 2004; for men the 2012 percentage is significantly higher than 2008 and 2004
  - 92% of women and 93% of men agree their training teaches that sexual harassment reduces the cohesion and effectiveness of their component as a whole; 1% of women and men disagree
    - Higher response of agree led by O4 O6 men, ANG women, and O4 O6 women
    - For women and men, the 2012 percentages are significantly higher than 2008 and 2004
  - 92% of women and 93% of men agree their training identifies behaviors that are offensive to others and should not be tolerated; 1% of women and men disagree
    - Higher response of agree led by O1 O3 men, O4 O6 women, and ANG women
    - For women, the 2012 percentage is significantly higher than 2004; for men the 2012 percentage is significantly higher than 2008 and 2004
  - 91% of women and 93% of men agree their training provides information about policies, procedures, and consequences of sexual harassment; 1% of women and men disagree
    - Higher response of agree led by O4 O6 men and O4 O6 women
    - For women, the 2012 percentage is significantly higher than 2004; for men the 2012 percentage is significantly higher than 2008 and 2004

- Of the 95% of women and 96% of men who had sexual harassment training in the past 12 months (continued):
  - 89% of women and 92% of men agree their training explains the process for reporting sexual harassment; 2% of women and 1% of men disagree
    - Higher response of agree led by USNR men, O4 O6 men, ANG women, O4 O6 women, and USNR women
    - There are no statistically significant differences for women or men between 2012 and 2008
  - 88% of women and 91% of men agree their training gives useful tools for dealing with sexual harassment; 2% of women and 1% of men disagree
    - Higher response of agree led by ANG women
    - For women and men, the 2012 percentages are significantly higher than 2008 and 2004
  - 84% of women and 90% of men agree their training makes them feel it is safe to complain about unwanted sex-related attention; 4% of women and 1% of men disagree
    - Higher response of agree led by USNR women, USAFR women, and ANG women
    - For women and men, the 2012 percentages are significantly higher than 2008 and 2004



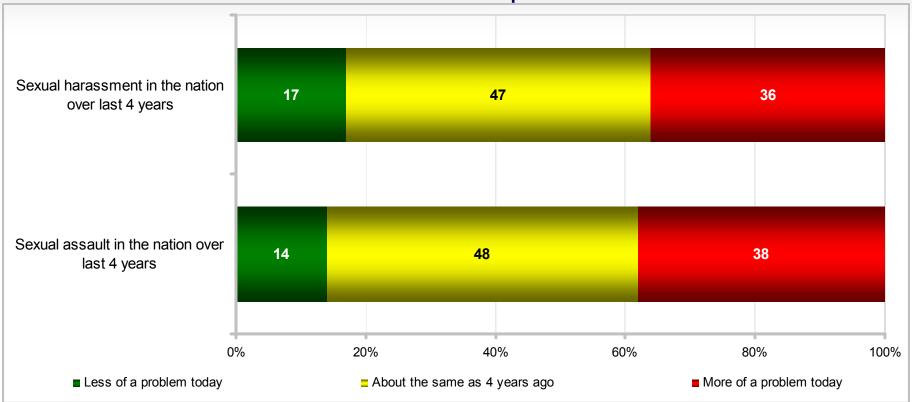
### **Summary of Findings**

- Of the 95% of women and 96% of men who had sexual harassment training in the past 12 months:
  - 49% of women and 55% of men indicated their training was very effective in reducing/preventing behaviors; 35% of women and 32% of men indicated moderately effective; 12% of women and 9% of men indicated slightly effective; and 4% of women and men indicated not at all effective
    - Higher response of very effective led by E1 E4 men, USNR women, and E1 E4 women
    - Lower response of very effective led by O4 O6 women, O1 O3 women, O4 O6 men, and O1 O3 men
    - Higher response of moderately effective led by O1 O3 men and O4 O6 men
    - Lower response of moderately effective led by E1 E4 men and E1 E4 women
    - Higher response of slightly effective led by O1 O3 women and O4 O6 women
    - Lower response of slightly effective led by E1 E4 men, USNR women, and E1 E4 women
    - For women, the 2012 percentage is significantly higher than 2004; for men the 2012 percentage is significantly higher than 2008 and 2004

### **Contents**

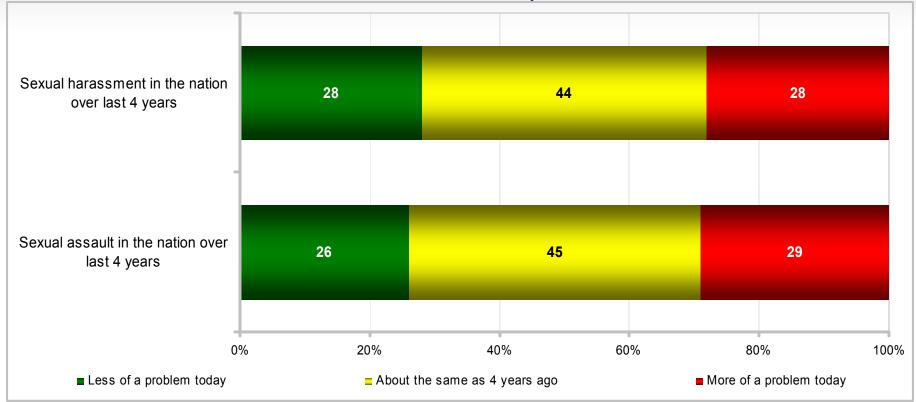
|   |  | Slide |
|---|--|-------|
| • | Introduction   | 3     |
| • | Unwanted Sexual Contact  | 9     |
| • | Unwanted Gender-Related Behaviors  | 106   |
| • | Gender-Related Behaviors and Sex Discrimination                                | 239   |
| • | Personnel Policies, Practices, and Training                                    | 253   |
| ✓ | Assessment of Progress   | 369   |
|   | Sexual Harassment and Sexual Assault in the Nation Over the  Last Four Years   | 369   |
|   | Sexual Harassment and Sexual Assault in the Military Over the  Last Four Years | 375   |
|   | - Summary of Findings  | 381   |





- 17% indicated sexual harassment in the nation is less of a problem today; 36% indicated more of a problem today
- 14% indicated sexual assault in the nation is less of a problem today; 38% indicated more of a problem today





- 28% indicated sexual harassment in the nation is less of a problem today; 28% indicated more of a problem today
- 26% indicated sexual assault in the nation is less of a problem today; 29% indicated more of a problem today

#### Sexual Harassment/Sexual Assault in the Nation Over the Last Four Years **Percent of All Reserve Component Women**

| DoD Reserve \  | <u>Women</u>            |             |            |            |            |             |           |             |               |               |               |               |
|--|-------------------------|-------------|------------|------------|------------|-------------|-----------|-------------|---------------|---------------|---------------|---------------|
| KEY: Higher Response of Le Today Higher Response of Mo Today |                         | Total Women | ARNG Women | USAR Women | USNR Women | USMCR Women | ANG Women | USAFR Women | E1 – E4 Women | E5 – E9 Women | O1 – O3 Women | 04 – 06 Women |
| Sexual harassment in the                                     | Less of a problem today | 17          | 17         | 17         | 19         | 14          | 19        | 17          | 15            | 18            | 19            | 25            |
| nation over last 4 years More of a problem today             |                         | 36          | 37         | 40         | 34         | 30          | 29        | 33          | 41            | 36            | 25            | 23            |
| Less of a Sexual assault in the problem today                |                         | 14          | 14         | 13         | 15         | 15          | 15        | 11          | 13            | 14            | 15            | 15            |
| nation over last 4 years                                     | More of a problem today | 38          | 38         | 42         | 37         | 29          | 32        | 36          | 41            | 38            | 29            | 29            |

- Higher response of sexual harassment in the nation less of a problem today led by O4 O6 women
- Higher response of sexual harassment in the nation more of a problem today led by E1 E4 women and USAR women
- Higher response of sexual assault in the nation more of a problem today led by USAR women and E1 - E4 women

#### Sexual Harassment/Sexual Assault in the Nation Over the Last Four Years **Percent of All Reserve Component Men**

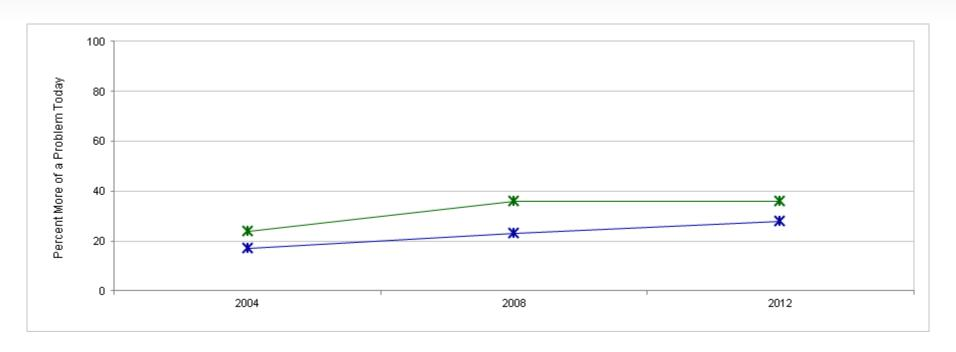
| DoD Reserve                                      | <u>Men</u>              |           |          |          |          |           |         |           |             |             |             |             |
|--|-------------------------|-----------|----------|----------|----------|-----------|---------|-----------|-------------|-------------|-------------|-------------|
| KEY: Higher Response of Less of a Problem        |                         |           |          |          |          |           |         |           |             |             |             |             |
| Today Higher Response of Mo Today                |                         | Total Men | ARNG Men | USAR Men | USNR Men | USMCR Men | ANG Men | USAFR Men | E1 – E4 Men | E5 – E9 Men | 01 – 03 Men | 04 – 06 Men |
| Sexual harassment in the                         | Less of a problem today | 28        | 28       | 27       | 35       | 27        | 30      | 29        | 27          | 29          | 30          | 34          |
| nation over last 4 years More of a problem today |                         | 28        | 29       | 30       | 24       | 25        | 25      | 24        | 30          | 29          | 23          | 17          |
| Sexual assault in the                            | Less of a problem today | 26        | 26       | 25       | 29       | 28        | 25      | 24        | 27          | 25          | 26          | 27          |
| nation over last 4 years                         | More of a problem today | 29        | 29       | 31       | 27       | 26        | 26      | 25        | 29          | 31          | 24          | 19          |

- Higher response of sexual harassment in the nation less of a problem today led by USNR men and **O4 – O6 men**
- Higher response of sexual assault in the nation more of a problem today led by E5 E9 men



#### **Sexual Harassment in the Nation Over Last Four Years**

Percent of All Reserve Component Members, by Gender



| Most recent HIGHER than Most recent LOWER than | 2004 | 2008 | 2012 |
|--|------|------|------|
| * Total Women                                  | 24   | 36   | 36   |
| * Total Men                                    | 17   | 23   | 28   |

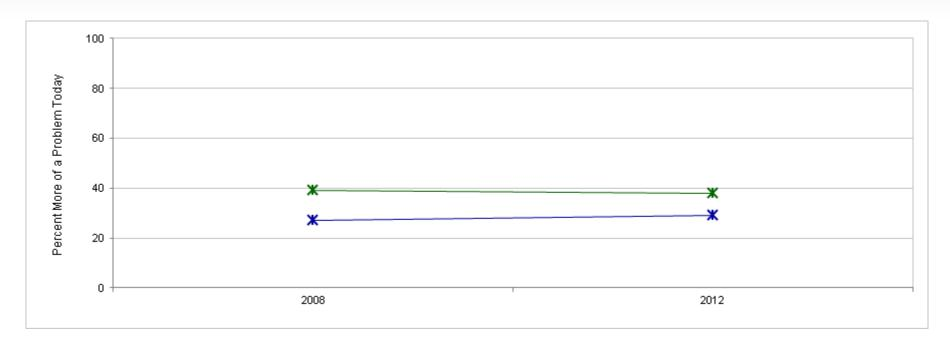
• For women, the 2012 percentage is significantly higher than 2004; for men the 2012 percentage is significantly higher than 2008 and 2004

WGRR 2012 Q117



#### **Sexual Assault in the Nation Over Last Four Years**

Percent of All Reserve Component Members, by Gender

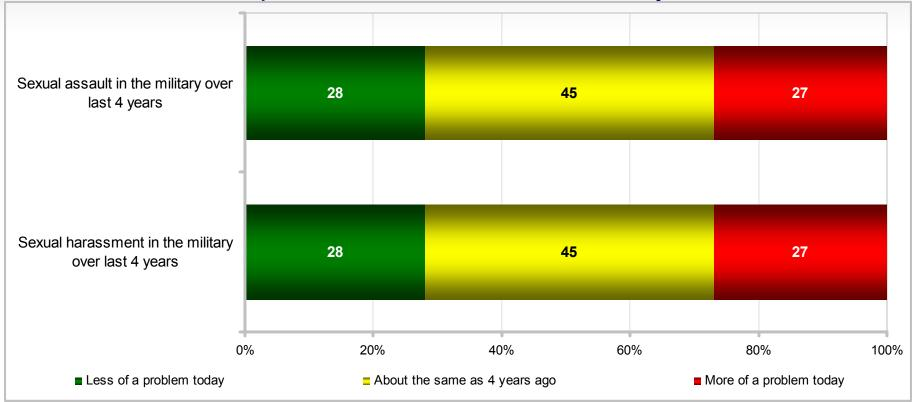


| Most recent HIGHER than Most recent LOVVER than | 2008 | 2012 |
|---|------|------|
| * Total Women                                   | 39   | 38   |
| * Total Men                                     | 27   | 29   |

 There are no statistically significant differences for women or men between 2012 and 2008

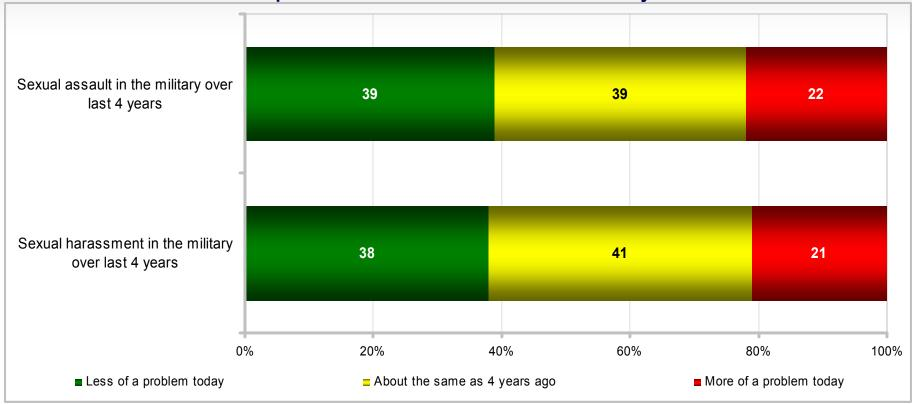
WGRR 2012 Q118

Percent of Reserve Component Women Who Have Been in the Military for Four Years or More



- 28% indicated sexual assault in the military is less of a problem today; 27% indicated more of a problem today
- 28% indicated sexual harassment in the military is less of a problem today; 27% indicated more of a problem today

Percent of Reserve Component Men Who Have Been in the Military for Four Years or More



- 39% indicated sexual assault in the military is less of a problem today; 22% indicated more of a problem today
- 38% indicated sexual harassment in the military is less of a problem today; 21% indicated more of a problem today

Percent of Reserve Component Women Who Have Been in the Military for Four Years or More

| DoD Reserve \  | <u>Nomen</u>            |             |            |            |            |             |           |             |               |               |               |               |
|--|-------------------------|-------------|------------|------------|------------|-------------|-----------|-------------|---------------|---------------|---------------|---------------|
| KEY: Higher Response of Le today Higher Response of Mo Today |                         | Total Women | ARNG Women | USAR Women | USNR Women | USMCR Women | ANG Women | USAFR Women | E1 – E4 Women | E5 – E9 Women | 01 – 03 Women | 04 – 06 Women |
| Sexual assault in the  | Less of a problem today | 28          | 28         | 24         | 28         | 27          | 30        | 30          | 25            | 28            | 26            | 29            |
| military over last 4 years More of a problem today           |                         | 27          | 28         | 32         | 28         | 18          | 20        | 21          | 30            | 27            | 24            | 23            |
| Less of a Sexual harassment in the problem today             |                         | 28          | 27         | 25         | 31         | 25          | 31        | 31          | 24            | 28            | 29            | 36            |
| military over last 4 years                                   | More of a problem today | 27          | 30         | 32         | 25         | 22          | 18        | 20          | 33            | 27            | 22            | 16            |

- Higher response of sexual assault in the military more of a problem today led by USAR women
- Higher response of sexual harassment in the military less of a problem today led by O4 O6 women
- Higher response of sexual harassment in the military more of a problem today led by E1 E4 women, USAR women, and ARNG women

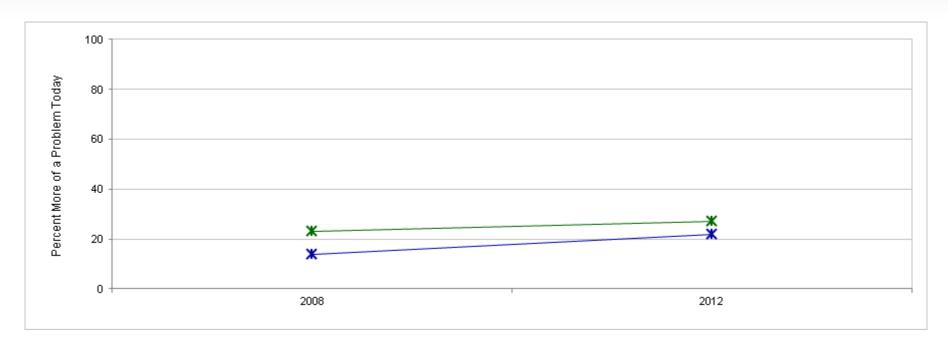
Percent of Reserve Component Men Who Have Been in the Military for Four Years or More

| DoD Reserve  | <u>Men</u>              |           |          |          |          |           |         |           |             |             |             |             |
|--|-------------------------|-----------|----------|----------|----------|-----------|---------|-----------|-------------|-------------|-------------|-------------|
| KEY:   |                         |           |          |          |          |           |         |           |             |             |             |             |
| Higher Response of Le<br>today<br>Higher Response of Mo<br>Today |                         | Total Men | ARNG Men | USAR Men | USNR Men | USMCR Men | ANG Men | USAFR Men | E1 – E4 Men | E5 – E9 Men | 01 – 03 Men | 04 – 06 Men |
| Sexual assault in the  | Less of a problem today | 39        | 38       | 37       | 42       | 39        | 44      | 39        | 38          | 39          | 38          | 42          |
| military over last 4 years                                       | More of a problem today | 22        | 23       | 25       | 21       | 18        | 17      | 15        | 20          | 23          | 20          | 15          |
| I  | Less of a problem today | 38        | 36       | 35       | 43       | 41        | 45      | 42        | 35          | 38          | 40          | 46          |
| military over last 4 years More of a problem today               |                         | 21        | 23       | 24       | 19       | 19        | 15      | 14        | 21          | 22          | 18          | 13          |

- Higher response of sexual assault in the military less of a problem today led by ANG men
- Higher response of sexual assault in the military more of a problem today led by USAR men and E5 –
   E9 men
- Higher response of sexual harassment in the military less of a problem today led by O4 O6 men and ANG men
- Higher response of sexual harassment in the military more of a problem today led by USAR men,
   ARNG men, and E5 E9 men

### **Sexual Assault in the Military Over Last Four Years**

Percent of Reserve Component Members Who Have Been in the Military for Four Years or More, by Gender



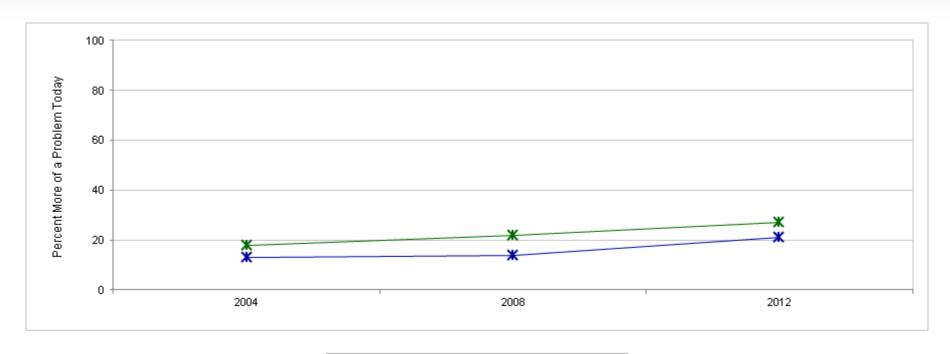
| Most recent HIGHER than Most recent LOVVER than | 2008 | 2012 |
|---|------|------|
| * Total Women                                   | 23   | 27   |
| * Total Men                                     | 14   | 22   |

• For men, the 2012 percentages are higher than 2008; there are no statistically significant differences for women

WGRR 2012 Q120

### **Sexual Harassment in the Military Over Last Four Years**

Percent of Reserve Component Members Who Have Been in the Military for Four Years or More, by Gender



| Most recent HIGHER than Most recent LOVVER than | 2004 | 2008 | 2012 |
|---|------|------|------|
| * Total Women                                   | 18   | 22   | 27   |
| * Total Men                                     | 13   | 14   | 21   |

• For women and men, the 2012 percentage is significantly higher than 2004 and 2008

### **ASSESSMENT OF PROGRESS**

#### **Summary of Findings**

- 17% of women and 28% of men indicated sexual harassment in the nation is less of a problem today; 36% of women and 28% of men indicated more of a problem today
  - Higher response of less of a problem today led by USNR men, O4 O6 men, and O4 O6 women
  - Higher response of more of a problem today led by E1 E4 women and USAR women
    - For women, the 2012 percentage is significantly higher than 2004; for men the 2012 percentage is significantly higher than 2008 and 2004
- 14% of women and 26% of men indicated sexual assault in the nation is less of a problem today; 38% of women and 29% of men indicated more of a problem today
  - Higher response of more of a problem today led by USAR women, E1 E4 women, and E5 E9 men
    - There are no statistically significant differences for women or men between 2012 and 2008

### **ASSESSMENT OF PROGRESS**

#### **Summary of Findings**

- 28% of women and 39% of men indicated sexual assault in the military is less of a problem today; 27% of women and 22% of men indicated more of a problem today
  - Higher response of less of a problem today led by ANG men
  - Higher response of more of a problem today led by USAR women, USAR men, and E5 E9 men
    - For men, the 2012 percentage is significantly higher than 2008
- 28% of women and 38% of men indicated sexual harassment in the military is less of a problem today; 27% of women and 21% of men indicated more of a problem today
  - Higher response of less of a problem today led by O4 O6 men, ANG men, and O4 O6 women
  - Higher response of more of a problem today led by E1 E4 women, USAR women, ARNG women,
     USAR men, ARNG men, and E5 E9 men
    - For women and men, the 2012 percentages are significantly higher than 2004 and 2008

#### REPORT DOCUMENTATION PAGE

Form Approved OMB No. 0704-0188

The public reporting burden for this collection of information is estimated to average 1 hour per response, including the time for reviewing instructions, searching existing data sources, gathering and maintaining the data needed, and completing and reviewing the collection of information. Send comments regarding this burden estimate or any other aspect of this collection of information, including suggestions for reducing the burden, to Department of Defense, Washington Headquarters Services, Directorate for Information Operations and Reports (0704-0188), 1215 Jefferson Davis Highway, Suite 1204, Arlington, VA 22202-4302. Respondents should be aware that notwithstanding any other provision of law, no person shall be subject to any penalty for failing to comply with a collection of information if it does not display a currently valid OMB control number.

| penalty for failing to comply with a collection of in<br>PLEASE DO NOT RETURN YOUR FOI | formation if it does not display a currently val | lid OMB control numb | oer.     |   |
|--|--|----------------------|----------|---|
| 1. REPORT DATE (DD-MM-YYYY)  | 2. REPORT TYPE                                   |                      |          | 3. DATES COVERED (From - To)                |
| 4. TITLE AND SUBTITLE  | <u> </u>   |                      | 5a. CON  | ITRACT NUMBER                               |
|  |  |                      | 5b. GR/  | NT NUMBER                                   |
|  |  |                      |          |   |
|  |  |                      | 5c. PRO  | GRAM ELEMENT NUMBER                         |
| 6. AUTHOR(S)   |  |                      | 5d. PRO  | JECT NUMBER                                 |
|  |  |                      | 5e. TAS  | K NUMBER                                    |
|  |  |                      |          |   |
|  |  |                      | 5f. WOF  | RK UNIT NUMBER                              |
| 7. PERFORMING ORGANIZATION NA  | AME(S) AND ADDRESS(ES)                           |                      |          | 8. PERFORMING ORGANIZATION<br>REPORT NUMBER |
| 9. SPONSORING/MONITORING AGEI  | NCY NAME(S) AND ADDRESS(ES)                      |                      |          | 10. SPONSOR/MONITOR'S ACRONYM(S)            |
|  |  |                      |          |   |
|  |  |                      |          | 11. SPONSOR/MONITOR'S REPORT<br>NUMBER(S)   |
| 12. DISTRIBUTION/AVAILABILITY ST   | ATEMENT  |                      |          |   |
|  |  |                      |          |   |
| 13. SUPPLEMENTARY NOTES  |  |                      |          |   |
|  |  |                      |          |   |
| 14. ABSTRACT   |  |                      |          |   |
|  |  |                      |          |   |
|  |  |                      |          |   |
|  |  |                      |          |   |
|  |  |                      |          |   |
| 15. SUBJECT TERMS  |  |                      |          |   |
|  |  |                      |          |   |
| 16. SECURITY CLASSIFICATION OF:  | 17. LIMITATION OF ABSTRACT                       | 18. NUMBER 1         | I9a. NAN | //E OF RESPONSIBLE PERSON                   |
| a. REPORT b. ABSTRACT c. TH  | IIS PAGE ABSTRACT                                | PAGES                | 19b. TEL | EPHONE NUMBER (Include area code)           |

#### **INSTRUCTIONS FOR COMPLETING SF 298**

- 1. REPORT DATE. Full publication date, including day, month, if available. Must cite at least the year and be Year 2000 compliant, e.g. 30-06-1998; xx-06-1998; xx-xx-1998.
- **2. REPORT TYPE.** State the type of report, such as final, technical, interim, memorandum, master's thesis, progress, quarterly, research, special, group study, etc.
- 3. DATES COVERED. Indicate the time during which the work was performed and the report was written, e.g., Jun 1997 Jun 1998; 1-10 Jun 1996; May Nov 1998; Nov 1998.
- **4. TITLE.** Enter title and subtitle with volume number and part number, if applicable. On classified documents, enter the title classification in parentheses.
- **5a. CONTRACT NUMBER.** Enter all contract numbers as they appear in the report, e.g. F33615-86-C-5169.
- **5b. GRANT NUMBER.** Enter all grant numbers as they appear in the report, e.g. AFOSR-82-1234.
- **5c. PROGRAM ELEMENT NUMBER.** Enter all program element numbers as they appear in the report, e.g. 61101A.
- **5d. PROJECT NUMBER.** Enter all project numbers as they appear in the report, e.g. 1F665702D1257; ILIR.
- **5e. TASK NUMBER.** Enter all task numbers as they appear in the report, e.g. 05; RF0330201; T4112.
- **5f. WORK UNIT NUMBER.** Enter all work unit numbers as they appear in the report, e.g. 001; AFAPL30480105.
- 6. AUTHOR(S). Enter name(s) of person(s) responsible for writing the report, performing the research, or credited with the content of the report. The form of entry is the last name, first name, middle initial, and additional qualifiers separated by commas, e.g. Smith, Richard, J, Jr.
- 7. PERFORMING ORGANIZATION NAME(S) AND ADDRESS(ES). Self-explanatory.

#### 8. PERFORMING ORGANIZATION REPORT NUMBER.

Enter all unique alphanumeric report numbers assigned by the performing organization, e.g. BRL-1234; AFWL-TR-85-4017-Vol-21-PT-2.

- 9. SPONSORING/MONITORING AGENCY NAME(S) AND ADDRESS(ES). Enter the name and address of the organization(s) financially responsible for and monitoring the work.
- **10. SPONSOR/MONITOR'S ACRONYM(S).** Enter, if available, e.g. BRL, ARDEC, NADC.
- **11. SPONSOR/MONITOR'S REPORT NUMBER(S)**. Enter report number as assigned by the sponsoring/monitoring agency, if available, e.g. BRL-TR-829; -215.
- 12. DISTRIBUTION/AVAILABILITY STATEMENT. Use agency-mandated availability statements to indicate the public availability or distribution limitations of the report. If additional limitations/ restrictions or special markings are indicated, follow agency authorization procedures, e.g. RD/FRD, PROPIN, ITAR, etc. Include copyright information.
- **13. SUPPLEMENTARY NOTES.** Enter information not included elsewhere such as: prepared in cooperation with; translation of; report supersedes; old edition number, etc.
- **14. ABSTRACT.** A brief (approximately 200 words) factual summary of the most significant information.
- **15. SUBJECT TERMS.** Key words or phrases identifying major concepts in the report.
- **16. SECURITY CLASSIFICATION.** Enter security classification in accordance with security classification regulations, e.g. U, C, S, etc. If this form contains classified information, stamp classification level on the top and bottom of this page.
- 17. LIMITATION OF ABSTRACT. This block must be completed to assign a distribution limitation to the abstract. Enter UU (Unclassified Unlimited) or SAR (Same as Report). An entry in this block is necessary if the abstract is to be limited.

